


EXECUTIVE BUDGET STATE OF SOUTH CAROLINA

FISCAL YEAR 2024-25

HENRY MCMASTER

GOVERNOR





HENRY MCMASTER GOVERNOR

January 5, 2024

To the People of South Carolina and Members of the General Assembly:

I submit to you my Executive Budget for Fiscal Year 2024-2025.

South Carolina's booming economy has once again created a record budget surplus, this year totaling over \$1.64 billion in unexpected revenue. So, it should come as no surprise that 2023 was once again a successful year for economic development and investment in our state.

Last year, we announced 81 projects that will create over 14,120 new jobs with \$9.21 billion in new capital investment. Some of the largest announcements in 2023 included:

- Scout Motors, Inc. (\$2 billion and 4,000 jobs in Richland County);
- Albemarle Corporation (\$1.3 billion and 300+ jobs in Chester County);
- AESC (\$810 million and 450 jobs in Florence County);
- ZF Group (\$500 million and 400 jobs in Laurens County);
- e-VAC Magnetics (\$500M and 300 jobs in Sumter County).

Since 2017, we have announced over \$36.4 billion in new investments and 86,378 new jobs.

Every day, employers are creating new jobs, entrepreneurs are opening new businesses, and companies are deciding to locate in South Carolina. According to the U.S. Census Bureau, South Carolina led the nation in population growth in the year 2023. Additionally, according to the U.S. Bureau of Economic Analysis, our state's personal income growth rate ranked second among all states at 4.9% through the third quarter of 2023.

South Carolina has become a national leader in the advanced manufacturing arena, leading the way in the new and innovative electric vehicle and battery manufacturing industry. Our state is home to four major electric vehicle manufacturers, major international EV battery manufacturers, the nation's largest EV battery recycling facility, and many other industries in the electric vehicle manufacturing supply chain.

Page Two January 5, 2024

No endeavor illustrates our state's leadership better than the SC Nexus for Advanced Resilient Energy (SC Nexus) consortium developed by the South Carolina Department of Commerce in collaboration with our research institutions of higher education, technical colleges, state agencies, the Savannah River National Laboratory, economic development non-profits, and private businesses.

SC Nexus is the culmination of groundwork laid in prior years through the collaborative public-private initiatives. Examples of this cooperative spirit include the state's Electric Vehicle Working Group, which designated a one-stop shop to recruit and assist with electric vehicle investment and manufacturing in the state, as well as the PowerSC Energy Resources and Economic Development Interagency Working Group. This working group, also created by executive order, leads the effort to coordinate the state's energy stakeholders efforts to develop strategic plans to ensure South Carolina has the energy capacity to meet the needs of future economic development and population growth.

Recently SC Nexus received the U.S. Department of Commerce's Economic Development Administration's (EDA) designation as one of 31 Regional Technology and Innovation Hubs (Tech Hubs), which allows SC Nexus to apply for EDA's Phase 2 federal funding. Individual Tech Hub grants may be valued between \$40-\$70 million annually with total funding of approximately \$500 million for the next five years.

This Executive Budget recommends \$15 million to support SC Nexus and serve as the "state" match as required to be eligible for EDA Phase 2 federal funding.

The demand for a trained EV workforce is outpacing the number of qualified applicants. Manufacturers like BMW, Mercedes-Benz Vans, Volvo Cars, and Scout Motors will require a highly specialized and trained workforce of almost twenty thousand South Carolinians. And they will require that workforce to be trained and on-the-job within the next few years.

To meet this important workforce demand, this Executive Budget recommends \$50 million in funds to create or expand ReadySC EV training institutes at our technical college campuses where automotive technology programs exist or are being developed to meet local manufacturing workforce needs.

State government is in superior fiscal shape. We have the largest rainy day reserve fund balance and the lowest amount of general obligation debt – than at any other time in recent memory.

Once again, I am recommending the General Assembly set aside sufficient additional funds into the state's rainy day fund - \$54.3 million - so that the fund maintains a balance equal to 10% of the FY2024-2025 General Appropriations Act. As I have stated before, saving this money instead of spending it is something that served our state well during the recent pandemic – and will ensure we will once again be prepared for any future economic uncertainties, should they arise.

Until a few years ago, South Carolina had the highest personal income tax rate in the southeast and the 12th highest in the nation. No more. Two years ago, I signed into law the largest income tax cut in state

Page Three January 5, 2024

history. Accordingly, my Executive Budget recognizes this year's \$99 million scheduled cut to the income tax rate, dropping it to 6.3%.

There is no infrastructure more in need of investment than our state's roads, bridges, highways, and interstates. Because our booming economy and rapid population growth have outpaced the state's ability to keep up with improvements to our transportation infrastructure, we must continue to make big, bold, and transformative investments.

To that end I am recommending the introduction, debate, and passage of stand-alone legislation that would reallocate no less than \$500 million in surplus funds from the Homestead Exemption Fund to the South Carolina Department of Transportation (SCDOT) to be used for emergency bridge replacement and repairs which will benefit all South Carolinians.

The 2023 SCDOT Annual Accountability Report highlights the need for additional resources to repair, rehabilitate, and rebuild many of the nearly 9,000 bridges on primary and secondary roads across our state. Many of these bridges are 60, 70, and even in excess of 80 years old and are crumbling before our eyes each day. Too many have been closed, while others are in such a state of disrepair that the required restrictions render them useless for commercial trucking, school buses, or fire trucks needed to serve our state's increasing population.

South Carolina's mountains, beaches, sea islands, lakes, and marshes are among the most beautiful in the nation. This land, as noted by the explorers for kings and queens, is lush, fertile, and brimming with abundance. Ours is an incomparable cultural and environmental heritage that distinguishes our state and people from others.

Economic growth and the preservation of our shared natural heritage and environment are not opposing objectives which must be balanced as in a competition, one against the other. Instead, they are complementary, intertwined, and inseparable, each dependent on the other.

This year, I am recommending that \$33 million be appropriated to the Conservation Land Bank, the Department of Natural Resources, the Office of Resilience, and the Department of Parks, Recreation and Tourism, for the purposes of identifying and preserving culturally or environmentally significant properties, disaster recovery and flooding mitigation efforts as well as beach renourishment projects along our coast.

My Executive Budget proposes to continue the remarkable progress we have made in raising teacher pay. Seven years ago the minimum starting salary of a teacher in South Carolina was \$30,113 and the average teacher salary was below the southeastern average.

Today, the minimum starting salary of a teacher in South Carolina is \$42,500 and the average teacher salary now exceeds the southeastern average. My Executive Budget proposes increasing the starting teacher salary to \$45,000 and extending the state minimum teacher salary schedule from 23 to 30 years. My goal by 2026 is a minimum starting salary of at least \$50,000.

Page Four January 5, 2024

Two years ago, South Carolina's system for funding K-12 education was archaic and confusing, a piecemeal system consisting of 29 separate line-item appropriations. Now, a consolidated formula makes sure that funding follows the child. It keeps pace with student enrollment and provides financial resources to support a state average student-teacher ratio of 11.4 students per teacher with an average teacher salary including fringe benefits of \$79,536. This Executive Budget also increases State Aid to Classrooms by \$250 million.

Since the statewide expansion of the full-day four-year-old kindergarten program (4K) in school year 2021-2022, enrollment in the program in public schools, private childcare centers, and private schools has increased significantly. Today, 17,437 students are enrolled in the program. Both the South Carolina Department of Education (SCDE) and the Office of First Steps to School Readiness (First Steps) anticipate an additional 2,500 children from low-income households will enroll in the program in school year 2024-25 at a cost of \$21.1 million, which has been included in this Executive Budget.

In addition, this Executive Budget provides \$30 million for the Education Scholarship Trust Fund that I was able to finally sign into law last year, thanks to years of hard work by many members of the General Assembly. Starting this year, these funds will allow low-income parents to choose the type of education environment and instruction that best suits their child's unique needs.

Access and affordability to higher education for every South Carolinian is essential to ensuring that our state has the trained and skilled workforce to compete for jobs and investment in the future. That means we must invest to make all higher education - our colleges, universities, and technical colleges - accessible and affordable for the sons and daughters of South Carolina.

To address the historic labor crisis affecting key sectors of South Carolina's economy, I am requesting that the General Assembly invest \$95 million in lottery funds to South Carolina Workforce Industry Needs Scholarships (SC WINS) through the South Carolina Technical College System.

In the last three years, this very successful program has provided over 32,000 South Carolinians with scholarships to cover the cost of tuition and required fees at any of our technical colleges to earn a post-secondary or industry credential in high-demand careers like manufacturing, nursing, computer science, information technology, transportation, logistics, or construction.

This Executive Budget marks the fifth consecutive year that I have proposed the General Assembly freeze college tuition for in-state students, with an appropriation to our institutions of higher education of \$49.8 million. This represents the 4.5% increase in the Higher Education Price Index (HEPI) for 2023 and is based on the number of in-state students enrolled at each public institution.

This Executive Budget also includes a \$3 million appropriation directing the Education Oversight Committee, a nonpartisan committee composed of legislators, educators, and business representatives, to oversee a systemic review of our state's 33 public institutions of higher education. This study will address the sustainability, accessibility, and affordability, as well as provide an assessment of the need

Page Five January 5, 2024

for consolidation of existing physical space, programs, certificates, and degrees offered at our public colleges and universities, as compared to the projected workforce needs of our state in the future.

Also, I propose providing \$80 million so that every South Carolinian who qualifies for federal need-based financial aid - as measured by federal Pell Grants - has sufficient state financial assistance to attend any in-state public college, university, or technical college. Students at private, independent, and historically black colleges and universities will receive an additional \$20 million for tuition grants and assistance.

According to the Executive Budget Office, the Commission on Higher Education carried forward from FY 2022-2023 to FY 2023-2024 approximately \$151.7 million in lottery funds that had previously been appropriated by the General Assembly for scholarships. My Executive Budget recommends allocating \$100 million of this surplus as follows: \$70 million to the research and four-year colleges for additional need-based grants, for a ninth semester for Palmetto Fellows, HOPE, and LIFE scholarship recipients, or for tuition subsidies for a Maymester or summer class that leads to degree completion; and \$30 million to the South Carolina Technical College System for the purchase of high-demand job skill training equipment. These one-time funds should incentivize students to complete their undergraduate degree and enter the workforce sooner.

We must continue to address the repairs needed at the aging, state-owned buildings, and infrastructure on the campuses of our colleges, universities, and technical colleges. This Executive Budget provides \$44 million for deferred maintenance and health and safety upgrades at our four-year comprehensive institutions, two-year branch campuses of the University of South Carolina, and our technical colleges.

In addition, I am proposing a \$34 million appropriation for campus infrastructure resiliency at the Medical University of South Carolina, a second \$70 million installment for the College of Veterinary Medicine at Clemson University, and a \$35 million investment for the Health Sciences Campus at the University of South Carolina (USC). Additionally, my Executive Budget proposes \$1 million for operations and security for the Anne Frank Center and \$1 million for the Center for Civil Rights History and Research at USC.

I am also asking the General Assembly to continue funding of the Battelle Alliance, a collaborative nuclear sciences research partnership between the University of South Carolina, Clemson University, South Carolina State University, and the Savannah River National Laboratory, with an appropriation of \$20 million. The alliance will develop workforce training programs designed to fill engineering, science, research, and management positions for nuclear facilities operated by the Department of Energy and other such enterprises.

To keep South Carolinians safe, we must maintain a robust law enforcement presence - and properly "fund the police." Our state law enforcement agencies continue to lose valuable and experienced personnel because they are unable to remain competitive with pay and benefits.

Page Six January 5, 2024

Thanks to the comprehensive compensation review conducted two years ago by the Department of Administration, our state law enforcement and criminal justice agencies have begun to stem the tide of personnel loss with recruitment and retention pay raises provided in the previous two General Appropriations Acts. I am proposing that we build on this momentum, by providing an additional \$17.8 million for recruitment and retention pay raises in FY 2024-2025.

I am also once again proposing a \$2,000 state income tax credit for every active-duty law enforcement officer, firefighter, first responder, and emergency medical technician employed by a public entity. This nonrefundable tax credit will provide a total of \$39.5 million in income tax relief for those who put their lives on the line each day to protect and serve the public. Additionally, this budget maintains a proviso suspending the \$10,000 retirement cap for anyone enrolled in the Police Officer Retirement System. This will allow retired officers to return to work and fill existing vacancies.

Placing an armed, certified school resource officer (SRO) in every school, in every county, all day, every day, has been one of my top priorities as governor. At my request, the General Assembly began funding a grant program administered by the Department of Public Safety, to provide school districts with funds to hire more resource officers for our state's 1,284 public schools. The grant program has been very successful and has more than doubled the number of officers assigned to a school, going from 406 in 2018 to 1,109 in 2023. I am recommending an additional \$13.4 million appropriation for the SRO grant program in FY 2024-2025. This will add an officer in 175 existing and new schools currently without an assigned SRO.

Animal fighting, especially dog fighting, is one of the cruelest criminal activities in our society. Law officers estimate that most of the people participating in this barbaric activity have long criminal records. In September 2022, a SLED agent was dedicated to combating animal fighting and working in collaboration with other law enforcement agencies. Shortly thereafter, the agent helped execute one of the "biggest takedowns of a dogfighting operation in South Carolina history," according to the U.S. Attorney's Office. This Executive Budget expands upon this success by recommending \$566,286 to hire three additional SLED agents dedicated to animal fighting.

Act 60 of 2023, the DHEC Restructuring bill, created the Department of Public Health (DPH). This Executive Budget recommends approximately \$20 million to support the implementation of this legislation. In addition, I am including the \$36 million requested by the Department of Administration for the statutorily required relocation of state agencies along the Bull Street Corridor.

This Executive Budget recommends approximately \$95.5 million be appropriated to the Department of Health and Human Services to meet the inflationary healthcare provider cost increases related to Medicaid provider services, including primary care physicians, dentists, and speech, occupational, behavioral health professionals, and physical therapists.

To meet the growing demand for mental and behavioral health services, I am recommending an allocation of nearly \$10 million to the Department of Mental Health for a public-private partnership with the City of Columbia and Richland County to pilot a comprehensive resource center with wraparound

Page Seven January 5, 2024

services to reduce homelessness in the Columbia area. Proposed by Columbia Mayor Daniel Rickenmann, this project is based upon a model used in the Houston, Texas metropolitan area. After a dozen years of this model, Houston saw a 64% reduction in homelessness and an astounding 17% decline in 2023 alone. If this model proves successful, it could be replicated in other communities in our state.

This Executive Budget recommends a \$76 million appropriation to the South Carolina Department of Veterans Affairs for the operation, maintenance, repair, and renovations of the state veterans nursing homes and to provide the state financial match requirements to construct a new veterans nursing home in Lexington County. In addition, a \$5 million appropriation is recommended to fund repairs to the Stone Veterans Pavilion in Columbia, which will continue to be operated by the Department of Mental Health until 2025.

Our booming economy sometimes puts state agencies at a disadvantage with the private sector – when they are recruiting employees or trying to retain good employees. My Executive Budget provides state agencies with \$26.2 million to recruit and retain critical state agency personnel and recommends \$107 million for the State Health Plan to offset inflationary healthcare cost increases so that there will be no increase in premiums for participants or employers like school districts, counties, and state agencies.

Finally, the South Carolina Retirement System, often called the "state pension plan," has one of the largest unfunded liabilities in the nation at nearly \$25 billion. This includes an increase of \$236 million in its unfunded liability over the past year, according to the South Carolina Public Employee Benefit Authority's actuarial valuation report presented to its board on December 6, 2023.

Once again, I propose that the state pension plan be closed to new beneficiaries as of December 31, 2024, and new state employees be enrolled in the State Optional Retirement Program, which is a defined contribution plan. Another year of inaction is another year the unfunded liability in the pension plan will increase. We cannot kick this can down the road any further.

In conclusion, by thinking big, by being bold, and by making these transformative investments, I believe we will set our state on a course that will provide the opportunity for prosperity, success, and happiness for generations of South Carolinians.

Let us continue working together. I believe in South Carolina, I believe in America, and I believe the best is yet to come.

James, W. Master

Henry McMaster







Table of Contents

Budget Process	1
FY 2024-25 Budget Themes	5
Statewide Enterprise Strategic Objectives	47
Financial Overview	51
EIA, Lottery, CRF, and Nonrecurring	55
Reserve Funds and Debt	67
Executive Budget Summary	71
Recapitulation	77
Governor's Recommended Appropriations	81
Governor's Proviso Recommendations	93
Summary Control Document	131
ppendices	161





Budget Process

This page intentionally blank.

Preparing the FY 2024-25 Budget

Governor's Office began to develop instructions and templates for the **July 2023** upcoming fiscal year. Executive Budget Office (EBO) transmitted instructions and templates to state August agencies and universities. Agencies submitted their requests to EBO, which distributed copies to September Governor's Office, plus House and Senate staffers. Governor's Office met with agencies and universities to discuss their requests. October Board of Economic Advisors (BEA) released the revenue estimate upon November which the Governor's Executive Budget is based. Governor's Office analyzed budget requests and prepared budget drafts. December Governor releases FY 2024-25 Executive Budget.

January 2024

February

• Full House Ways and Means Committee takes up the budget.

House Ways and Means Subcommittees begin formal deliberations.

March

- BEA revises its revenue forecast.
- House of Representatives debates and passes the budget.

April


- Senate Finance Committee begins its deliberations.
- Senate debates and passes the budget.

May

- Conference Committee convenes.
- House and Senate adopt Conference Committee report.

June

• Governor acts on budget; General Assembly takes up any vetoes.





Executive Budget Summary FY 2024-25



ECONOMIC DEVELOPMENT, INFRASTRUCTURE, AND WORKFORCE

FY 2024-2025 HIGHLIGHTS

- \$95 million to support workforce industry scholarships (SC WINS)
- \$55 million to invest in State Ports Authority economic development
- \$50 million to invest in commercial airport expansion
- \$50 million to support Electric Vehicle (EV) training institutes
- \$37 million to support the state's economic recruitment strategies
- \$15 million to invest in SC Nexus

AGENCY RECOMMENDATIONS

Department of Commerce (Commerce)

- \$20 million non-recurring funds to support the state's Closing Fund;
- \$10 million non-recurring funds and \$5 million recurring funds to support SC Nexus, a new, federally-designated regional technology and innovation hub;
- \$7 million non-recurring funds for LocateSC;
- \$4 million non-recurring funds to invest in a North Charleston manufacturing expansion initiative;
- \$3 million non-recurring funds to create a campaign to educate parents and students about careers in manufacturing, science, technology, and engineering.

State Ports Authority

• \$55 million non-recurring funds to invest in land acquisition for future economic development.

Department of Parks, Recreation and Tourism (PRT)

• \$10 million non-recurring funds to support the revitalization of downtown Myrtle Beach, an economic engine for the state.

South Carolina State University – Public Service Activities (PSA)

• \$525,000 non-recurring funds to support small agribusiness entrepreneurs with technical assistance.

Economic Development. Our state is home to over 5.3 million people of all backgrounds, ethnicities, ancestries, and religions. We're known for our hard work and hospitality, which are two very strong selling points when recruiting businesses to build and expand their operations in South Carolina. The state's economy is booming.

Since 2017, Governor McMaster has announced over \$36.47 billion in new capital investment with our manufacturing sector leading the charge. In 2023 alone, \$9.21 billion in capital investment from 81 projects was announced – and 14,120 new jobs created. According to its 2023 rankings, *Area Development* ranks South Carolina second among all states for its "Best State for Doing Business." This is another year of improvement as the state was ranked third in 2022 and fourth in 2021. The publication ranked South Carolina as the most favorable regulatory environment and fourth-best workforce development programs in 2023. The 2023 Executive Survey of Site Selection ranked South Carolina sixth in the nation.

South Carolina is not only the best place in the world to live but also the best place in the world to do business. The evidence is clear, as demonstrated by our population growth. South Carolina was the fastest growing state according to the most recent statistics released by the U.S. Census Bureau. Nearly 91,000 people moved to South Carolina during the past twelve months, which yielded the nation's largest growth rate at 1.7%. Additionally, our state's personal income growth rate ranks second among all states at 4.9% through the third quarter of 2023.

Some of the largest announcements in 2023 included:

- Scout Motors, Inc. (\$2 billion and 4,000 jobs in Richland County);
- Albemarle Corporation (\$1.3 billion and 300+ jobs in Chester County)
- AESC (\$810 million and 450 jobs in Florence County);
- ZF Group (\$500 million and 400 jobs in Laurens County);
- e-VAC Magnetics (\$500 million and 300 jobs in Sumter County);

SC Nexus is working to innovate and strengthen domestic manufacturing and national energy security while developing exportable, high-demand products and tools critical to the national and global advanced energy supply chain. With its dynamic and growing manufacturing base, superior research capabilities, and demonstrated record of public-private collaboration, South Carolina is better positioned than any other state in the country to become a national leader in advanced energy and grid resilience. The potential for exponential growth and security would impact South Carolina and the world for decades. This Executive Budget recommends \$15 million in recurring and non-recurring funds to support SC Nexus.

Of the long-term jobs created by SC Nexus, the consortium aims to source more than 40% of jobs from underserved and rural communities. Additionally, SC Nexus' geographic focus on South Carolina's Midlands and Upstate regions includes 60%+ of the state's distressed counties.

Division of Aeronautics

- \$50 million non-recurring funds to expand commercial airports;
- \$300,000 non-recurring funds for aircraft refueling vehicle;
- \$210,000 recurring funds for retention and recruitment of critical agency personnel.

Rural Infrastructure Authority

• \$5.7 million non-recurring general funds to support the water quality revolving loan program.

Infrastructure. South Carolina is home to 58 publicly owned, public use airports including six commercial airports and 54 general aviation airports. More than 400 aerospace-related companies are located in our state, generating over \$16 billion for the state's economy and creating 122,000 jobs. Nearly 2.6 million visitors to our great state arrive by aircraft. To support this important industry, the Executive Budget recommends \$50 million in non-recurring funds to support expansion and renovation initiatives at commercial airports.

The water quality revolving loan program serves an important purpose as a low-cost financing option to improve water infrastructure. State funds are required to match federal capitalization grants, which is a 20% state match requirement. To draw down these federal funds, state funds must be available for the financial match. Water quality matters not only for economic development but the quality of life in a community. Access to clean and abundant water resources is paramount to sustainability in the local economy and the environment. The Executive Budget recommends \$5.7 million non-recurring funds for this important program.

Technical College System

- \$95 million lottery funds to support (South Carolina Workforce Industry Needs Scholarships (SC WINS);
- \$50 million non-recurring funds to support EV training institutes;
- \$30 million surplus lottery funds for high-demand job skill training equipment;
- \$5 million lottery funds for ReadySC to support training needs for companies.

Workforce Development. South Carolina has taken bold steps to empower the current and next generation's workforce. *Area Development* ranks South Carolina's workforce development programs among the top five states in 2023. These achievements did not occur randomly – it was intentional public policy initiatives to make South Carolina the best place in the world to do business. Governor McMaster has recommended hundreds of millions in additional funding toward enhancing workforce training, development and education, more than any governor in modern times. The enactment of Act 67, the Statewide Education and Workforce Development Act of 2023, will further propel the state's workforce development strategy to be more coordinated and streamlined.

The results from these investments in the people of South Carolina are clear: the state's unemployment rate falling below 3% and per capita personal income has surpassed \$53,000 for the first time in state history, an increase of \$11,250 since 2017. The state's labor force participation rate during 2023 has increased to 57% and is approaching the pre-pandemic level.

The demand for a trained EV workforce is outpacing the number of qualified applicants. There are now about 600 manufacturers and suppliers around the state. In the Lowcountry alone are international manufacturers Mercedes-Benz Vans and Volvo Cars which together produced 69,000 vehicles last year. Both Volvo and Mercedes-Benz plan to go 100% all-electric by 2030. The Executive Budget recommends \$50 million in non-recurring funds to create or expand EV training institutes at technical college campuses where automotive technology programs exist to meet the workforce needs.

Strategic investment in the state's workforce development programs has been a key driver in the state's economic success, and now is not the time to pause those efforts. Despite the state's low unemployment rate, people remain out of work and businesses continue to face challenges in filling jobs. As of January 2, 2024, DEW reported that there are 72,467 jobs available throughout the state. This Executive Budget continues to place focus on training, reskilling, and upskilling South Carolinians to help them obtain a good-paying job.

Beginning in 2021, Governor McMaster created a scholarship program using one-time federal funds to bolster our state's workforce providing workforce tech scholarships to cover the cost of tuition and required fees at any technical college in South Carolina. This investment has prioritized in-demand positions that are critical to the state's economy, including manufacturing, nursing, information technology, and logistics, and has led to over 32,000 South Carolinians earning a post-secondary credential or degree in a high-demand field.

The General Assembly has collaborated with Governor McMaster to expand this initiative over the past three years. The FY 2023-2024 budget provides \$93.7 million for SC WINS, which more than doubled the funds available from the prior year. This Executive Budget recommends \$95 million for SC WINS to keep our momentum going and develop the workforce for the future. This initiative provides economic opportunity to thousands of South Carolinians and is a competitive advantage for South Carolina as we compete for new jobs and investment.



EDUCATION

FY 2024-2025 HIGHLIGHTS

- \$611.6 million investment in undergraduate scholarships and grants
- \$250 million increase in State Aid to Classrooms to fund student enrollment growth and to increase minimum starting salary for teachers from \$42,500 to \$45,000
- \$49.8 million for tuition mitigation to freeze in-state tuition rates for a fifth
- consecutive year
- \$30 million for Education Scholarship Trust Fund
- \$25 million for school safety facilities grants and mapping
- \$21.1 million for increased enrollment in full-day 4K program

AGENCY RECOMMENDATIONS

South Carolina Department of Education (SCDE)

- \$250 million recurring funds to increase the State Aid to Classrooms formula to fund student enrollment growth and to increase the minimum starting teacher salary from \$42,500 to\$45,000:
- \$30 million non-recurring funds for the Education Scholarship Trust Fund;
- \$21.1 million recurring Education Improvement Act (EIA) funds for increased enrollment in the full-day 4K program in public schools and private providers;
- \$20 million non-recurring funds for safety upgrades at school facilities;
- \$15 million recurring EIA funds and \$100M non-recurring funds for quality instructional materials;
- \$12 million non-recurring funds to purchase/lease school buses;
- \$10.6 million non-recurring general funds for school bus driver retention bonuses;
- \$10 million recurring EIA funds for the Palmetto Math Project to improve teaching and learning of mathematics;
- \$5.7 million recurring EIA funds to annualize funding for Innovation Grants Committee, SC Teacher, and Carolina Collaborative for Alternative Preparation;
- \$5 million non-recurring general funds for uniform mapping of schools;
- \$3 million recurring EIA funds for early literacy training of full-day 4K teachers;

• \$1 million recurring EIA funds for the Jobs for America's Graduates (JAG) Program.

Department of Public Safety (DPS)

• \$13.4 million recurring funds for School Resource Officers (SROs).

Student Scholarships and Grants

- \$285.7 million investment in lottery scholarship programs (LIFE, HOPE, Palmetto Fellows);
- \$95 million in lottery dollars for workforce scholarships and grants at the South Carolina Technical College System;
- \$80 million in lottery funds for need-based grants;
- \$70 million in surplus lottery funds for additional scholarships and grants for in-state students enrolled in four-year public colleges and universities;
- \$51.1 million for lottery tuition assistance at the South Carolina Technical College System;
- \$20 million in lottery funds for Tuition Grants;
- \$10 million in lottery funds for Nursing Initiative;
- \$6.2 million in lottery funds for National Guard repayment program;
- \$3.5 million in lottery funds for College Transition Program scholarships for students with special needs.

Higher Education

- \$70 million non-recurring funds for College of Veterinary Medicine at Clemson University;
- \$49.8 million recurring funds for tuition mitigation;
- \$44 million non-recurring funds for deferred maintenance and health/safety upgrades at our four-year comprehensive institutions, two-year branch campuses of the University of South Carolina (USC), and technical colleges;
- \$35 million non-recurring funds for Health Sciences Campus at USC;
- \$34 million non-recurring funds for campus resiliency at the Medical University of South Carolina (MUSC);
- \$20 million non-recurring funds for the Battelle Alliance at the Savannah River National Laboratory.

<u>Technical College System</u>¹

- \$30 million in lottery surplus funds for high demand job skill training equipment;
- \$5 million in lottery funds for ReadySC.

¹ More information about these initiatives can be found in the Economic Development, Infrastructure, and Workforce section.

Early Learning and Kindergarten Readiness. The data document that a child in poverty who participates in a full-day four-year-old (4K) program in a public school, private childcare center or private school is more likely to be ready for kindergarten than their peers who did not participate.

Percentage of Children Entering Kindergarten Ready to Learn

			<i>₽</i>
Fall	All	Children who	Children in Poverty who did
	Children	Participated in full-day	NOT Participate in full-day
		4K program	4K program
2018	37%	36%	N/A
2019	39%	39%	N/A
2020	27%	21%	18%
2021	36%	33%	24%
2022	38%	41%	27%

N/A – not applicable. Data could not be disaggregated.

Since the statewide expansion of the full-day 4K program in school year 2021-22, enrollment in the program in public schools, private childcare centers, and private schools has increased significantly. Today, 17,437 students are enrolled in the program. Both the South Carolina Department of Education (SCDE) and the Office of First Steps to School Readiness (First Steps) anticipate an additional 2,500 will enroll in the program in school year 2024-25 at a cost of \$21.1 million in recurring funds. The Executive Budget includes funds for the increased student enrollment as requested by SCDE and First Steps.

Student Enrollment in State-Funded Full-Day 4K Program by Type of Provider

	Private Providers	Public Providers	
Fiscal Year	(First Steps)	(SCDE)	Total
2017-18	1,945	9,789	11,734
2018-19	2,458	9,812	12,270
2019-20	2,455	10,609	13,064
2020-21	2,131	7,822	9,953
2021-22	2,731	11,476	14,207
2022-23	3,178	13,706	16,884
2023-24 (estimate)	3,600	13,837	17,437

Note: Enrollment for Fiscal Years 2017-18 through 2022-23 are based on actual reimbursements for instructional costs. Enrollment for Fiscal Year 2023-24 is based on Fall 2023 enrollments.

Governor McMaster's long-term objective is to expand the program to more children in our state by eliminating the income threshold. For example, based on the current participation rates, expanding the program statewide to all four-year-olds would require at least an additional \$73 million in recurring funds.

The Executive Budget also includes \$3 million in recurring EIA funds to provide training in evidence-based foundational literacy skills for teachers in full-day 4K classrooms in public

schools and to the staff of the Office of First Steps to School Readiness. This initiative is supported by SCDE and the Education Oversight Committee (EOC).

Teaching and Learning. S.C. Code Ann. § 59-1-50 defines the educational objectives for all students in our state: students who graduate from a public high school should have the knowledge, skills, and characteristics to be college, career, and citizenship ready.

To achieve these objectives, the FY 2024-2025 Executive Budget invests in the following:

<u>Teachers</u> – Among school-related factors, research documents that teachers matter the most when it comes to student academic performance in reading and mathematics.

To invest in the current and future teacher workforce, this Executive Budget implements many of the Teacher Recruitment and Retention Task Force (Task Force) recommendations, which were published in May 2023.

First, as proposed by Governor McMaster and endorsed by the Task Force, South Carolina must raise the minimum starting salary for teachers to at least \$50,000 by 2026. To meet this goal, the FY 2024-2025 Executive Budget provides an additional \$250 million in recurring funds to State Aid to Classrooms. These additional funds will increase the minimum starting salary for a teacher from \$42,500 to \$45,000 while providing additional funds for growth in student enrollment. Ultimately, school districts decide their compensation strategy for their faculty and staff, but the research is clear. After the home environment, retaining and recruiting highly effective teachers is the best investment we can make in our children's education.

Second, the Executive Budget extends the State Minimum Teacher Salary Schedule from 23 years to 30 years, another recommendation of the Task Force. This proposal rewards teachers for their longevity and dedication to serving children.

Currently, for school year 2023-24:

- 45 of the 73 traditional school districts have local teacher salary schedules that compensate teachers for 30 or more years of service.
- 34 of the 73 traditional school districts have a minimum starting salary of at least \$45,000.
- 25 of the 73 traditional school districts have local teacher salary schedules that compensate teachers for 30 or more years of service and have a minimum starting salary of at least \$45,000.

Third, the Executive Budget recommends that the modernization of the antiquated State Minimum Teacher Salary Schedule begins now. Rather than paying teachers only for their years of experience and educational achievement, a new, simplified schedule must be created by which teachers receive additional compensation for advancement along a career ladder. As proposed by the Task Force, "We believe a reimagined salary schedule, based on a career ladder, would keep

our most talented teachers in direct instructional roles with students, which will enrich and elevate the collective leadership capacity in our schools while improving student achievement."

The Executive Budget simplifies the State Minimum Teacher Salary Schedule by compensating teachers with a bachelor's degree and those with a graduate degree and extending the salary schedule from 23 to 30 years of service. The State Minimum Teacher Salary Schedule is designed to increase the lifetime earnings of teachers.

The Executive Budget recommends the following State Minimum Teacher Salary Schedule for FY 2024-2025. In the implementation of the new State Minimum Teacher Salary Schedule, no teacher employed in the same position over the same time period shall receive less total salary, including any normal incremental increase, than the teacher received for the prior fiscal year. As always, school districts have flexibility to pay above these levels:

Years of Experience	Bachelor's Degree	Graduate Degree
-	\$45.000	Φ .5 .0.000
0 to 2	\$45,000	\$50,000
3 to 5	\$47,000	\$52,000
6 to 8	\$49,000	\$54,000
9 to 11	\$51,000	\$56,000
12 to 14	\$53,000	\$58,000
15 to 17	\$55,000	\$60,000
18 to 20	\$57,000	\$62,000
21 to 23	\$59,000	\$64,000
24 to 26	\$61,000	\$66,000
27 to 30	\$63,000	\$68,000

The Executive Budget also includes \$10 million in recurring funds to implement evidence-based strategic compensation programs to attract, reward, and recognize teachers. SCDE will work with schools and districts to create and model the system, which can then be used to create a career ladder.

Finally, the Executive Budget includes \$15 million in recurring funds for strategic compensation stipends to recruit and retain teachers in critical needs subject areas, another recommendation of the Task Force. To encourage teachers to enter and stay in classrooms in critical need subjects and critical need geographic areas, these funds would provide a graduated supplement structure to attract and retain teachers. Currently, the State Board of Education designates South Carlina's critical need subject areas and critical need geographic areas. For school year 2023-24, the three subject areas of highest critical need are Middle Education (all certification fields), Special Education (all certification fields), and Elementary Education. Critical need geographic areas are schools with an absolute rating of below average or unsatisfactory on their most recent report card, an average teacher turnover rate for the past three years of 20 percent or higher, or a poverty index of 70 percent or higher.

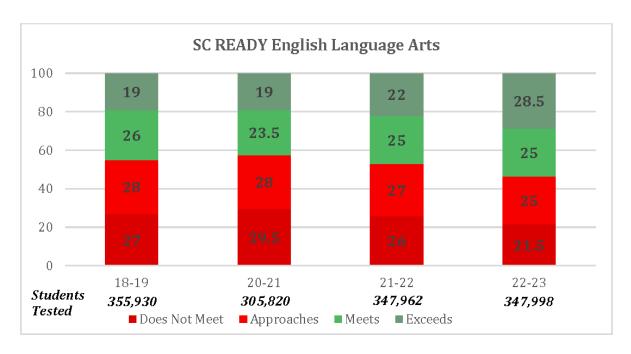
Other Teacher Recruitment and Retention Initiatives, of which many were also recommended by the Task Force, are included in the Executive Budget.

- \$2.7 million in recurring EIA funds to increase the amount of funds each teacher receives to offset the cost of purchasing classrooms supplies from \$350 to \$400 per teacher. Governor McMaster believes this amount should be increased to \$500 in the future, which is endorsed by the Task Force.
- \$1.09 million in recurring EIA revenues to state agencies to adjust the pay of all instructional personnel to the level provided in the school district in which the agency is located. These agencies include: Wil Lou Gray Opportunity School, School for the Deaf and Blind, the Governor's School for the Arts and Humanities, the Governor's School for Science and Mathematics, the Governor's School for Agriculture at John de la Howe, and Clemson University, where agricultural education teachers are located.
- \$727,650 in recurring EIA funds for TeachSC.org, a one-stop-shop digital platform with resources, tools, and services to assist individuals in pursuing teaching as a career. The initiative was first initiated by SCDE using one-time federal Elementary and Secondary School Emergency Relief (ESSER) funds. Since March of 2022, more than 60,000 individuals have accessed TeachSC.org, generating more than 100,000 visits to web pages that help them take steps toward entering the teaching profession. More than 7,500 site visitors have created accounts. The Task Force recommended that SCDE continue to fund and monitor the effectiveness of TeachSC.org to "make applying to educator preparation quick and easy . . . (and to) "streamline the process to maintain certification."
- A proviso is included in the Executive Budget requiring the Education Oversight Committee (EOC) to evaluate the existing teacher recruitment and retention programs that are supported by state funds to determine which programs have the most impact on the recruitment and retention of teachers during their first five years of employment. In FY 2023-2024, the EOC estimates at least 16 teacher recruitment and retention programs currently receive approximately \$69 million in recurring EIA revenues.

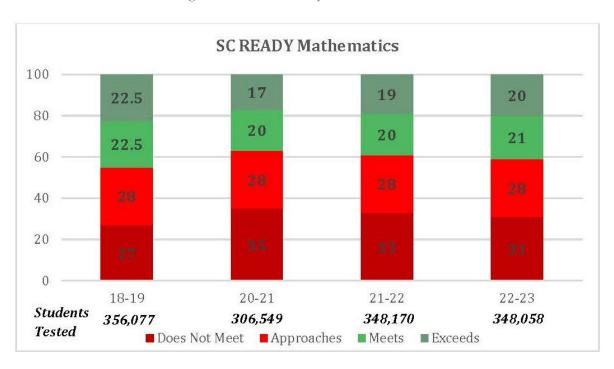
Improving Teaching and Learning – In September of 2023 the South Carolina Department of Education released the results of the South Carolina College- and Career-Ready Assessments (SC READY) in English language arts (ELA) and mathematics for school year 2022-23. For the first time in recent history, at least half of students in grades 3 through 8 met or exceeded grade level standards in ELA. Continuing to invest in early literacy and professional development in the science of reading ensure that all children can be reading on grade level by the end of third grade. We know that students who cannot read proficiently by third grade are four times more likely to drop out of high school.

However, only 41% of students in grades 3 through 8 in school year 2022-23 met or exceeded grade level standards in mathematics.

The following charts provided by SCDE document the assessment results over the past four administrations of SC READY.



^{*}The chart shows the last four SC READY ELA assessment results. SC READY was not administered to students during the 2019-2020 school year under state Proviso.



^{*}The chart shows the last four SC READY Mathematics assessment results. SC READY was not administered to students during the 2019-2020 school year under state Proviso.

The FY 2024-2025 Executive Budget invests in the following initiatives:

- \$15 million in EIA recurring revenues and \$100 million in non-recurring funds are recommended to purchase quality instructional materials. The funds will be used to purchase instructional materials in mathematics due to the adoption of new mathematics standards.
- \$10 million in recurring EIA revenues for the Palmetto Math Project. The funds will be used to hire numeracy specialists to serve in elementary and middle schools where one-half or more of grades 5 or 8 students scored at the lowest level on the state summative mathematics assessments. The funds will also be used for instructional materials, professional learning, and high dosage tutoring in these schools. The funds were requested by SCDE and recommended by the EOC.
- \$1 million increase in recurring EIA revenues to the South Carolina Technical College System to expand the Jobs for America's Graduates (JAG) Program, a successful national dropout prevention program. Since 2009, South Carolina JAG students have graduated from high school at a rate of 96 percent, well above the state average of 85 percent. JAG students secure jobs at twice the rate of their peers. As a result, South Carolina's JAG program has been recognized as one of the highest-achieving JAG programs in the country for the last 12 years. In school year 2023-24 there are 33 high schools participating in the program. The additional funds will increase the number of high schools participating to 50, with the long-term goal of having at least 100 high schools in our state participating in the JAG program.

School Safety. Despite recent labor challenges, South Carolina continues to see significant progress in hiring and placing School Resource Officers (SROs) in public schools.

In school year 2018-19, there were 406 full-time SROs, both state and locally funded, in our public schools. In October 2023, the Department of Public Safety (DPS) conducted on-site visits to schools to document the number of SROs funded for our schools. DPS determined that in school year 2023-24, there were a total of 1,109 full-time SROs funded for our public schools – 678 funded with local funds and 431 funded with state monies. The following chart documents the state investments in this program over time.

School Resource Officers

Fiscal Year	Number of Full-Time SROs	State
	in	Appropriations
	Public Schools	
2018-19	406	\$2,000,000
2019-20	No data reported by SC Department of Education	\$11,935,000
2020-21*	714	\$11,935,000
2021-22	879	\$18,935,000
2022-23	982	\$18,935,000
2023-24	1,109	\$33,102,500

^{*}Department of Public Safety took over the administration of the program.

Note: Number of full-time SROs includes SROs funded with state appropriations and those funded with local revenues.

This Executive Budget includes \$13.43 million in recurring general fund monies to hire an additional 175 SROs for school year 2024-25. This investment will ensure that South Carolina has funding for a certified law enforcement officer in every school, in every county, all-day every day. Unexpended funds in the current fiscal year will be used to purchase the equipment for these additional 175 SROs.

Parents in South Carolina must be confident that their children are safe and secure at school. The presence of a certified law enforcement officer in every school is more important now than ever.

At the request of SCDE, this Executive Budget also includes \$5 million in non-recurring funds to procure a uniform mapping system of schools. This system will equip law enforcement personnel responding to emergency calls at schools.

The Executive Budget includes \$20 million in non-recurring general fund monies for school facilities safety upgrades. In the current fiscal year, school districts submitted requests of \$40 million for school facility safety upgrades, exceeding the \$20 million appropriated for this purpose.

School safety extends to school buses as well. The Executive Budget recommends \$12 million in non-recurring funds to purchase of new buses and \$10.6 million for one-time retention bonuses for school bus drivers, up to \$2,500 per bus driver.

Education Scholarship Trust Fund. Act 8 of 2023 established the Education Scholarship Trust Fund to provide scholarships to eligible students for qualifying expenses to attend a public or private school of their choice. In school year 2024-25, up to 5,000 students whose household income does not exceed 200 percent of the federal poverty guidelines are eligible to receive up to \$6,000 for a scholarship from the Education Scholarship Trust Fund. This Executive Budget recommends \$30 million in non-recurring general funds for the Education Scholarship Trust Fund.

Sustainability, Accessibility, and Affordability in Higher Education. South Carolina must continue its collaborative efforts to make public universities and colleges – technical, comprehensive, and research – more affordable and accessible for all South Carolinians.

This effort comes at a crucial time in our nation's history when:

- Americans are losing confidence in higher education institutions. A summer 2023 survey by Gallup found that only 36 percent of Americans have "a great deal" or "quite a lot" of confidence in higher education, down from 57 percent in 2015.
- This fall, the National Student Clearinghouse reported that freshman enrollment in public and private colleges and universities declined nationwide by 3.6%, which represents only a 0.8% increase above the fall 2021 enrollment. Freshman enrollment in bachelor's programs at public four-year institutions fell 6.9% and at private nonprofit four-year institutions by 4.7%.
- Lower birthrates during the Great Recession will reduce the college-age population in 2025 by at least 15 percent, resulting in what is referred to as the "enrollment cliff." The decline in the college-age population will vary significantly by region and by institution with comprehensive four-year colleges and universities impacted the most.

In South Carolina, enrollment in higher education from the fall of 2018 to the fall of 2023 is up slightly. However, the percentage of students enrolled in college in the fall immediately after high school was 56 percent in 2022, down from 63 percent in 2015 as reported by the National Student Clearinghouse.

These statistics confront our state's workforce needs. The Commission on Higher Education has set a goal that by 2030 at least 60 percent of South Carolinians need a high-quality postsecondary credential because the jobs of the 21st century demand these skills and knowledge. Today, the Lumina Foundation estimates that 48.3% of South Carolinians have a postsecondary credential.

The public research, professional/doctoral, four-year, and two-year branch campuses of the University of South Carolina requested a total of \$1.7 billion in recurring, non-recurring and capital projects for FY 2024-2025.

 Recurring Requests
 \$ 177,013,212

 Non-Recurring Requests
 \$ 118,053,140

 Capital Requests
 \$1,401,312,885

 Total:
 \$1,696,379,237

The South Carolina Technical College System requested a total of \$626 million in recurring, non-recurring and capital projects for FY 2024-2025.

 Recurring Requests
 \$ 20,000,000

 Non-Recurring Requests
 \$181,100,000

 Capital Requests
 \$424,567,060

 Total:
 \$625,667,060

When asked for the unrestricted fund balances at our public institutions of higher education, the following information was provided to the Office of the Governor.

Type of Institution	Unrestricted Fund Balances	Unrestricted Fund Balance per Institution as a % of Operating Budgets Ranged from:
Research, four-year and two-year branch campuses of the University of SC (USC)	\$1,498,022,326	9.4% to 63.0%
Technical Colleges	\$166,421,701	-2.14 to 72.37%

Note: The figures above do not include the Medical University of South Carolina. Information was not available for Northeast Technical College, which had not submitted its audited financial report as of December 1, 2023.

Given the declining birth rate in our state and nation and the increased demand for South Carolinians to have a high-quality postsecondary credential, the Executive Budget includes \$3 million for a systemic review of our state's public higher education system. Like the study commissioned for our healthcare agencies, this study will address the sustainability, accessibility, and affordability of public higher education. Using state and national experts, the study seeks an assessment of the utilization of existing physical space at our colleges and universities, and the certificates and degrees awarded as compared to the projected workforce needs of our state. The Executive Budget charges the Education Oversight Committee, a nonpartisan committee composed of legislators, educators, and business representatives, to oversee the study.

Tuition Mitigation. Making postsecondary education more accessible and affordable begins with keeping tuition and mandatory fees frozen. FY 2023-2024 marked the fourth consecutive year that college tuition for in-state students has been frozen. Governor McMaster recommends in this Executive Budget that the General Assembly continue this policy for a fifth consecutive year.

The FY 2024-2025 Executive Budget allocates \$49.8 million in recurring funds to public institutions of higher education for tuition mitigation. The funds are based on a 4.5% Higher Education Price Index (HEPI). HEPI is an indicator of inflation for colleges and universities, and covers operational costs of colleges and universities, including salaries and fringe benefits for faculty, administration, and other employees, utilities, and supplies and materials. In exchange for receiving these funds, each institution agrees that there is no in-state tuition or mandatory fee increase for the 2024-25 academic year.

The funds are allocated accordingly:

<u>Institution</u>	Recurring Dollars
The Citadel	\$ 982,381
Clemson University	\$ 7,769,553
College of Charleston	\$ 2,297,990
Coastal Carolina University	\$ 1,392,048
Francis Marion University	\$ 1,440,235
Lander University	\$ 942,362
South Carolina State University	\$ 1,084,936
USC - Columbia	\$ 11,828,440
USC - Aiken	\$ 947,338
USC - Upstate	\$ 1,398,559
USC - Beaufort	\$ 638,859
USC - Lancaster	\$ 432,091
USC - Salkehatchie	\$ 242,752
USC - Sumter	\$ 402,050
USC - Union	\$ 244,602
Winthrop University	\$ 1,515,466
Medical University of South Carolina	\$ 5,761,949
SC Technical College System	<u>\$ 10,463,525</u>
Total	\$49,785,136

Scholarships and Grants: The Executive Budget expands upon the substantial investments made in scholarships and grants that support in-state students earning degrees and industry credentials from our colleges and universities:

- \$210.3 million for LIFE scholarships, \$63.3 million for Palmetto Fellows Scholarships, and \$12.1 million for HOPE scholarships;
- \$95 million in lottery dollars for workforce scholarships and grants at the South Carolina Technical College System;
- \$80 million in lottery dollars for need-based grants to provide tuition assistance for every eligible student;
- \$51.1 million in lottery dollars for tuition assistance at 2-year institutions (CHE and South Carolina Technical College System);
- \$10 million in lottery dollars for the continuation of the Nursing Initiative;
- \$6.2 million in lottery dollars for the National Guard Tuition Repayment Program;

• \$3.5 million in lottery dollars for the College Transitions Programs, which provide scholarships for South Carolina residents with intellectual disabilities to complete a postsecondary education program, which includes academic coursework and career exploration, thereby preparing them for independent living and employment.

Tuition Grants. For students attending private colleges and universities, the Executive Budget recommends \$20 million in lottery dollars for tuition grants. Tuition Grants are awarded directly to eligible South Carolina students attending a private college or university in our state and can only be used toward the payment of tuition. By state law, the maximum Tuition Grant cannot exceed the average state appropriation from the previous year for each full-time student enrolled in a four-year undergraduate degree program in a public college or university, which is currently \$5,831.

Lottery Surplus. According to the Executive Budget Office, the Commission on Higher Education carried forward from FY 2022-2023 to FY 2023-2024 approximately \$151.7 million in lottery funds that had previously been appropriated by the General Assembly for scholarships and other programs. Of this surplus, the Executive Budget reallocates \$100 million non-recurring funds for the following initiatives:

- \$70 million to the public research, doctoral/professional, and four-year colleges or universities for the following purposes: additional need-based tuition grants; Palmetto Fellows, HOPE, and LIFE scholarship awards for a ninth semester to scholarship recipients who can demonstrate sufficient academic progress towards degree completion; or for tuition subsidies for a Maymester or summer class that leads to completion of an undergraduate degree.
- \$30 million to the South Carolina Technical College System for the purchase of highdemand job skill training equipment.

Capital Projects and Deferred Maintenance. This Executive Budget prioritizes investments in initiatives that address existing priorities at our public higher education institutions and immediate workforce needs.

- \$70 million non-recurring funds for College of Veterinary Medicine at Clemson University;
- \$44 million non-recurring funds for deferred maintenance and health/safety upgrades at our four-year comprehensive institutions, two-year branch campuses of the University of South Carolina, and technical colleges;
- \$50 million non-recurring for Electric Vehicle (EV) Institutes at technical colleges to address existing workforce needs;
- \$35 million non-recurring funds for Health Sciences Campus at USC;
- \$34 million non-recurring funds for campus resiliency at MUSC;

- \$1 million for the Anne Frank Center at USC with \$500,000 recurring funds for the operations of the Center and \$500,000 non-recurring funds for security upgrades;
- \$1 million non-recurring funds for the Center for Civil Rights History and Research at USC.

Battelle Alliance. This Executive Budget recommends \$20 million in non-recurring funds to continue funding for the Battelle Alliance, a collaborative nuclear science research partnership between the University of South Carolina, Clemson University, South Carolina State University, and the Savannah River National Laboratory. The Alliance will develop workforce training programs designed to fill engineering, science, research, and management positions for nuclear facilities operated by the Department of Energy. The Alliance received \$40 million in non-recurring funds in the current fiscal year.



CONSERVATION & THE ENVIRONMENT

FY 2024-2025 HIGHLIGHTS

- \$33 million to invest in the preservation and conservation of land of cultural and environmental importance
- \$23.5 million to support the environmental program implementation of the DHEC Restructuring bill
- \$10 million to support the Disaster Relief and Resilience Reserve Fund
- \$5.7 million to invest in water quality infrastructure

AGENCY RECOMMENDATIONS

Department of Natural Resources (DNR)

- \$6 million non-recurring funds for the preservation and conservation of land of cultural and environmental importance;
- \$1.4 million non-recurring funds for information technology improvements;
- \$1.3 million non-recurring funds for body worn camera implementation;
- \$1.2 million recurring funds for retention and recruitment of critical agency personnel;
- \$1 million non-recurring funds for law enforcement boat replacement.

SC Office of Resilience (SCOR)

- \$10 million non-recurring funds for the protection and conservation of land of cultural and environmental importance;
- \$10 million non-recurring funds for the Disaster Relief and Resilience Reserve Fund.

Conservation Bank

• \$10 million non-recurring funds for the preservation and conservation of land of cultural and environmental importance.

Department of Parks, Recreation and Tourism (PRT)

- \$7 million non-recurring funds for beach renourishment;
- \$5 million non-recurring funds for sports marketing grants;

- \$5 million non-recurring funds to support new state park development;
- \$5 million non-recurring funds to support existing park renovations;
- \$3 million non-recurring funds for park revitalization grants;
- \$2.8 million recurring funds for retention and recruitment of critical agency personnel;
- \$1 million non-recurring funds for state park road paving;
- \$1 million non-recurring funds to support statewide marketing campaigns;
- \$250,000 non-recurring funds to support "Undiscovered SC" grants.

Forestry Commission

- \$1.2 million recurring funds for retention and recruitment of critical agency personnel;
- \$300,000 non-recurring funds for equipment and supplies to support a forest inventory initiative.

Preservation and conservation of culturally and environmentally significant habitats.

Governor McMaster's commitment to conserving as much land as possible in South Carolina coupled with his commitment to invest in resilience will improve the quality of life in South Carolina. The investments included in this Executive Budget will help preserve and conserve significant natural resource lands, wetlands, historical, and archaeological properties and urban parks for future generations to enjoy.

This Executive Budget recommends \$33 million in non-recurring funds spread across four resource agencies – DNR, PRT, SCOR, and the Conservation Bank – for the preservation and conservation of land of cultural and environmental importance. Additionally, the Executive Budget renews, and strongly supports, proviso language that requires resource agencies to communicate, collaborate, and cooperate to maximize the funds available for the greatest public benefit. Some of these opportunities become possible only for a short period of time, and the state cannot wait while agencies settle their turf wars. There is more than enough credit to be shared by working together to preserve and conserve as much habitat as possible for future generations of South Carolinians.

Department of Environmental Services (DES)

- \$9.3 million recurring funds to retain and recruit an experienced workforce (DHEC Restructuring bill);
- \$5.8 million non-recurring funds and \$4.5 million recurring funds to support technology needs (DHEC Restructuring bill);
- \$1.3 million recurring funds and \$642,000 non-recurring funds to support facilities needs (DHEC Restructuring bill).

Department of Agriculture (SCDA)

- \$926,000 recurring funds and \$1 million non-recurring funds to provide food protection services (DHEC Restructuring bill);
- \$811,000 recurring funds for retention and recruitment of critical agency personnel;
- \$603,000 recurring funds for information technology improvements.

Department of Transportation (SCDOT)

• \$5 million non-recurring funds to support litter control for off-interstate roadways.

Protecting our environment for future generations. South Carolina is the most beautiful state in the country. From the Blue Ridge Mountains in the west to the Atlantic Ocean coast in the east, all our rivers, lakes, sandhills, wetlands, forests, and beaches, we're blessed to live here. The natural beauty of our state makes it the best place in the country to live, work, and raise a family. Therefore, we must protect our environment with common-sense policies and best practices recommended by scientists and experts.

One of the most significant state government restructuring acts was Act 60 of 2023, commonly called the DHEC Restructuring bill. Working with the new Department of Environmental Services (DES), the Department of Agriculture (SCDA), and the Department of Administration (Admin), this Executive Budget recommends approximately \$23.5 million in recurring and non-recurring funds to support the implementation of this legislation.

The state park system is one of our most important resources for students, adventurers, and tourists to experience. The Executive Budget recommends significant investments – \$14 million in non-recurring funds – to renovate existing state parks, develop new state parks, provide grants for park revitalization, and ensure state park roads are accessible. PRT is the lead agency for tourism marketing, and this Executive Budget recommends \$6.25 million in non-recurring funds for marketing campaigns, including funding for the historic "Lady in Black" – Darlington Raceway, which currently hosts two NASCAR races each season. North Carolina is investing heavily in its race tracks and the two NASCAR races not only have a significant economic impact, but are a source of great state pride as Darlington is one of NASCAR's most important venues.



LAW ENFORCEMENT AND PUBLIC SAFETY

FY 2024-2025 HIGHLIGHTS

- \$23 million to invest in cell phone interdiction at state correctional institutions
- \$17.8 million to increase law enforcement officer salaries
- \$13.4 million to recruit 175 additional school resource officers
- \$1.92 million to expand the state's cybersecurity capabilities
- \$566,286 to combat criminal activity associated with animal fighting gangs

AGENCY RECOMMENDATIONS

Department of Public Safety (DPS)

- \$13.4 million recurring funds for an additional 175 school resource officers (SROs). With this recommendation, and the cumulative funding provided to DPS since FY 2021-2022, there are funds to provide a state-funded SRO in every public school in South Carolina, fulfilling a commitment by this Administration;
- \$3.2 million non-recurring funds for vehicle and equipment maintenance;
- \$3 million non-recurring funds for local enforcement grants for law enforcement agencies that do not qualify for existing DPS federal grant programs;
- \$2.2 million non-recurring funds for information technology improvements and shared services with the Division of Technology Operations within the Department of Administration;
- \$1.7 million recurring funds for law enforcement salaries due to step increases;
- \$1.5 million non-recurring funds for DPS weapons transition program;
- \$902,400 recurring funds for Highway Patrol officers overtime compensation.

State Law Enforcement Department (SLED)

- \$2.7 million non-recurring funds for information technology and data privacy improvements;
- \$2 million non-recurring funds for equipment to support counter terrorism, forensics, and communications needs;

- \$1 million non-recurring funds and \$879,300 recurring funds to support the South Carolina Critical Infrastructure Cybersecurity Program (SC CIC), which provides critical services and shares cybersecurity intelligence to prevent cyber threats, incidents, or attacks that could affect the more than 90% of the state's critical infrastructure organizations;
- \$552,433 recurring funds for law enforcement salaries due to rank promotions;
- \$500,000 non-recurring funds for vehicle replacement;
- \$348,486 recurring funds and \$217,800 non-recurring funds to recruit three new SLED agents dedicated to combating criminal activity related to and associated with animal fighting gangs.

Law Enforcement Training Council

- \$620,519 non-recurring funds for security system improvements as the current system is inadequate for the South Carolina Criminal Justice Academy (SCCJA) campus;
- \$70,825 recurring funds for SCCJA instructor salaries due to step increases.

Safe communities. Public safety will always be among Governor McMaster's highest priorities. The past three budgets have seen a tremendous partnership with the General Assembly to provide tens of millions in additional funding to increase compensation for law enforcement officers in several state agencies. This Executive Budget builds upon that investment by recommending approximately \$17.8 million in new recurring funds for compensation to recruit and retain law enforcement officers at the State Law Enforcement Division (SLED), the Department of Public Safety (DPS), Probation, Parole, and Pardon Services (PPP), the Department of Corrections (SCDC), the Law Enforcement Training Council, Forestry Commission, and Department of Natural Resources (DNR).

As important as compensation is for any profession, respect for the profession is just as important. Unlike many other states, the people of South Carolina respect law enforcement. The "defund the police" movement never gained any traction in South Carolina, and many large metropolitan areas that embraced this ill-conceived policy have retreated from it as crime rates have risen in their cities. We should thank South Carolina's law enforcement officers for their dedicated public service to keep our communities safe.

However, the work to reduce crime in every corner of the state never ends. One area where the General Assembly needs to step up and help law enforcement is to pass legislation creating graduated penalties for illegal firearm possession. According to SLED, the weapon violation law rate increased 11.1% from 2021 to 2022, which was the ninth consecutive yearly increase. Among juvenile offenders, there was 44.2% increase in the weapon violation law rate from 2021 to 2022. From 2013 to 2022, the weapon violation law rate increased a staggering 106%.

Governor McMaster, a former state and federal prosecutor, has repeatedly called on the General Assembly to act and close the revolving door for repeat offenders and career criminals. Act 83 of 2023, the Bond Reform bill, although watered-down during the legislative process, was a step in the right direction. There is more work to be done to make our communities safer and keep career criminals behind bars.

Governor McMaster strongly urges the General Assembly to appropriate additional funds to increase law enforcement pay. Our state is poised for lower crime rates in the future and the time to act on crime is now. School resource officers serve a critical purpose in our schools. This budget recommends \$13.4 million in recurring funds to recruit and hire an additional 175 new SROs. We make these investments to keep our young people safe because without maintaining a safe and secure environment in our schools and communities, our students will never reach their full potential. If the General Assembly funds this recommendation, we will fulfill a promise to the public by funding an SRO in every public school in every community in South Carolina.

Animal fighting, especially dog fighting, is one of the cruelest criminal activities in our society. In September 2022, a SLED agent dedicated to combating animal fighting, working in collaboration with other law enforcement agencies, executed the "biggest takedown of a dogfighting operation in South Carolina history," according to the U.S. Attorney's office. The Executive Budget expands upon this success by recommending \$566,286 in recurring and non-recurring funds to hire three additional SLED agents dedicated to taking down more animal fighting operations in South Carolina and assisting local law enforcement agencies that investigate this type of criminal enterprise.

The South Carolina Critical Infrastructure Cybersecurity (SC CIC) Program is a SLED initiative whose mission is to provide critical services and share cybersecurity intelligence to prevent cyber threats, incidents, or attacks that could affect the more than 90% of the State's critical infrastructure organizations. SC CIC has several partnerships including the National Guard, institutions of higher education, utility providers, critical infrastructure operators, local law enforcement agencies, and local governments. SC CIC personnel are highly trained at analyzing, protecting, responding to, mitigating, and recovering from the effects and consequences of any such incidents or attacks on municipalities, counties, and private critical infrastructure to ensure the health, safety, and well-being of South Carolina's citizens and businesses. This Executive Budget recommends \$1.92 million in recurring and non-recurring funds for this important public safety initiative that is the fastest growing threat to our state and its citizens.

Department of Corrections (SCDC)

- \$15 million non-recurring funds and \$8 million recurring funds to support the agency's cell phone interdiction initiative;
- \$12 million non-recurring funds for Phase 1 of an agency-wide information technology system initiative;
- \$3.7 million non-recurring funds for security vehicles and radio replacements;
- \$955,462 recurring funds for retention and recruitment of critical agency law enforcement personnel;
- \$545,000 non-recurring funds to create a transitional care unit for inmates requiring palliative or other specialized care, and expanding the agency's K9 capacity from three to eight teams by training five new K9's.

Department of Juvenile Justice (DJJ)

- \$3 million recurring funds for retention and recruitment of critical agency personnel, specifically non-law enforcement personnel in the Community Services Division;
- \$1.5 million recurring funds for juvenile offenders for whom an in-state, community-based placement is more appropriate, or an out-of-state placement is necessary due to a lack of in-state facilities with the appropriate support systems;
- \$1.5 million non-recurring funds for increased workers' compensation costs and vehicle rotation:
- \$800,000 recurring funds for increased information technology costs.

Department of Probation, Parole, and Pardon Services (PPP)

- \$414,685 non-recurring funds for body worn cameras;
- \$45,092 recurring funds for law enforcement salaries due to step increases.

Correctional, rehabilitative, and reentry programs. In July 2023, SCDC became the first corrections agency in the nation to utilize a process, established by the Federal Communications Commission (FCC), to submit a request to permanently disable over 300 contraband phone numbers and devices detected by an FCC-certified contraband interdiction system (CIS) at Lee Correctional Institution. This Executive Budget recommends \$23 million in recurring and non-recurring funds to begin the implementation of CIS at each of the SCDC's twenty-one institutions and reduce the criminal activity that is taking place in correctional facilities because of contraband cell phones. Additionally, this Executive Budget supports the agency's request to begin Phase 1 of a multi-year information technology system program with a recommendation for \$12 million in non-recurring funds, as well as \$955,462 in recurring funds for SCDC law enforcement officers' compensation.

Judicial Department

• \$1.5 million recurring funds to support one family court law clerk in each of the state's sixteen judicial circuits.

Attorney General

• \$282,148 recurring funds to expand Internet Crimes Against Children Task Force by recruiting one additional attorney and one additional investigator.

A constitutionally-based, impartial judicial system. Currently no judicial circuit is meeting the family court benchmark of resolving 80% of family court cases within 365 calendar days. According to the Department of Social Services, access to family courts and a court's ability to process cases in a timely manner is critical to improving conditions for children in South Carolina. The addition of family court law clerks will improve the efficiency of Family Court and reduce the time in resolving cases. The law clerks will also promote consistency and provide much needed support to the Family Court bench.

Department of Labor, Licensing and Regulation (LLR)

- \$3 million non-recurring funds for a grant program for local fire departments;
- \$1 million non-recurring funds for the State Fire Marshal's office, specifically the Urban Search and Rescue (USAR) mission;
- \$503,095 non-recurring funds to meet federal grant program state financial match requirements.

Emergency Response. South Carolina Task Force 1 (SC-TF1) is an Urban Search and Rescue (USAR) team providing a coordinated response to disasters in urban environments. Emphasizing location and extrication of victims trapped in largely populated areas, the task force is capable of responding to state and national disasters including earthquakes, hurricanes, widespread tornadoes, and man-made technological and terrorist events. This Executive Budget recommends over \$1 million non-recurring funds to support SC-TF1's mission. There are four specializations:

- Search operations, including hazard assessment, physical, canine, and electronic searches;
- Rescue operations, including wood, steel, and concrete structures (reinforced and unreinforced);
- Medical treatment, including injured task force members and entrapped victims;
- Technical support for task force operations, including structural integrity assessment, HAZMAT assessment, weapons of mass destruction, and liaison with heavy equipment operators.

Additionally, the Executive Budget recommends \$3 million in non-recurring funds for a local fire department grant program to support the needs of first responders in their local communities.



VETERANS AND MILITARY COMMUNITIES

FY 2024-2025 HIGHLIGHTS

- \$81.3 million to support and invest in veterans nursing homes
- \$6.3 million to expand the State Emergency Operations Center
- \$5 million to invest in the Military Enhancement Grant Program
- \$3.3 million to invest in armory revitalization
- \$1.3 million for improvements at the M.J. "Dolly" Cooper Veterans Cemetery

AGENCY RECOMMENDATIONS

Department of Veterans' Affairs (SCDVA)

- \$49 million non-recurring funds for capital improvements to veterans nursing homes, including \$40.6 million for the state match for the future facility located in Lexington County. The remaining funds will be used to make improvements at existing veterans nursing homes with the exception of Stone Veterans Pavilion, which \$5 million in non-recurring funding has been recommended in the budget for the Department of Mental Health;
- \$25.5 million recurring funds to support the operations of four existing veterans nursing
 homes and the fifth facility under construction in Sumter County, as part of the transfer of
 veterans nursing homes operations from the Department of Mental Health to the
 Department of Veterans' Affairs as prescribed in the DHEC Restructuring bill. If the
 DHEC Restructuring bill had not been enacted, veterans nursing homes would have still
 required additional resources;
- \$5 million non-recurring funds for the Military Enhancement Grant program, which South Carolina communities with military installations can access funding to support their local bases;
- \$1.3 million non-recurring funds to construct a second committal shelter used for internment and burial services at the M.J. "Dolly" Cooper Veterans Cemetery;
- \$954,244 recurring funds to implement the recommendations of the Boston Consulting Group and contract with third party vendors to provide support for the operations of the veterans nursing homes, such as resident billing, auditing, cost reporting, and adverse incident reviews (DHEC Restructuring bill);

- \$866,392 recurring funds for retention and recruitment of critical agency personnel to provide oversight of the veterans nursing homes, as recommended by the Boston Consulting Group on the transfer of veterans nursing homes operations (DHEC Restructuring bill);
- \$182,000 non-recurring funds to expand the programming of the Military Child Education Coalition in South Carolina;
- \$169,945 non-recurring funds to contract for personnel services a service officer and a program coordinator to provide South Carolina veterans support when receiving care at the Charlie Norwood VA Medical Center in Augusta, Georgia, which is the closest VA facility for many South Carolina veterans.

Office of the Adjutant General

- \$6.3 million non-recurring funds to expand the State Emergency Operations Center (SEOC), which includes expansions of the SC National Guard's Joint Operations Center (JOC), additional office space for the South Carolina Emergency Management Division (SCEMD), and increased facility parking;
- \$3.3 million non-recurring funds for armory revitalization;
- \$275,821 recurring funds for retention and recruitment of critical agency personnel.

Veterans and Military Communities. South Carolina is a proud military state. We have more than 50,000 active duty and reserve members of the military, eight major military installations and almost 400,000 veterans who call South Carolina home. Additionally, 50% percent of all soldiers entering the Army each year come through Fort Jackson and more than 50% of Marines come through Parris Island annually.

We want South Carolina to continue to be known as the most military-friendly state in the country. In 2022, and after years of advocacy by this office, Governor McMaster signed Act 156, the Workforce Enhancement and Military Recognition Act, into law that exempts all military retiree pay from state income taxes. This tax cut represents nearly \$8 million annually that our military retirees will not pay in income taxes.

Act 60 of 2023, the DHEC Restructuring bill, transferred responsibility for the oversight and operations of the state's veterans nursing homes from the Department of Mental Health (DMH) to the Department of Veterans' Affairs (SCDVA) in two stages: all facilities except for Stone Veterans Pavilion (Stone) are the responsibility of SCDVA beginning July 1, 2024, and then responsibility for Stone is transferred on July 1, 2025.

This Executive Budget recommends \$27.3 million in recurring and \$49 million in non-recurring funds directly tied to the state's veterans nursing homes that will be the responsibility of SCDVA beginning July 1, 2024. The largest request is approximately \$40.6 million in non-recurring funds to meet the state financial match requirements to construct a new veterans nursing home in Lexington County. The remaining \$8.4 million in non-recurring funds allocated to SCDVA would be used to make repairs and renovations to existing state veterans homes located in Anderson, Cherokee, Colleton, and Florence counties. While not included in the SCDVA request, \$5 million in non-recurring funds for repairs to Stone have been recommended in this Executive Budget through DMH.

Regarding recurring funds, \$25.4 million in recurring funds are requested to support the operations of four existing veterans nursing homes (excluding Stone) and when the new facility in Sumter County opens in 2024. These operating funds would have been requested by DMH even if there had been no legislation mandating the transfer of responsibility for veterans nursing homes. Boston Consulting Group, an expert hired by the Department of Administration to assist in the transfer process, recommended additional staffing and services needed by SCDVA to provide oversight of the veterans nursing homes at a cost of \$1.8 million in recurring funds.

This Executive Budget recommends \$5 million in non-recurring funds for the Military Enhancement Grant program administered by SCDVA, which supports our communities with military installations as they promote the importance of these bases. These funds will be distributed as grants to improve the operational capability of a military installation or improve the quality of life for military families in the local community. These projects strengthen South Carolina's military installations if the federal government was to initiate a base realignment and closure (BRAC) program in the future. To honor our veterans, the Cooper Veterans Cemetery is recommended to receive \$1.3 million in non-recurring funds to construct a second committal shelter used for internment and burial services.

The Executive Budget recommends \$3.3 million in non-recurring funds to the Office of the Adjutant General for armory revitalization. The State Emergency Operations Center (SEOC) needs repairs and expansion to provide an appropriate facility to command state operations. Therefore, the Executive Budget recommends \$6.3 million in non-recurring funds to expand the SEOC, which includes expansions of the SC National Guard's Joint Operations Center (JOC), and additional office space for the South Carolina Emergency Management Division (SCEMD).

The SEOC and JOC provide a central location for the coordination of responses to emergencies and disasters affecting the state and its residents. This mission requires around-the-clock operational capability, as well as space for the Federal Emergency Management Agency (FEMA) to be on-site during a federally-declared disaster. The current facility needs additional space to coordinate the state's responses more effectively and efficiently, and to support daily recovery, mitigation, and preparedness actions.



HEALTH AND SOCIAL SERVICES

FY 2024-2025 HIGHLIGHTS

- \$94.6 million to invest in the state's Medicaid program, Healthy Connections
- \$20 million to support the public health implementation of the DHEC Restructuring bill
- \$14.3 million to enhance child welfare placement stability
- \$10 million to support a pilot project to reduce homelessness
- \$5 million to provide working families childcare scholarships

AGENCY RECOMMENDATIONS

Department of Health and Human Services (DHHS)

- \$44.7 million recurring funds to maintain access for patients to their doctors and medical professionals by increasing provider reimbursement rates;
- \$36.1 million recurring funds for Medicaid maintenance of effort;
- \$13.8 million recurring funds to maintain access for patients to behavioral health professionals by increasing provider reimbursement rates;

Department of Public Health (DPH)

- \$11.8 million non-recurring funds and \$4.2 million recurring funds to support technology needs (DHEC Restructuring bill);
- \$5 million recurring funds for retention and recruitment of critical nursing professionals;
- \$3.7 million non-recurring funds and \$347,000 recurring funds to support facilities needs (DHEC Restructuring bill);

Department of Mental Health (DMH)

- \$10 million non-recurring funds to support a pilot project to reduce homelessness through a public-private partnership to provide a comprehensive resource center and services;
- \$5 million non-recurring funds to complete upgrades and improvements at the Stone Veterans Pavilion;
- \$100,000 recurring funds for a mental health clinician stationed at the Capitol Complex.

Department of Disabilities and Special Needs (DDSN)

- \$3 million non-recurring funds for DDSN's partnership with the Greenwood Genetics Center for a research initiative studying Alzheimer's disease to be named in honor of former Governor Carroll Campbell, Jr.;
- \$2 million non-recurring funds for DDSN's partnership with the Greenwood Genetics Center for its genomic initiative to provide more personalized treatment plans for individuals with intellectual disabilities and those on the autism spectrum. This constitutes the fifth year of a five-year strategic plan to invest \$10 million in this initiative.

Department of Aging

- \$500,000 recurring funds to support caregivers who provide care to people living with Alzheimer's disease or dementia;
- \$63,450 recurring funds for retention and recruitment of critical agency personnel;

Commission for the Blind

- \$311,536 recurring funds for retention and recruitment of critical agency personnel;
- \$292,572 recurring funds to increase services for persons age 55 and older.

Public health. The delivery of health care is experiencing unprecedented change. According to industry experts in public reports, private sector employer-provided health insurance plans are likely to increase in cost by 6-7% in 2024. These increases put a pinch on family budgets and pose a risk to accessing health care due to a person's ability to afford care.

In South Carolina we're addressing access by unleashing the free market and creating more competition between providers. A great example of this is the repeal of the state's Certificate of Need (CON) program this year. As Governor McMaster wrote to the House of Representatives on May 2, 2022, "I believe that CON has become antiquated and ineffective in today's modern free marketplace, much in the same way that rotary phones are no longer practical for telecommunication purposes. CON stifles entrepreneurship, capital investment, and competition, while limiting access and creating monopolies in South Carolina's healthcare market. This practice has the practical effect of delaying access to healthcare services in rapidly growing areas of our state, it provides no incentive for capital investment in our rural counties, and it provides no relief to our citizens from rising healthcare costs."

South Carolina is not an island in the national health care ecosystem, and we must understand what is happening in health care to prepare for the future. That is why last year Governor McMaster proposed, and the General Assembly funded, a \$5 million health care agency restructuring study that must be completed by June 30, 2024. Because the recommendations of this study may have long-term ramifications, this Executive Budget makes targeted investments in health care agencies to help patients and beneficiaries today while state government leaders await the final report on the future structure of the health care delivery system.

To support Healthy Connections, the state's Medicaid program, the Executive Budget recommends approximately \$94.6 million in recurring funds. To ensure patient access to a quality network of providers, \$44.7 million in recurring funds is recommended for provider rate

increases including primary care physicians, dentists, speech, occupational, and physical therapists. Behavioral health providers would realize rate increases with an additional \$13.8 million in recurring funds allocated to DHHS. Lastly, to meet federal requirements, \$36.1 million in recurring funds is recommended for the Medicaid maintenance of effort.

Act 60 of 2023, the DHEC Restructuring bill, created the Department of Public Health (DPH). This Executive Budget recommends approximately \$20 million in recurring and non-recurring funds to support the implementation of the legislation.

Three important initiatives are recommended for funding at DMH. First, \$10 million in non-recurring funds for a public-private partnership to pilot a comprehensive resource center with wraparound services to reduce homelessness in the Columbia area. This project is based upon a model used in the Houston, Texas metropolitan area. After a dozen years of this model, Houston saw a 64% reduction in homelessness and an astounding 17% decline in 2023 alone. If this model proves successful it could be replicated in other communities in the state.

The Executive Budget recommends \$5 million in non-recurring funds to repair portions of Stone Veterans Pavilion, which must remain in operation until a new veterans nursing home is constructed in Lexington County. DMH will operate Stone Veterans Pavilion until July 1, 2025, when responsibility for the facility and its operations will transfer to the Department of Veterans' Affairs per the DHEC Restructuring bill. Lastly, the Capitol Complex is a central location that many people who are homeless, have substance abuse issues, or mental health conditions seek out for help. To aid these individuals, this Executive Budget requests \$100,000 to fund a mental health clinician onsite at the Capitol Complex.

For the seventh year in a row, this Executive Budget includes a proviso preventing taxpayer dollars from going to abortion providers like Planned Parenthood. There are a variety of agencies, clinics, and medical entities in South Carolina that receive taxpayer funding to offer important women's health and family planning services without performing abortions. South Carolinians' tax dollars must not be funneled to organizations that do not represent South Carolina values or priorities.

Department of Social Services

- \$14.35 million recurring funds to enhance placement stability for children/youth by increasing provider rates via family-like foster homes and group/congregate foster care facilities, therapeutic foster care rates, child placement services, and emergency stabilization beds;
- \$5 million non-recurring funds to support working families childcare scholarships;
- \$5 million non-recurring funds for information technology and data privacy upgrades.

Department of Children's Advocacy

- \$800,000 recurring funds for retention and recruitment of critical agency personnel in the Cass Elias McCarter Guardian ad Litem Program and Heart Gallery;
- \$85,000 recurring funds and \$82,400 non-recurring funds for information technology.

Social Services. This Executive Budget recommends over \$14 million in recurring funds to ensure compliance and implementation of the final settlement agreement associated with the *Michelle H., et.al.* This includes funds to increase provider rates for family-like foster homes and group/congregate foster care facilities, therapeutic foster care rates, child placement services, and emergency stabilization beds.

Additionally, with the oversight of the Division of Technology Operations under the Department of Administration, \$5 million in non-recurring funds is recommended to further software development to replace a 35-year-old system that verifies eligibility and delivers SNAP and TANF benefits to 630,000 individuals.

This budget recommends \$967,400 to support the Department of Children's Advocacy in holding state agencies accountable for the services provided to children and families, including the Cass Elias McCarter Guardian ad Litem Program.



GENERAL GOVERNMENT OPERATIONS & SECURE ELECTIONS

FY 2024-2025 HIGHLIGHTS

- \$1.16 billion rainy day fund an increase of \$54.3 million
- \$900.6 million for recurring tax relief
- \$107.5 million for the state health plan and no employee premium increase for the 12th consecutive year
- \$44 million to recruit and retain critical state agency personnel
- \$39.5 million for first responder income tax credits
- \$9.1 million to ensure a fair and fraud-free election in 2024

AGENCY RECOMMENDATIONS

Taxes and Rainy Day Fund

- \$800.8 million recurring funds for the Tax Relief Trust Fund;
- \$99.8 million recurring funds to decrease the individual income tax rate to 6.3%;
- \$54.3 million non-recurring funds to increase the state's rainy day fund to over \$1.2 billion, which is 10% of the general funds available in the General Appropriations Act and is the largest rainy day fund in state history;
- \$39.5 million recurring funds to implement a \$2,000 nonrefundable state income tax credit for every active-duty law enforcement officer, firefighter, first responder, and emergency medical technician employed by a public entity.

Aid to Subdivisions

• \$291.3 million recurring funds to fully fund the Local Government Fund.

Conservative budgeting. Governor McMaster has consistently advocated for conservative budgeting principles, such as lowering taxes and increasing reserve funds. This Executive Budget increases the state's rainy day fund to 10% of the general funds available in the General Appropriations Act. If the General Assembly allocates \$54.3 million in non-recurring funds, the

state's rainy day fund will be at its highest level in state history. This is prudent financial management when interest rates are at their highest level since 2001.

The state's economy continues to expand due to the hard work of South Carolina's businesses and their employees. The statutory threshold for revenue growth has been met to automatically reduce the individual income tax rate to 6.3% for tax year 2024. Additionally, this Executive Budget calls for a \$2,000 nonrefundable state income tax credit for every active-duty law enforcement officer, firefighter, first responder, and emergency medical technician employed by a public entity. These public servants put their lives on the line each day. Not only does this policy recognize the inherent risk they assume, but it can also be a recruitment tool for hard-to-staff positions in law enforcement and emergency response agencies.

Department of Administration (Admin)

- \$18.7 million recurring funds and \$17.6 million non-recurring funds to support the health care agency campus relocation initiative due to the DHEC Restructuring bill;
- \$5 million recurring funds to invest in the Division of Information Security for enhanced cybersecurity capabilities;
- \$5 million recurring funds for facilities owned and maintained by Admin, which would eliminate deferred maintenance backlogs and support operational needs in all Admin buildings for several future fiscal years;
- \$1 million non-recurring funds to invest in communications equipment to provide communications and internet connectivity services to South Carolina's state agencies, counties and citizens in the event of a natural disaster or emergency incident;
- \$200,000 non-recurring funds to study the Capitol Complex and determine if relocating power transmission lines would increase public safety and the aesthetics of the State House grounds.

Comptroller General

• \$500,000 recurring funds for retention and recruitment of critical agency personnel.

Revenue and Fiscal Affairs Office

- \$500,000 recurring funds for retention and recruitment of critical agency personnel and to implement Act 67, the Statewide Education and Workforce Act of 2023;
- \$150,000 recurring funds for information technology and data security upgrades.

Secretary of State

• \$100,000 recurring funds for retention and recruitment of critical agency personnel.

Department of Insurance

• \$325,000 recurring funds for retention and recruitment of critical agency personnel.

Providing excellent customer service. The people of South Carolina are the customers of state government, and they should receive excellent customer service. For state agencies, they too need excellent customer service. They receive it from the Department of Administration (Admin), which is led by one of the true unsung heroes in our state, Director Mrs. Marcia Adams. This Executive Budget proposes several funding increases that support the core functions of the agency.

Admin owns and maintains several state buildings. An investment of \$5 million recurring funds, when combined with the \$10 million recurring fund investment in FY 2023-2024, will allow Admin to eliminate the deferred maintenance backlog and planned capital improvements for several future fiscal years. It is fiscally prudent to allocate these funds to complete these repairs today before maintenance delays cause costs to increase, as well as eliminates the need for Admin to make multiple requests over multiple budget cycles. Governor McMaster thanks the General Assembly for providing two-thirds of this funding in FY 2023-2024 and recommends the remaining one-third in the FY 2024-2025 budget.

Cybersecurity is the fastest growing threat to state government, institutions of higher education, health care providers, and businesses. This Executive Budget recommends over \$5 million recurring funds to enhance the cybersecurity capabilities of Admin's Division of Information Security. This is a critical service provided to state agencies, which protects the citizens and the data they choose to share with state agencies when accessing services.

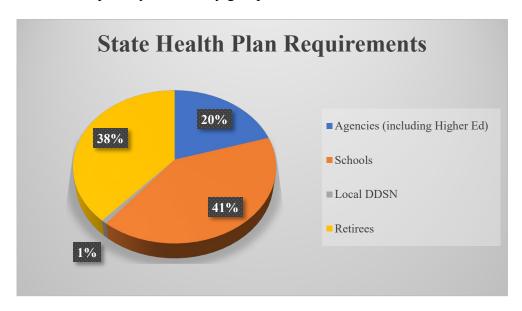
Governor McMaster was proud to appoint Mr. Brian Gaines as the state's Comptroller General on May 12, 2023. Comptroller Gaines is a true public servant who stepped up when the state needed him most in a critical role. Mr. Gaines is rebuilding the Office of the Comptroller General and the Executive Budget recommends \$500,000 recurring funds to finish this reorganization.

State Employee Recruitment and Retention

• \$44 million recurring funds to provide funding for retention and recruitment initiatives for critical agency personnel across all state agencies.

Public Employee Benefit Authority (PEBA)

• \$107.6 million recurring funds for the State Health Plan with no resulting employee premium increase, maintaining the provision of an annual wellness visit and an OBGYN annual visit with no patient cost sharing. Below is a pie chart and data table showing the share of this request by beneficiary group.



Beneficiary Group	Funding Share (\$)	Funding Share (%)
Public Schools (PK-12)	\$43.602 million	41%
Retirees	\$41.318 million	38%
State Agencies (includes	\$21.781 million	20%
Higher Education)		
Local DDSN Boards	\$854,000	<1%

Supporting state employees. This Executive Budget recommends there be no increase in employee premiums for State Health Plan participants by proposing \$107.55 million in recurring funds. This is the 12th consecutive year without an increase in the employee premium contribution for the State Health Plan. The annual wellness visit and annual OBGYN visit with no patient cost sharing will be maintained.

Governor McMaster has consistently called for the General Assembly to address the long-term solvency of the South Carolina Retirement System (SCRS). The SCRS has one of the largest unfunded liabilities in the nation at nearly \$25 billion. This includes an increase of \$236 million in its unfunded liability over the past year, according to PEBA's actuarial valuation report presented to the PEBA board on December 6, 2023. The SCRS funded ratio, a measure of the health of a defined benefit plan, was 57.9% according to the report, a level not reached since 2016 when the funded ratio was 59.5%. The report estimates the SCRS will not be fully funded

until 2039 at the earliest, if certain market assumptions come to pass including at least a 7% return on the plan's market assets.

We must maintain our commitment to South Carolina's population that relies on state retirement systems, while protecting taxpayers from bearing any additional financial burden caused by inaction or indecision. That means enacting a date-certain transition away from defined benefit pension plans to defined contribution retirement plans for new state employees.

This budget includes proviso language which will close enrollment in the SCRS to new members. A person who otherwise would have been required or eligible to become a member of SCRS and employed by the state after December 31, 2024, instead shall join the State Optional Retirement Program (State ORP) administered by PEBA. Adopting this reform will require a concerted expenditure of political willpower on behalf of the General Assembly. Yet, it pales in comparison to the cost of inaction, which threatens a much more permanent paralysis in the form of future higher taxes on the general population or significant budget cuts to important public services, in order to keep SCRS solvent for beneficiaries.

State Election Commission

- \$5.28 million non-recurring funds for grants to county election commissions;
- \$3 million non-recurring funds to increase compensation for poll workers;
- \$326,200 recurring funds for retention and recruitment of critical agency personnel;
- \$300,000 recurring funds for election integrity and security upgrades;
- \$216,977 non-recurring funds to meet federal funding match requirements of the Help America Vote Act (HAVA).

Securing a fair and fraud-free election in 2024. Voters must have confidence in the integrity of our elections if they are to have confidence in elected officials in local, state, and federal governments. The Executive Budget recommends \$9.1 million in recurring and non-recurring funds to support the State Election Commission, county election commissions, and poll workers so that the 2024 election is fair and fraud-free.

Commission on Minority Affairs

• \$250,000 recurring funds to support state-recognized Native American Tribes and Groups.

State Museum Commission

• \$292,520 recurring funds for retention and recruitment of critical agency personnel.

Department of Archives & History

- \$3 million non-recurring funds for the SC American Revolution Sestercentennial Commission for activities leading up to the United States Sestercentennial held July 4, 2026:
- \$250,000 recurring funds for shared services information technology costs.

Human Affairs Commission

• \$66,882 recurring funds for retention and recruitment of critical agency personnel.

South Carolina ETV (SCETV)

• \$1 million non-recurring funds and \$410,705 recurring funds to support statewide state government transparency initiatives, such as live streaming of state boards, commissions, and the General Assembly.

Cultural agency support. The Executive Budget proposes funding recommendations for agencies that support our shared culture, arts, and history. The 250th anniversary of the Declaration of Independence is 30 months away. This once in a lifetime event is an opportunity for the people of the United States of America to come together and recommit ourselves to the ideals of life, liberty, and the pursuit of happiness. The Executive Budget recommends \$3 million non-recurring funds for South Carolina's Sestercentennial Commission and its associated activities leading up to this historic event.

The importance of Native Americans on the history of South Carolina cannot be understated. Long before Europeans arrived on the shores of South Carolina, indigenous peoples such as the Ashepoo, Bohicket, Catawba, Combahee, Edisto, Escamacu, Etiwan, Hoya, Kiawah, Kussah, Kussoe, Mayon, Sampa, Sewee, Stalame, Stono, Touppa, Wando, Wimbee, and Witcheaugh hunted in the forests, fished in the rivers, and raised families off the land.

This Executive Budget recommends \$250,000 non-recurring funds to the Commission on Minority Affairs to support state-recognized Tribes and Groups:

- Beaver Creek Indians:
- Edisto Natchez-Kusso Tribe of South Carolina;
- Pee Dee Indian Nation of Upper South Carolina;
- Pee Dee Indian Tribe:
- Piedmont American Indian Association;
- Santee Indian Organization;
- Sumter Tribe of Cheraw Indians;
- Waccamaw Indian People;
- The Wassamasaw Tribe of Varnertown Indians;
- Chaloklowa Chickasaw Indian People;
- Eastern Cherokee, Southern Iroquois and United Tribes of South Carolina;
- Natchez Tribe of South Carolina;
- Pee Dee Indian Nation of Beaver Creek.

Ethical and transparent government. South Carolinians must trust their representatives, and the state's representatives must demonstrate they are deserving of that trust.

Along with former Attorney General Travis Medlock, Governor McMaster co-chaired the South Carolina Commission on Ethics Reform and made a series of ethics reform recommendations, some of which have been implemented, and some of which have not. Governor McMaster's continued goal is to see each ethics reform recommendation enacted. This Executive Budget proposes that anyone paid to influence decisions made by county, city, town councils, and school boards should be required to register as a lobbyist, just as they are required to do so at the state level.

Governor McMaster applauds the General Assembly for passing the most transparent and accountable budget in modern times last year. After decades of overriding the vetoes of successive governors, the leadership of the Senate and House of Representatives now provides for not only the public disclosure of the sponsors and recipients of earmarked appropriations, but they also disclose the activity, function, or project for which the earmark is intended, the public purpose served, the budget, a description of community support, and details on the identity and function of the recipient organization. To further increase transparency, these earmarks have been posted online on the official Office of the Governor website.

However, there is a better way to accomplish this transparency and accountability for the taxpayers. Governor McMaster once again asks the General Assembly to consider his proposal to create a public, merit-based competitive grants process for these types of appropriations, especially as it relates to non-governmental organizations. Administered by state agencies, funds would be made available only to entities which demonstrate required community support and missions consistent with the policy goals and outcomes intended by the General Assembly. Further, all applications and award criteria would be placed online, allowing for public scrutiny and total transparency.

Adoption of Shared Services. As the issues that face South Carolina's state government continue to evolve and require new and flexible skill sets, it makes sense to centralize as many back-office and support functions as possible across state government. The South Carolina Department of Administration, our state's central administrative agency, is best positioned to lead in the adoption of a shared service model, which is frequently used by large organizations in the private sector.

In this year's Executive Budget, we strongly urge the General Assembly to retain two provisos calling for the adoption of shared services models at the Department of Administration to support state agency needs in IT and human resources.

Numerous studies have not only shown the potential for significant cost savings through a shared services model, but also cited security concerns with "islands of computing" across numerous state agencies. Adopting a common IT infrastructure allows South Carolina to respond more quickly and effectively to emerging security threats that pose risks to all agencies. Adopting a shared IT services model will also allow the state to better leverage its overall buying power.

Many South Carolina state agencies use and purchase similar applications and products. Purchasing and managing these items through a shared model will empower the state to share costs, achieve economies of scale, and lower the cost to the taxpayer while purchasing needed IT solutions more easily. Finally, successfully adopting a shared services model will provide the Department of Administration with an opportunity to connect agencies to brokered services available through state contract, which reduces procurement timelines and offers maximum value for the state.

Adopting a shared services model to support the human resources needs of state agencies has some of the same benefits as a shared IT model. A shared services model can help the state make more data-driven staffing and salary decisions. Supporting state government-wide human

resources functions through the Department of Administration will help better evaluate agency compensation, hiring, and vacancy trends by allowing for easier comparisons across multiple state agencies.



Statewide Enterprise Strategic Objectives

This page intentionally blank.

Statewide Strategic Objectives

South Carolina government has a number of goals, priorities and key initiatives that transcend agency and other organizational boundaries. These enterprise-level strategic objectives seek to capture the core functions and responsibilities of state government into five strategic areas. They provide important input into agencies' planning processes, serve as a baseline for assessing progress on key issues and require cooperative efforts in order to affect performance in a meaningful way.

Education, Training and Human Development

• Improve educational infrastructure to elevate the levels of educational preparedness of every South Carolinian to lead a healthy and productive life, including success in a job or career and in the community.

Healthy and Safe Families

• Enhance public well-being by delivering efficient and cost-effective public health and support services.

Maintaining Safety, Integrity and Security

• Protect the safety, integrity and security of statewide public resources, infrastructure and citizens including timely response to emergencies and disasters.

Public Infrastructure and Economic Development

• Build a world-class and safe public infrastructure to enhance the quality of life of our citizens and to promote the state in global competiveness as a location for business, investment, talent, innovation and visitors.

Government and Citizens

• Deliver a government that serves the needs of South Carolinians and achieves interagency collaboration to deliver highly effective, efficient and innovative programs.

Note:

Copies of each agency's Accountability Report and Strategic Plan may be found at: https://admin.sc.gov/services/budget/agency-accountability-reports

This page intentionally blank.



Financial Overview

Financial Overview

GENERAL FUND – RECURRING		
SOURCES:		
Sales and Use Tax	\$	4,788,504,000
Individual Income Tax		6,052,487,000
Corporate Income Tax		762,083,000
Other Recurring Sources		1,470,849,000
		13,073,923,000
Less: Income Tax Revenues Credited to the Tax Relief Trust Fund (§11-11-150)	<u> </u>	(800,815,175)
Net General Fund Revenues	\$	12,273,107,825
HODG		
USES:		
General Fund Appropriations	\$	12,273,107,825
GENERAL FUND – NONRECURRING		
SOURCES:	-	
FY2022-23 Contingency Reserve Fund		57,879,811
FY2023-24 Litigation Recovery		1,193,087
FY2023-24 COVID-19 Response Reserve Fund	\$	74,500,000
FY2023-24 Projected General Fund Surplus		448,122,259
FY2023-24 Excess Statewide Employee Benefits	\$	7,674,703
FY2023-24 Excess Debt Service		5,151,700
	\$	594,521,560
USES:	Ψ	371,321,300
Transfer to General Reserve Fund	\$	78,621,353
Nonrecurring Approprations		515,900,207
Nonecaring Approprations	\$	594,521,560
SOURCES: CAPITAL RESERVE FUND		
SOURCES.		
Capital Reserve Fund	\$	390,131,763
USES:		
Capital Reserve Fund Appropriations	\$	390,131,763
EDUCATION IMPROVEMENT ACT		
SOURCES:		
Education Improvement Act Sales Tax	\$	1,253,231,000
USES:		
		1 252 221 000
EIA Appropriations		1,253,231,000
EDUCATION LOTTERY EXPENDITURE ACCOUNTSOURCES:	T	
Lottery Proceeds		507,200,000
Investment Earnings		7,000,000
Unclaimed Prizes		20,000,000
Undesignated Fund Balance / FY2023-24 Estimated Revenue Surplus		26,465,452
<u></u>	Total: \$	560,665,452
USES:		
Lottory Ampropriations	ď	560 665 450
Lottery Appropriations	\$	560,665,452

STATEMENT OF REVENUES ESTIMATE OF GENERAL, SCHOOL, TRANSPORTATION, EDUCATION IMPROVEMENT ACT AND EDUCATION LOTTERY REVENUES FISCAL YEAR 2024-25

General Fund Revenues:	Appropriations Act FY 2023-24	Board of Economic Advisors Estimate FY 2024-25 November 16, 2023	Governor's Estimate FY 2024-25
Sales and Use Tax	\$ 4,504,576,000	\$ 4,788,504,000	\$ 4,788,504,000
Individual Income Tax.	5,826,539,000	6,192,739,000	6,052,487,000
Corporate Income Tax	762,083,000	762,083,000	762,083,000
Insurance Taxes	352,379,000	410,636,000	410,636,000
Admissions Tax	38,729,000	44,315,000	44,315,000
Alcoholic Liquor Tax	110,143,000	123,253,000	123,253,000
Bank Tax	63,187,000	80,454,000	80,454,000
Beer and Wine Tax	117,630,000	113,739,000	113,739,000
Business Filing Fees	12,315,000	12,203,000	12,203,000
Circuit & Family Court Fines.	4,992,000	6,191,000	6,191,000
Corporation License Tax	173,120,000	180,218,000	180,218,000
Documentary Tax	118,042,000	102,380,000	102,380,000
Earned on Investments	200,000,000	220,000,000	220,000,000
Indirect Cost Recoveries.	20,212,000	17,984,000	17,984,000
Motor Vehicle Licenses	11,836,000	11,472,000	11,472,000
Nursing Home Licenses/Fees.	3,092,000	3,000,000	3,000,000
Parole & Probation Supervision Fees.	3,393,000	3,393,000	3,393,000
Private Car Lines Tax	6,616,000	6,278,000	6,278,000
Public Service Authority	17,807,000	17,807,000	17,807,000
Purchase Card Rebates.	3,940,000	4,034,000	4,034,000
Record Search Fees.	4,461,000	4,461,000	4,461,000
Savings & Loan Association Tax	1,223,000	1,215,000	1,215,000
~			, ,
Security Dealer Fees	32,782,000	37,904,000	37,904,000
Tobacco Tax	29,070,000	27,477,000	27,477,000
Unclaimed Property Fund Transfer	15,000,000	15,000,000	15,000,000
Workers' Compensation Insurance Tax	10,138,000	11,758,000	11,758,000
Other Source Revenues	15,383,000	15,677,000	15,677,000
Subtotal	12,458,688,000	13,214,175,000	13,073,923,000
Less:	(705.042.722)	(900 915 175)	(000 015 175)
Transfer to Tax Relief Trust Fund (§11-11-150)	(795,942,732)	(800,815,175)	(800,815,175)
Revenue transferred to Nonrecurring Appropriations	(26,277,259)	-	-
Total General Fund Revenues	11,636,468,009	12,413,359,825	12,273,107,825
Education Improvement Act Fund Revenues	1,177,370,000	1,253,231,000	1,253,231,000
Estimated FY2021-22 EIA Surplus	86,652,300	=	_
Estimated FY2022-23 EIA Surplus.	207,072,000	_	-
Estimated FY2023-24 EIA Surplus	207,072,000	55,320,000	_
Total Education Improvement Act Fund Revenues	1,471,094,300	1,308,551,000	1,253,231,000
Transportation Fund Revenues	2,565,514,333	-	2,614,786,203
Education Lottery Account Revenues	533,000,000	534,200,000	534,200,000
FY2021-22 Projected Surplus Lottery Proceeds	26,142,985	-	_
FY2022-23 Projected Surplus Lottery Proceeds	49,500,000	18,365,452	18,365,452
FY2023-24 Projected Surplus Lottery Proceeds	-	8,100,000	8,100,000
Total Education Lottery Account Revenues	608,642,985	560,665,452	560,665,452
Total Estimated Revenues (§11-11-410)	\$ 17,077,662,359	\$ 15,083,391,452	\$ 17,502,605,655

This page intentionally blank.



EIA, Lottery, CRF, and Nonrecurring Recommendations

EDUCATION IMPROVEMENT ACT		FY 2023-24 H.4300	E	FY 2024-25 executive Budget	Executive Budget Notes
A. STANDARDS, TEACHING, LEARNING, ACCOUNTABILITY					
1. Student Learning	Φ.	700 107 424	ø	700 106 424	
State Aid to Classrooms Industry Certifications/Credentials	\$	709,106,434 3,000,000	\$	709,106,434 3.000,000	
Adult Education	\$	17,073,736	\$	17,073,736	
Arts Curricula	\$	1,487,571	\$	1,487,571	
Career & Technology Education	\$	29,572,135	\$	29,572,135	
Computer Science Cert and Prof Learning	\$	3,000,000	\$	3,000,000	
Summer Reading Camps	\$	7,500,000	\$	7,500,000	
Reading Coaches	\$	9,922,556	\$	9,922,556	
Robotics Curriculum			\$	-	
EEDA	\$	8,413,832	\$	8,413,832	
Subtotal:	\$	789,076,264	\$	789,076,264	
2. Student Testing	Φ.	27.561.400	Φ.	27.561.400	
Assessment/Testing	\$	27,561,400		27,561,400	
Subtotal:	\$	27,561,400	\$	27,561,400	
3. Curriculum & Standards					
Classified Positions	\$	126,232	\$	126,232	
Other Personal Service	\$	4,736	\$	4,736	
Other Operating Expenses	\$	41,987	\$	41,987	
Reading	\$	3,271,026		3,271,026	
Math Resources and Support	\$	1,500,000	\$	11,500,000	1
Instructional Materials	\$	20,922,839	\$	35,922,839	2
Subtotal:	\$	25,866,820		50,866,820	
4. Assistance, Intervention, & Reward					
EAA Technical Assistance	\$	23,801,301	\$	23,801,301	
PowerSchool/Data Collection	\$	7,500,000	\$	7,500,000	
School Value Added Instrument	\$	1,400,000	\$	1,400,000	
Subtotal:	\$	32,701,301	\$	32,701,301	
B. Early Childhood	1 .				
Alloc EIA - 4 YR Early Childhood	\$	11,513,846	\$	8,513,846	3
CERDEP - SCDE	\$	63,465,168	\$	80,649,168	3
Early Literacy Training	Φ.	2 200 000	\$	2,975,000	4
Intensive Developmental Education & Therapy Subtotal:	\$	3,300,000	\$ \$	3,300,000	
Subtotal:	Þ	78,279,014	Þ	95,438,014	
C. TEACHER QUALITY 1. Retention & Reward					
Teacher of the Year Award	\$	155,000		155,000	
Teacher Quality Commission	\$	372,724	\$	372,724	_
Teacher Supplies	\$	17,755,350	\$	20,455,350	5
National Board Certification	\$	44,500,000	\$	34,500,000	6
Career Ladder Teacher Strategic Compensation Program			\$	10,000,000	7
TeachSC	Ф.	0.740.202	\$	727,650	8
Rural Teacher Recruitment	2	9,748,392	\$	9,748,392	0
Critical Needs Supplements	¢	72 521 466	\$ \$	15,000,000	9
Subtotal:	Þ	72,531,466	Þ	90,959,116	
2. Professional Development					
Professional Development	\$	2,771,758	\$	2,771,758	
ADEPT	\$	873,909	\$	873,909	
Subtotal:	<u> </u>	3,645,667		3,645,667	
Shototu.	Ψ	3,013,007	Ψ	3,013,007	
D. LEADERSHIP					
Classified Positions	\$	6,058,244	\$	6,058,244	
Other Personal Service	\$	84,700	\$	84,700	
Other Operating Expenses	\$	3,648,123	\$	3,648,123	
Technology	\$	12,271,826	\$	12,271,826	
Subtotal:	\$	22,062,893	\$	22,062,893	

EDUCATION IMPROVEMENT ACT		FY 2023-24 H.4300	E	FY 2024-25 Executive Budget	Executive Budget Notes
E. EIA EMPLOYER CONTRIBUTIONS					
Employer Contributions	\$	1,397,821	\$	1,397,821	
Subtotal:	\$	1,397,821	\$	1,397,821	
F. PARTNERSHIPS					
2. Other Agencies & Entities					
Literacy and Distance Learning (P360)	\$	415,000	\$	415,000	
Reach Out and Read (A850)	\$	1,000,000	\$	1,000,000	
S.C. Youth Challenge Academy (E240)	\$	1,000,000	\$	1,000,000	
Arts Education Programs (H910)	\$	1,170,000	\$	1,170,000	
Education Oversight Committee (A850)	\$	1,793,242	\$	2,187,264	10
Science PLUS (A850)	\$	563,406	\$	563,406	
STEM Centers SC (H120)	\$	2,000,000	\$	2,000,000	
Teach for America South Carolina (A850)	\$	2,000,000	\$	2,000,000	
Gov. School for Arts & Humanities (H640)	\$	1,983,606	\$	2,134,593	Special schools salary increase
Wil Lou Gray Opp. School (H710) School for Deaf & Blind (H750)	\$	830,387	\$	886,316	Special schools salary increase
Dept. of Disabilities & Special Needs (J160)	\$	8,685,797 408,653	\$	9,045,268 408,653	Special schools salary increase
S.C. Council on Economic Education (H270)	\$	300,000	\$	300,000	
John de la Howe School (L120)	\$	568,641	\$	661,030	Special schools salary increase
Clemson Agriculture Education Teachers (P200)	\$	1,482,523	\$	1,718,148	Special schools salary increase
Center for Educational Partnerships (H270)	\$	715,933	\$	715,933	Special schools satury increase
Centers of Excellence (H030)	\$	1,137,526	\$	1,137,526	
Teacher Recruit Program (H030)	\$	4,243,527	\$	4,243,527	
Teacher Loan Program (E160)	\$	5,089,881	\$	5,089,881	
BabyNet Autism Therapy (J020)	\$	3,926,408	\$	3,926,408	
Call Me Mister (H120)	\$	500,000	\$	500,000	
Regional Education Centers (R600)	\$	2,452,000	\$	2,452,000	
Family Connection S.C. (H630)	\$	300,000	\$	300,000	
Gov. School for Math & Science (H650)	\$	1,630,082	\$	1,825,937	Special schools salary increase
Center for Educ. Recruit, Reten., & Adv. (CERRA) (H470)	\$	2,031,680	\$	2,231,680	11
Transform SC (A850)	\$	400,000	\$	400,000	
SDE Grants Committee	\$	2,004,313	\$	6,778,627	12
Dept. of Juvenile Justice (N120)	\$	2,600,000	\$	2,600,000	
Dept. of Corrections (N040)	\$	125,000	\$	125,000	
SC Teacher (H270)	\$	1,000,000	\$	1,500,000	13
Project Read	\$	100,000	\$	100,000	
Save the Children (A850)	\$	1,000,000	\$	1,000,000	
HYPE	\$	750,000	\$	750,000	
The Continuum	\$	2,500,000	\$	2,500,000	
Jobs for America's Graduates (H590)	\$	2,000,000	\$	3,000,000	14
South Carolina Advanced Placement Partnership			\$	-	
School Building Safety Mapping	\$	2 500 000	\$	2 105 079	10
Education Data Dashboard (A850) Carolina Collaborative for Alternative Preparation (H270)	3	3,500,000	\$	3,105,978	10
Subtotal:	¢	62,207,605	\$	450,000 7 0,222,175	13
Subiolui:	Ą	02,207,003	Ą	/0,222,1/3	
G. TRANSPORTATION					
Other Operating	\$	22,032,195	\$	22,032,195	
Subtotal:		22,032,195		22,032,195	
	-		7		
I. FIRST STEPS TO SCHOOL READINESS					
Classified Positions	\$	2,179,885	\$	2,383,451	15
Unclassified Positions	\$	121,540	\$	121,540	
Other Personal Services	\$	150,000	\$	150,000	
Other Operating	\$	1,906,225	\$	1,906,225	
County Partnerships	\$	14,435,228	\$	14,435,228	
CERDEP	\$	19,983,799	\$	26,881,490	3
READY			\$	- 7	
Employer Contributions	\$	1,230,877	\$	1,389,400	15
Subtotal:	\$	40,007,554	\$	47,267,334	

EDUCATION IMPROVEMENT ACT		FY 2023-24 H.4300	E	FY 2024-25 executive Budget		
K. EIA NON-RECURRING						
SDE - Grants Committee	\$	16,500,000	\$	-		
Instructional Materials	\$	30,000,000	\$	-		
Carolina Collaborative for Alternative Preparation (H270)	\$	450,000	\$	-		
SC-Teacher (H270)	\$	1,500,000	\$	-		
SC-Teacher Working Conditions Survey (H270)	\$	500,000	\$	-		
High Intensity Tutoring	\$	15,000,000	\$	-		
School Bus Lease/Purchase	\$	20,631,000	\$	-		
Capital Funding for Schools	\$	120,000,000	\$	-		
Literacy Instruction Program	\$	39,000,000	\$	-		
ESA Trust Fund - Startup Admin	\$	2,073,300	\$	-		
Instructional Support for Districts (LMS, LOR, and AMS)	\$	10,240,000	\$	-		
Artificial Intelligence	\$	3,000,000	\$	-		
K12 Concussion Protocol (VETOED)	\$	400,000	\$	-		
SC Academic Tutorial Services (VETOED)	\$	300,000	\$	-		
First South Carolina (SC First Lego League)	\$	150,000	\$	-		
Due West Robotics	\$	200,000	\$	-		
Laurens Co. School District 55 and 56 CATE Center	\$	2,500,000	\$	-		
The Next IT Girl	\$	300,000	\$	-		
Teachers Up & Kids Club	\$	500,000	\$	-		
Reading Partners	\$	500,000	\$	-		
The Bridge Tech	\$	75,000	\$	-		
Union County School District - Leader in Me	\$	47,000	\$	-		
Subtotal	\$	263,866,300	\$	-		
TOTAL:	\$	1,441,236,300	\$	1,253,231,000		
Available FV 2023-24 FIA	Available FY 2023-24 EIA Revenue (Recurring):					
	Available FY 2023-24 EIA Revenue (Non-Recurring):					
	,	Y 2024-25 EIA:		263,866,300 1,253,231,000		
Avana	Available F1 2024-25 E18					

1

As requested by the South Carolina Department of Education (SCDE) and recommended by the Education Oversight Committee (EOC), funds will implement the Palmetto Math Project for numeracy specialists, high-quality instructional materials, professional learning and high-dose tutoring in elementary and middle schools with one-half or more of 5th or 8th grade students scoring at lowest achievement level on state summative mathematics assessment.

Surplus / (Deficit): \$

Executive Budget Notes

- 2 SCDE requested an increase of \$30 million in recurring funds for instructional materials for cursive writing, social studies and science.
- Funds (\$3.0 million) are transferred from the half-day 4K program to the full-day 4K program because three additional districts are participating in the full-day 4K program. The remaining increase for SCDE and the Office of First Steps to School Readiness for full-day 4K program is due to student enrollment increases in both public schools and private providers.
- As recommended by the EOC, funds will train public school teachers in LETRS (Language Essentials for Teachers of Reading and Spelling) and train staff at Office of First Steps who, in turn, will train private providers.
- As recommended by the EOC, funds will increase from \$350 to \$400 the amount allocated per teacher for supplies.
- 6 Decrease is due to a decline in the number of National Board certified teachers who are eligible for the supplement.
- 7 As requested by SCDE and recommended by the EOC, funds will be used to create a career ladder for teachers.
- As requested by SCDE and recommended by the EOC, funds will be used to continue the one-stop-shop digital platform to identify, cultivate and support aspiring teachers. The partnership was originally funded by SCDE with federal Elementary and Secondary School Emergency Relief (ESSER)
- As requested by SCDE, funds will be used to pay supplements to classroom teachers who teach in critical need subject areas or critical need geographic areas.
- 10 At the request of the EOC, funds appropriated for the Education Data Dashboard are transferred to agency operations for the cost of personnel who maintain and update the dashboard.
- 11 As recommended by EOC, funds will support development of an online job board to recruit educators nationwide.
- 12 These funds partially annualize non-recurring EIA appropriations in the FY2023-24 appropriation act.
- These funds annualize non-recurring EIA appropriations in the FY2023-24 appropriation act.
- These funds will expand the number of high schools participating in the Jobs for America's Graduate (JAG) Program from 33 to 50 with the long-term goal to have the program in 100 high schools.
- As requested by the Office of First Steps to School Readiness, funds will be used for mandated salary, health insurance, and retirement increases.

EDUCATION LOTTERY ACCOUNT

Certified Net Lottery Proceeds, Investment Earnings, Certified Surplus and Fund Balance	
(1) Commission on Higher Education - LIFE Scholarships (Chapter 149, Title 59)	\$ 210,341,233
(2) Commission on Higher Education - HOPE Scholarships (Section 59-150-370)	\$ 12,113,310
(3) Commission on Higher Education - Palmetto Fellows Scholarships (Section 59-104-20)	\$ 63,259,863
(4) Commission on Higher Education and State Board for Technical and Comprehensive Education - Tuition Assistance	\$ 51,100,000
(5) Commission on Higher Education - Need-Based Grants	\$ 80,000,000
(6) Higher Education Tuition Grant Commission - Tuition Grants	\$ 20,000,000
(7) Commission on Higher Education - National Guard Tuition Repayment Program (Section 59-111-75)	\$ 6,200,000
(8) State Board for Technical and Comprehensive Education - SC WINS	\$ 75,100,000
(9) South Carolina State University	\$ 2,500,000
(10) State Board for Technical and Comprehensive Education - ReadySC	\$ 5,000,000
(11) Commission on Higher Education - Nursing Initative	\$ 10,000,000
(12) Commission on Higher Education - College Transition Program Scholarships	\$ 3,551,046
(13) Commission on Higher Education - PASCAL	\$ 1,500,000
Subtotal:	\$ 540,665,452
Unclaimed Prizes	
(1) State Board for Technical and Comprehensive Education - SC WINS	\$ 19,900,000
(2) Department of Alcohol and Other Drug Abuse Services - Gambling Addiction Services	\$ 100,000
Subtotal:	\$ 20,000,000
Total:	\$ 560,665,452

Sect.	CAPITAL RESERVE FUND Agency/Item		Amount
13	The Citadel		
13	Maintenance, Renovation, and Replacement	\$	3,000,000
	Maintenance, renovation, and replacement	Ψ	3,000,000
14	Clemson University		
	College of Veterinary Medicine	\$	70,000,000
15	Humanita of Charleston		
13	University of Charleston Maintenance, Renovation, and Replacement	\$	3,000,000
	Traintenance, renovation, and replacement	Ψ	3,000,000
16	Coastal Carolina University		
	Maintenance, Renovation, and Replacement	\$	3,000,000
17	E		
17	Francis Marion University Maintenance, Renovation, and Replacement	\$	3,000,000
	Maintenance, Renovation, and Replacement	Ψ	3,000,000
18	Lander University		
	Maintenance, Renovation, and Replacement	\$	3,000,000
40			
19	South Carolina State University Maintenance, Renovation, and Replacement	\$	3,000,000
	Maintenance, Renovation, and Replacement	J)	3,000,000
20A	University of South Carolina - Columbia		
	Health Sciences Campus	\$	35,000,000
	Center for Civil Rights History and Research	\$	1,000,000
20B	University of South Carolina - Aiken		
200	Maintenance, Renovation, and Replacement	\$	3,000,000
		7	
20 C	University of South Carolina - Upstate		
	Maintenance, Renovation, and Replacement	\$	3,000,000
20D	University of South Carolina - Beaufort		
200	Maintenance, Renovation, and Replacement	\$	3,000,000
	Transcription of the control of the	Ψ	2,000,000
20E	University of South Carolina - Lancaster		
	Maintenance, Renovation, and Replacement	\$	1,000,000
200	Hairanita of Carth Caralina Callabatabia		
20 F	University of South Carolina - Salkehatchie Maintenance, Renovation, and Replacement	\$	1,000,000
	intimenance, renovation, and replacement	Ψ	1,000,000
20G	University of South Carolina - Sumter		
	Maintenance, Renovation, and Replacement	\$	1,000,000
2017	H. C. C. A. C. P. H. L.		
20H	University of South Carolina - Union Maintenance, Renovation, and Replacement	\$	1,000,000
	maniculance, renovation, and replacement	Ф	1,000,000
21	Winthrop University		
	Maintenance, Renovation, and Replacement	\$	3,000,000
23	Medical University of South Carolina Campus Resiliency	•	34,000,000
	Campus Resiliency	\$	37,000,000

	CAPITAL RESERVE FUND	
Sect.	Agency/Item	Amount
25	State Board for Technical and Comprehensive Education	
	Maintenance, Renovation, and Replacement	\$ 10,000,000
	EV Training Institutes	\$ 50,000,000
35	Department of Mental Health	
	Stone VA Nursing Home	\$ 2,083,323
87	Division of Aeronautics	
	Statewide Airport System	\$ 50,000,000
88	State Ports Authority	
	North Charleston Economic Development Land Acquisition	\$ 55,000,000
101	Department of Veteran's Affairs	
	Veteran Homes - Capital Improvements	\$ 49,048,440
	Capital Reserve Fund Total:	\$ 390,131,763

	Non-Recurring Funds		
Sect.	Agency/Item		Amount
1	State Department of Education		
	School Mapping \$;	5,000,000
	High-Quality Instructional Materials \$		100,000,000
	Bus Driver Retention Bonus \$		10,582,500
	School Facilities Safety Upgrades \$		20,000,000
	School Buses \$		12,000,000
	Education Scholarship Trust Fund)	30,000,000
4	Education Oversight		
	Higher Education Study \$,	3,000,000
5	Wil Lou Gray Opportunity School		
	Security Service \$	1	350,000
6	School For The Deaf And The Blind		
	Campus Wide HVAC \$,	1,500,000
	Campus Wide Improvements \$		1,400,000
	Bus and Fleet vehicle purchase \$)	1,000,000
	Bus Awnings/Covered Walkway \$)	340,000
7	Governor's School for Agriculture at John De La Howe		
	School bus, tractor, and hay baler \$		300,000
	School bus, tractor, and hay bater	'	300,000
8	Educational Television Commission		
	Deferred Maintenance - HVAC \$)	10,000,000
	SCETV Statewide Transparency Services \$		1,000,000
11	Commission On Higher Education		
	Savannah River National Lab \$)	20,000,000
17	Francis Marion University		
	Francis Marion Trail \$;	200,000
20A	University Of South Carolina		
	Anne Frank Center		500,000
26	Department of Archives & History		
	SC American Revolution Sestercentennial Commission \$	}	3,000,000
31	Department of Public Health		
	Fiscal Impact of Restructuring - IT \$		11,762,458
	Fiscal Impact of Restructuring - Facilities \$	ı	3,737,000
35	Department Of Mental Health		
	Stone VA Nursing Home \$,	2,916,677
	Project Hope \$		10,000,000
			10,000,000
36	Department of Disabilities & Special Needs		2.000.000
	South Carolina Genomic Medicine Initiative at Greenwood Genetic Center \$ 160 - 110		2,000,000
	Greenwood Genetic Center - Carroll Campbell Project \$)	3,000,000

	Non-Recurring Funds		
Sect.	Agency/Item		Amount
38	Department Of Social Services		
	Economic Services System Application Modernization (ESSAM) – DDI Phase	\$	5,000,000
	Children's Trust	<u>\$</u>	500,000
	Childcare Scholarships for Working Families	<u>\$</u>	5,000,000
	omitwee continue for a continue for	Ψ	2,000,000
41	Department of Children's Advocacy		
	Workstations and equipment	\$	82,400
		\$	
43	Forestry Commission		
	Forest Inventory & Analysis Vehicle and Supplies	\$	300,000
44	Department of Agriculture		1.046.000
	Food Protection	\$	1,046,000
46	South Carolina State University - Public Service Activities		
10	Business Development Training and Assistance	\$	525,000
	Danielo Da Vierpinent Timming with Tibolowine	Ψ	020,000
47	Department of Natural Resources		
	Agency Equipment	\$	2,000,000
	Habitat Protection and Land Conservation	\$	6,000,000
	Body Worn Cameras	\$	1,344,488
	Technology Equipment	\$	1,410,075
	Law Enforcement Boat Rotation	\$	1,055,250
40	December 1 of December 2 of Transferred		
49	Department of Parks, Recreation & Tourism Parks Revitalization Grants	Φ.	2 000 000
	Myrtle Beach Downtown Revitalization	<u> </u>	3,000,000
	Existing State Park Renovations	\$ 	5,000,000
	Sports Marketing Program	<u> </u>	5,000,000
	Road Paving	<u> </u>	1,000,000
	New Park Property Development	<u> </u>	5,000,000
	Beach Renourishment Grants	\$	7,000,000
	Statewide Marketing	<u>\$</u>	1,000,000
	Undiscovered SC Grant Program	\$	250,000
		*	
50	Department of Commerce		
	Closing Fund	\$	20,000,000
	North Charleston Manufacturing Expansion	\$	4,000,000
	Economic Development Campaign	\$	3,000,000
	Repay Intra-agency Loan	\$	5,000,000
	LocateSC	\$	7,000,000
	SCRC Assessment	\$	125,000
	SC Nexus	\$	10,000,000
5 2	Consouration Doub		
53	Conservation Bank Conservation Grant Funding	\$	10,000,000
	Conservation Orant I unumg	J)	10,000,000
54	Rural Infrastructure Authority		
	Water Quality Revolving Loan Fund Match	\$	5,700,000
54	Department of Environmental Services		
	Fiscal Impact of Restructuring- IT Needs	\$	5,793,448
	Fiscal Impact of Restructuring - Facilities	\$	642,000

Sect. State Law Enforcement Division IT - Operating Agency Operating Animal Fighting Agents Equipment SC CIC Vehicles	\$ \$ \$ \$ \$ \$ \$ \$	2,736,800 2,000,000 217,800 1,047,000 500,000 1,502,311 2,200,000 3,246,906
IT – Operating Agency Operating Animal Fighting Agents Equipment SC CIC Vehicles 63 Department of Public Safety DPS Weapon Transition IT Requests & IT Shared Services Vehicle Maintenance & Equipment Local Law Enforcement Grants	\$ \$ \$ \$ \$ \$	2,000,000 217,800 1,047,000 500,000 1,502,311 2,200,000 3,246,906
IT – Operating Agency Operating Animal Fighting Agents Equipment SC CIC Vehicles 63 Department of Public Safety DPS Weapon Transition IT Requests & IT Shared Services Vehicle Maintenance & Equipment Local Law Enforcement Grants	\$ \$ \$ \$ \$ \$	2,000,000 217,800 1,047,000 500,000 1,502,311 2,200,000 3,246,906
Agency Operating Animal Fighting Agents Equipment SC CIC Vehicles 63 Department of Public Safety DPS Weapon Transition IT Requests & IT Shared Services Vehicle Maintenance & Equipment Local Law Enforcement Grants	\$ \$ \$ \$ \$ \$	2,000,000 217,800 1,047,000 500,000 1,502,311 2,200,000 3,246,906
Animal Fighting Agents Equipment SC CIC Vehicles 63 Department of Public Safety DPS Weapon Transition IT Requests & IT Shared Services Vehicle Maintenance & Equipment Local Law Enforcement Grants	\$ \$ \$ \$ \$ \$	217,800 1,047,000 500,000 1,502,311 2,200,000 3,246,906
SC CIC Vehicles 63 Department of Public Safety DPS Weapon Transition IT Requests & IT Shared Services Vehicle Maintenance & Equipment Local Law Enforcement Grants	\$ \$ \$ \$ \$	1,047,000 500,000 1,502,311 2,200,000 3,246,906
DPS Weapon Transition IT Requests & IT Shared Services Vehicle Maintenance & Equipment Local Law Enforcement Grants	\$ \$ \$	1,502,311 2,200,000 3,246,906
DPS Weapon Transition IT Requests & IT Shared Services Vehicle Maintenance & Equipment Local Law Enforcement Grants	\$ \$	2,200,000 3,246,906
DPS Weapon Transition IT Requests & IT Shared Services Vehicle Maintenance & Equipment Local Law Enforcement Grants	\$ \$	2,200,000 3,246,906
Vehicle Maintenance & Equipment Local Law Enforcement Grants	\$	3,246,906
Local Law Enforcement Grants		
	\$	
64 Law Enforcement Training Council		3,000,000
Security Camera System Installation	\$	620,519
65 Department Of Corrections		
Cell Phone Interdiction Non-Recurring	\$	15,000,000
Transitional Care Unit and K9 Unit	\$	545,000
Agency Wide IT Upgrades and Modernization-Phase One	\$	12,000,000
Security Equipment	\$	3,710,000
66 Department of Probation, Parole and Pardon Services		
Body Worn Cameras-Contract Renewals	\$	414,685
67 Department Of Juvenile Justice		
Insurance and Vehicle Rotation	\$	1,500,000
81 Department of Labor, Licensing & Regulation		
Local Fire Department Grants	\$	3,000,000
Matching Funds for Grants	\$	503,095
Office of State Fire Marshal - Operational Expenses	\$	1,054,333
82 Department of Motor Vehicles		
SCDMV IT System Modernization	\$	6,000,000
84 Department of Transportation		
Litter: Off-Interstate	\$	5,000,000
87 Division of Aeronautics		
Aircraft Refueling Truck	\$	300,000
92D Office of Resilience		
Strategic Land Preservation	\$	10,000,000
Disaster Relief and Resilience Reserve Fund Increase	\$	10,000,000
93 Department of Administration		
Bull St. Relocation - Health Complex	\$	17,551,198
South Carolina Department of Administration Emergency Services	\$	1,000,000
Statehouse Grounds Study	\$	200,000
100 Adjutant General		
SCEMD – State EOC Expansion	\$	6,251,000
Armory Revitalization	\$	3,300,000

	Non-Recurring Funds	
Sect.	Agency/Item	Amount
101	Veterans' Affairs	
	MJ "Dolly" Cooper State Veterans' Cemetery Committal Shelter II	\$ 1,280,000
	Military Enhancement Fund	\$ 5,000,000
	GA VA Medical Center Staffing Contract	\$ 169,945
	Military Child Education Coalition	\$ 182,000
102	Election Commission	
	State Matching Funds for 2023 HAVA Grant	\$ 216,977
	Election Grant program	\$ 5,288,342
	Poll Worker Pay Increase	\$ 3,000,000
107	Reserve Funds	
	General Reserve Fund	\$ 78,621,353
	Non-Recurring Funds Total:	\$ 594,521,560

This page intentionally blank.



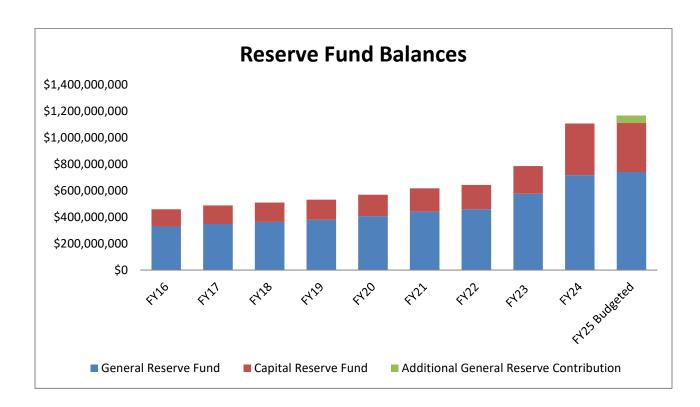
Reserve Funds & Debt

Reserve Funds

Act 238 of 2022 placed two Constitutional Amendments on the ballot in November 2022 regarding the General Reserve Fund and the Capital Reserve Fund (CRF). Voters approved the amendments which increase the reserve fund contribution requirements.

Previously, the General Reserve Fund was required to be 5% of the revenues of the most recently completed fiscal year. Beginning in FY24, the General Reserve Fund contribution will be raised by one half percent annually until it reaches 7%. The half percent increase is contingent on General Fund revenues growing by 5% each year. For FY 2024-25, 6.0% of revenues is \$739,567,764. The Executive Budget fully funds this amount for FY 2024-25 and sets aside an additional \$54,295,155 for the General Reserve Fund.

The Capital Reserve Fund (CRF) is a recurring appropriation that previously had to equal 2% of General Fund revenue. Act 238 of 2022 increased the mandatory percentage to 3%. If a year-end deficit is forecast, the CRF is reduced to the extent necessary before mandating operating reductions. If no year-end deficit is projected, the CRF may be appropriated in separate legislation for capital improvements or nonrecurring projects. For FY 2024-25, \$369,783,882 is set aside for the Capital Reserve Fund in the Executive Budget per the statutory funding level.



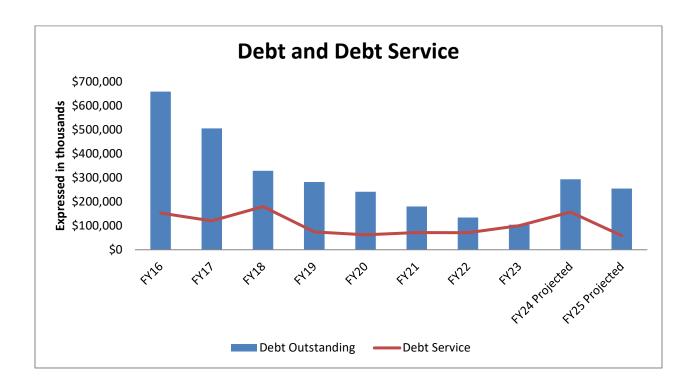
Debt and Debt Service

The State of South Carolina issues debt in the following categories:

- Capital Improvement Bonds
- State Highway Bonds (excluded from the chart below)
- State School Facilities Bonds
- Infrastructure Bank Bonds (excluded from the chart below)
- State Economic Development Bonds
- Research University Infrastructure Bonds
- Air Carrier Hub Terminal Facilities Bonds

The chart below displays debt that is serviced by the General Fund.

More information about debt can be found at: https://treasurer.sc.gov/government/bond-debt-information/



This page intentionally blank.



Executive Budget Summary

Executive Budget Summary

APPROPRIATIONS OVERVIEW

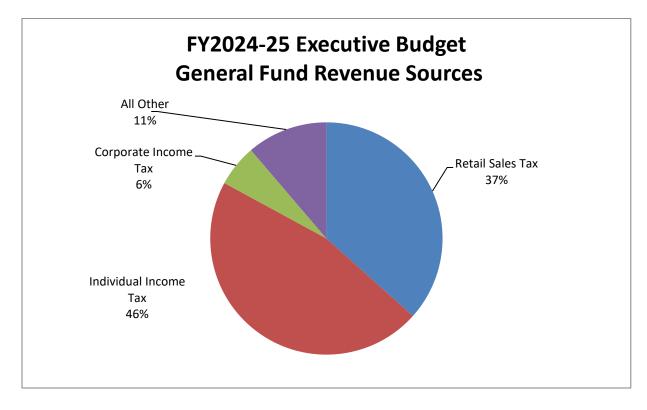
The Executive Budget recommendations for Fiscal Year 2024-25 total \$39.9 billion, of which \$12.2 billion is from General Funds:

FY24 Budget		FY25 Exec. Budget	\$ Change	% Change	
General Funds	\$11,636,468,009	\$12,273,107,825	\$636,639,816	5.47%	
Federal Funds	\$13,204,898,519	\$13,552,373,670	\$347,475,151	2.63%	
Other Funds	\$13,999,313,058	\$14,157,472,070	\$158,159,012	1.13%	
Total	\$38,840,679,586	\$39,982,953,565	\$1,142,273,979	2.94%	

REVENUE

Over 82% of South Carolina's General Fund revenue comes from individual income and retail sales taxes.

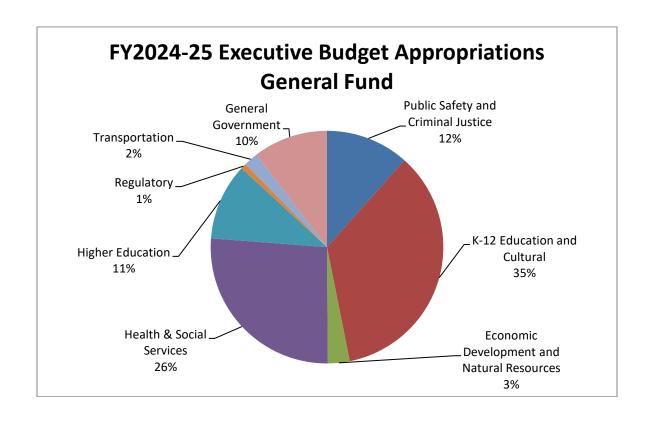
General Fund Revenue Sources	FY2024-25	<u>%</u>
Retail Sales Tax	\$4,788,504,000	36.63%
Individual Income Tax	\$6,052,487,000	46.29%
Corporate Income Tax	\$762,083,000	5.83%
All Other	\$1,470,849,000	11.25%
Total Regular & Misc Revenue	\$13,073,923,000	100.00%



AGENCY RECOMMENDATIONS

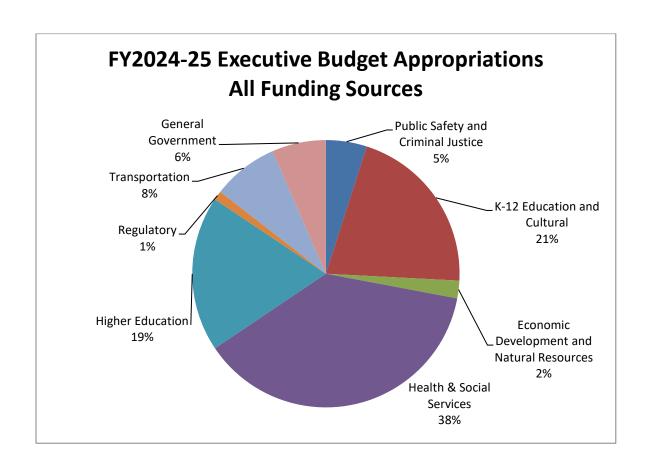
The Executive Budget recommends 46% of General Funds for K-12 and higher education, 26% for health and social rehabilitation agencies, 11% for public safety agencies, and 17% for all other agencies.

General Fund Appropriations	<u>FY2024-25</u>	<u>%</u>
Public Safety and Criminal Justice	\$1,423,614,873	11.6%
K-12 Education and Cultural	\$4,327,712,695	35.3%
Economic Development and Natural Resources	\$371,831,538	3.0%
Health & Social Services	\$3,229,031,445	26.3%
Higher Education	\$1,309,550,449	10.7%
Regulatory	\$92,944,606	0.8%
Transportation	\$243,277,867	2.0%
General Government	\$1,275,144,352	10.4%
Total General Fund	\$12,273,107,825	100.0%



The Executive Budget recommends 40% of Total Funds for K-12 and higher education, 37% for health and social rehabilitation agencies, 5% for public safety agencies, 8% for transportation agencies, and 10% for all other agencies.

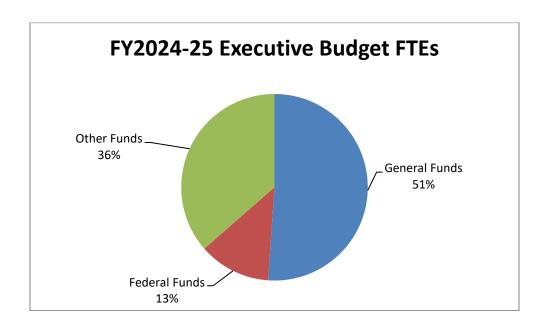
All Funding Sources	<u>FY2024-25</u>	<u>%</u>
Public Safety and Criminal Justice	\$1,978,837,553	4.9%
K-12 Education and Cultural	\$8,346,013,992	20.9%
Economic Development and Natural Resources	\$856,420,583	2.1%
Health & Social Services	\$15,038,054,872	37.6%
Higher Education	\$7,524,021,164	18.8%
Regulatory	\$442,268,768	1.1%
Transportation	\$3,179,292,916	8.0%
General Government	\$2,618,043,717	6.5%
Total General Fund	\$39,982,953,565	100.0%



AUTHORIZED FTES

The Executive Budget recommends a total of 73,338.50 authorized FTEs for Fiscal Year 2024-25 from all funding sources.

Source	FY24 Authorized	FY25 Executive Budget	# Chg	% Chg
General Funds	37,246.33	37,478.49	232.16	0.62%
Federal Funds	9,109.94	9,132.78	22.84	0.25%
Other Funds	26,501.23	26,727.23	226.00	0.85%
Total	72,857.50	73,338.50	481.00	0.66%



This page intentionally blank.



Recapitulation

Annronr	iations by Agency		FV	2024-25 Executive B	udget		GF Change i	n Appropriations
Арргорг	Actions by Agency	General	Federal	Earmarked	Restricted	Grand Total	Dollars	Percentage
Public Sa	fety & Criminal Justice							
57	Judicial Department	102,284,315	835,393	22,123,000		125,242,708	1,500,000	1.49%
58 59	Administrative Law Court Attorney General's Office	5,038,521 27,607,833	60,003,654	1,655,986 26,764,911		6,694,507 114,376,398	282,148	0.00%
60	Commission on Prosecution Coordination	47,612,346		8,325,000		56,292,929	282,148	0.00%
61	Commission On Indigent Defense	50,019,361	0	3,847,600	12,449,272	66,316,233	0	0.00%
62	Governor's Off-State Law Enforcement Division	92,530,350	25,000,000	27,148,045		144,678,395	1,780,219	1.96%
63 64	Department Of Public Safety	188,508,977	31,933,087	41,455,544	18,696,886	280,594,494	16,019,339	9.29%
65	Law Enforcement Training Council Department Of Corrections	10,401,798 582,602,378	747,245 3,773,785	7,739,937 65,486,733	722,477	18,888,980 652,585,373	70,825 8,955,462	1.56%
66	Department Of Probation, Parole & Pardon Services	67,344,619		21,044,391	. ==,	89,195,010	45,092	0.07%
67	Department Of Juvenile Justice	158,238,470	5,000,000	18,285,284	707,415	182,231,169	5,300,000	3.47%
100	Adjutant General's Office	18,735,878	95,966,912	6,856,961	79,000	121,638,751	275,821	1.49%
101 Public Sa	Department of Veterans' Affairs fety & Criminal Justice Total	72,690,027 1,423,614,873	224,421,659	47,312,579 298,045,971	100,000 32,755,050	120,102,606 1,978,837,553	27,277,556 61,506,462	60.07%
r ublic 3a	lety & Criminal Justice Total	1,423,014,073	224,421,033	238,043,371	32,733,030	1,576,637,333	01,300,402	
K-12 Edu	cation							
1	Department Of Education	4,264,719,112	2,682,827,956	60,925,778	1,254,631,000	8,263,103,846	250,000,000	6.23%
5	Education Oversight Committee Wil Lou Gray Opportunity School	8,610,952	240,000	950,321	1,793,242 35,000	1,793,242 9,836,273	150,000	0.00%
6	School For The Deaf And The Blind	18,855,157		11,570,455	200,000	32,364,612	130,000	0.00%
7	Governor's School for Agriculture at John De La Howe	8,092,133		481,512	302,535	9,229,407	500,000	6.59%
9	Governor's School for Arts and Humanities	11,030,338		1,004,771		12,035,109	0	0.00%
10 K 12 Ed.:	Governor's School for Science and Mathematics	16,405,003	2.000.000.000	1,246,500	0	17,651,503	0	0.00%
K-12 Edu	cation Total	4,327,712,695	2,685,160,183	76,179,337	1,256,961,777	8,346,013,992	250,650,000	
Economic	Development & Natural Resources							
43	Forestry Commission	32,376,886		11,678,713		52,719,159	1,205,000	3.87%
44	Department Of Agriculture	25,750,815	11,591,266	13,902,304		51,244,385	2,340,000	10.00%
47 48	Department Of Natural Resources	72,344,408 1,126,793	36,641,453 4,550,000	19,443,036 450,000	42,878,401	171,307,298 6,126,793	1,204,990	1.69% 0.00%
48	Sea Grant Consortium Department Of Parks, Recreation & Tourism	55,881,467	4,505,110	79,513,595	4,542,000	144,442,172	2,848,082	5.37%
50	Department Of Commerce	61,626,832	19,554,015	32,341,500	22,482,000	136,004,347	5,000,000	8.83%
51	Jobs-Economic Development Authority		36,000	1,005,150		1,041,150	0	0.00%
52	Patriots Point Development Authority				15,000,000	15,000,000	0	0.00%
53 54	SC Conservation Bank Rural Infrastructure Authority	12,110,315 27,035,656	10,000,000		5,000,000 22,214,000	27,110,315 49,949,656	0	0.00%
55	Department of Environmental Services	83,578,366	51,819,760	47,896,467	18,180,715	201,475,308	15,081,433	22.02%
	Development & Natural Resources Total	371,831,538	148,061,164	206,230,765	130,297,116	856,420,583	27,679,505	
Health &	Social Services Department of Public Health	120 660 740	251 471 779	142 600 755	7 120 506	F22.050.770	0.585.500	8.63%
32	Department of Public Health Department Of Vocational Rehabilitation	120,669,740 19,299,293	251,471,778 126,157,107	143,688,755 35,340,201	7,129,506	522,959,779 180,796,601	9,585,599	0.00%
33	Department Of Health & Human Services	2,164,830,339	7,804,096,653	1,222,408,017	468,640,272	11,659,975,281	94,693,085	4.57%
34	Department Of Health & Environmental Control	0		0	0	0		0.00%
35	Department Of Mental Health	293,366,347	1	228,794,127		556,306,136	100,000	0.03%
36 37	Department Of Disabilities & Special Needs Department Of Alcohol & Other Drug Abuse Services	131,500,076 19,263,838	340,000 77,872,054	376,553,994 1,974,397	100,000	508,394,070 99,210,289	0	0.00%
38	Department Of Social Services	321,815,410	555,841,673	55,832,388	849,986	934,339,457	14,352,105	4.67%
39	Commission For The Blind	6,302,200	10,763,491	40,344,500		57,410,191	604,108	10.60%
40	Department on Aging	21,236,380		4,870,197	1,184,100	57,840,600	563,450	2.73%
41	Department of Children's Advocacy	11,292,256		7,096,060	3,931,628	22,771,624	885,000	8.50%
70	Housing Finance & Development Authority Human Affairs Commission	3,987,737	219,999,211 614,217	26,160,789 1,026,156	12,000,000	258,160,000 5,628,110	66,882	0.00%
71	Commission On Minority Affairs	3,099,090		261,814		3,360,904	250,000	8.77%
99	Retirement System Investment Commission				16,503,000	16,503,000	0	0.00%
108	Public Employee Benefit Authority	112,368,739	0.442.202.440	2 4 4 4 25 4 205	42,030,091	154,398,830	0	0.00%
Health &	Social Services Total	3,229,031,445	9,112,303,449	2,144,351,395	552,368,583	15,038,054,872	121,100,229	
Higher Ed	ducation							
3	Lottery Expenditure Account				560,665,452	560,665,452	0	0.00%
11	Commission On Higher Education	41,248,145		4,827,404	885,284	48,247,065	(177,201)	-0.43%
12	Higher Education Tuition Grants Commission The Citadel	28,252,340 22,813,075		250,000 125,127,426	16,000,000	44,502,340 187,214,999	10,000 982,381	0.04% 4.50%
14	Clemson University - Education & General	180,426,287	235,297,994	1,123,817,757	227,583,438	1,767,125,476	7,769,553	4.50%
15	University Of Charleston	53,364,443	 	194,062,766	29,000,000	295,927,209	2,297,990	4.50%
16	Coastal Carolina University	32,326,447	21,000,000	238,410,131	0	291,736,578	1,392,048	4.50%
17	Francis Marion University	33,445,451	12,988,495	52,668,968	42.720.662	99,102,914	1,440,235	4.50%
18 19	Lander University South Carolina State University	21,883,735 25,194,635	8,815,741 65,000,000	72,901,104 57,056,047	12,729,680	116,330,260 147,250,682	942,362 1,084,936	4.50% 4.50%
20A	University Of South Carolina	275,182,667	208,603,631	1,085,529,343		1,569,315,641	12,328,440	4.69%
20B	USC - Aiken Campus	21,999,294		41,457,362		75,956,656	947,338	4.50%
20C	USC - Upstate	32,477,655	18,950,838	68,376,142		119,804,635	1,398,559	4.50%
20D	USC - Beaufort Campus	14,835,715	1	27,307,011		50,120,641	638,859	4.50%
20E 20F	USC - Lancaster Campus USC - Salkehatchie Campus	10,034,114 5,637,234	4,390,048 3,880,454	13,784,453 8,373,545		28,208,615 17,891,233	432,091 242,752	4.50% 4.50%
20G	USC - Sumter Campus	9,336,488	1	10,419,706		22,962,591	402,050	4.50%
20H	USC - Union Campus	5,680,213		6,661,055		14,269,526	244,602	4.50%
21	Winthrop University	35,192,482	51,197,500	87,348,235	13,968,320	187,706,537	1,515,466	4.50%
23	Medical University Of South Carolina Area Health Education Consortium	133,805,267 13,495,797	204,666,246 844,700	600,126,383 2,808,927		938,597,896 17,149,424	5,761,949	4.50% 0.00%
2/	ATEC TECHNIC ENGLISH CONSULTANT	_		502,130,285		797,731,167	10,463,525	4.50%
24 25	State Board For Technical & Comprehensive Education	242,986,301	52,014.581	302,130.20.3				
	State Board For Technical & Comprehensive Education Clemson University - Public Service Activities	242,986,301 62,014,142	52,614,581 27,375,000	23,395,568		112,784,710	0	
25 45 46			27,375,000 5,500,395		860,832,174			0.00% 0.00%

Appropi	riations by Agency	FY 2024-25 Executive Budget		GF Change i	n Appropriations			
		General	Federal	Earmarked	Restricted	Grand Total	Dollars	Percentage
Danilata								
Regulato 72	Public Service Commission	1,317		7,398,422		7,399,739	0	0.00%
73	Office Of Regulatory Staff	3,125,422	932,261	14,014,408	4,639,446	22,711,537	0	0.00%
74	Workers' Compensation Commission	2,939,713	332,201	5,607,845	4,033,440	8,547,558	0	
75	State Accident Fund	2,333,713		13,026,063		13,026,063	0	0.00%
78	Department Of Insurance	7,060,810		11,675,754	2,355,000	21,091,564	325,000	4.82%
80	Department Of Consumer Affairs	2,193,120		2,652,592	2,333,000	4,845,712	63,903	3.00%
81	Department Of Labor, Licensing & Regulation	9,763,467	5,163,822	53,405,682		68,332,971	03,503	0.00%
83	Department Of Employment And Workforce	7,019,019	150,987,848	16,767,884	0		0	
109	Department Of Revenue	58,498,068	130,367,646	60,082,093	95,000	118,675,161	0	
110	State Ethics Commission	2,146,411		517,508	93,000	2,663,919	0	
111	Procurement Review Panel	197,259		2,534		199,793	0	0.00%
	pry Total	92,944,606	157,083,931	185,150,785	7,089,446	442,268,768	388,903	0.0070
neguiati) rotal	32,344,000	137,083,331	165,150,765	7,083,440	442,208,708	388,903	
Transpo	rtation							
82	Department Of Motor Vehicles	118,551,833	1,700,000	15,747,596		135,999,429	0	0.00%
84	Department Of Transportation	122,057,270		128,000	2,614,658,203	2,736,843,473	0	0.00%
85	Infrastructure Bank Board				126,239,870	126,239,870	0	0.00%
86	County Transportation Funds				159,562,513	159,562,513	0	0.00%
87	Division Of Aeronautics	2,668,764	3,478,867	14,500,000		20,647,631	210,000	8.54%
Transpo	rtation Total	243,277,867	5,178,867	30,375,596	2,900,460,586	3,179,292,916	210,000	
	Government & Cultural	0.714.200	200,000	10 700 710	F F14 201	24 120 200	410.705	4.410/
8	Educational Television Commission	9,714,266	200,000	18,700,719	5,514,281	34,129,266	410,705	4.41%
26	Department Of Archives & History	5,847,579	897,583	1,294,158	20.000	8,039,320	250,000	4.47%
27	State Library	20,166,733	2,701,146	187,000	80,000	23,134,879	0	0.00%
28	Arts Commission	9,008,696	1,335,641	148,707		10,493,044	0	
29	State Museum Commission	6,726,608		3,100,000		9,826,608	292,520	4.55%
30	Confederate Relic Room and Military Museum Commission	1,112,819		419,252		1,532,071	0	
79	State Board Of Financial Institutions	20 700 004		6,970,405		6,970,405	0	
91A	Leg Dept - The Senate	23,702,031		475,000		24,177,031	0	
91B	Leg Dept - House Of Representatives	28,029,724		200.000		28,029,724	0	
91C	Leg Dept - Codification Of Laws & Legislative Council	6,601,550		300,000		6,901,550	0	
91D	Leg Dept - Legislative Services Agency	11,395,902				11,395,902	0	
91E	Leg Dept - Legislative Audit Council	2,402,923		400,000		2,802,923	0	
92A	Governor's Office - Executive Control Of State	4,571,064				4,571,064	0	
92C	Governor's Office - Mansion And Grounds	571,594		200,000		771,594	0	0.00%
92D	Office of Resilience	2,743,953	100,000,000	40	348,284	103,092,237	0	
93	Department of Administration	135,341,247	100,305,873	185,578,032	1,240,268	422,465,420	28,752,096	26.97%
94	Office Of Inspector General	1,739,477		2 226 172		1,739,477	0	
96	Secretary Of State's Office	1,568,202		3,236,472		4,804,674	100,000	6.81%
97	Comptroller General's Office	4,487,201		875,434		5,362,635	500,000	12.54%
98	State Treasurer's Office	2,524,983		11,043,809		13,568,792	0	0.00%
102	Election Commission	17,177,383	5,413,977	1,640,700	F0 222 233	24,232,060	626,200	3.78%
103	Revenue & Fiscal Affairs Office	7,277,123	2,511,274	7,569,274	50,000,000	67,357,671	650,000	9.81%
104	State Fiscal Accountability Authority	1,941,916		18,689,919	7,627,343	28,259,178	0	0.00%
105	SFAA - State Auditor's Office	6,474,505		3,079,639		9,554,144	0 000 007	0.00%
106	Statewide Employee Benefits	107,555,000				107,555,000	99,880,297	1301.42%
107	Capital Reserve Fund	369,783,882				369,783,882	(20,347,881)	-5.22%
112	Debt Service	153,914,766				153,914,766	0	0.00%
113	Aid To Subdivisions - State Treasurer	332,763,225				332,763,225	13,872,845	4.35%
115	Tax Relief Trust Fund			800,815,175		800,815,175	0	0.00%
General	Government & Cultural Total	1,275,144,352	213,365,494	1,064,723,695	64,810,176	2,618,043,717	124,986,782	
Grand To	otal	12,273,107,825	13,552,373,670	8,351,897,162	5,805,574,908	39,982,953,565	636,639,816	5.47%
		, 0,_0,,020		-,,,102	-,,,-	12,232,303,303	100,000,010	5.4770

This page intentionally blank.



Governor's Recommended Appropriations



GOVERNOR'S RECOMMENDED APPROPRIATIONS

Public Safety and Criminal Justice-

Judicial Department (Sec. 57)

• \$1,500,000 for Family Court Law Clerks

Attorney General's Office (Sec. 59)

• \$282,148 for Internet Crimes Against Children Task Force

State Law Enforcement Division (Sec. 62)

- \$2,736,800 in one-time funds for Agency IT Operations
- \$2,000,000 in one-time funds for Agency Operations
- \$879,300 recurring and \$1,047,000 in one-time funds for SC Critical Infrastructure Cybersecurity
- \$552,433 for Law Enforcement Officers and Criminalists Rank Change
- \$500,000 in one-time funds for vehicles
- \$348,486 recurring and \$217,800 in one-time funds for Animal Fighting Agents

Department of Public Safety (Sec. 63)

- \$13,438,300 for School Resource Officers
- \$3,246,906 in one-time funds for Vehicle Maintenance & Equipment
- \$3,000,000 in one-time funds for Local Law Enforcement Grants
- \$2,200,000 in one-time funds for IT Requests & Shared Services
- \$1,678,639 for Law Enforcement Officers Step Increases
- \$1,502,311 in one-time funds for weapon transition
- \$902,400 for Highway Patrol Overtime Adjustment

Law Enforcement Training Council (Sec. 64)

- \$620,519 in one-time funds for Security Camera System Installation
- \$70,825 for Criminal Justice Instructor Step Increase

Department of Corrections (Sec. 65)

- \$8,000,000 recurring and \$15,000,000 in one-time funds for Cell Phone Interdiction
- \$12,000,000 in one-time funds for IT Upgrades & Modernization (Phase 1)
- \$3,710,000 in one-time funds for Security Equipment
- \$955,462 for Employee Recruitment and Retention
- \$545,000 in one-time funds for Transitional Care & K9 Unit

Department of Probation, Parole and Pardon Services (Sec. 66)

- \$414,685 in one-time funds for Body Cameras Contract Renewals
- \$45,092 for Law Enforcement Career Path Step Increases

Department of Juvenile Justice (Sec. 67)

- \$3,000,000 for Community Services Salary Increases
- \$1,500,000 in one-time funds for Insurance and Vehicle Rotation
- \$1,500,000 for Community & Secure Alternative Placements
- \$800,000 for IT Shared Services

Adjutant General's Office (Sec. 100)

- \$6,251,000 in one-time funds for State Emergency Operations Center Expansion -SCEMD
- \$3,300,000 in one-time funds for Armory Revitalization
- \$203,000 for an Attorney VI
- \$72,821 for IT Salary Increase

Department of Veterans' Affairs (Sec. 101)

- \$49,048,440 from the Capital Reserve Fund for Veteran Homes Capital Improvements
- \$25,456,920 for Veteran Homes Inherent Costs
- \$5,000,000 in one-time funds for the Military Enhancement Fund
- \$1,280,000 in one-time funds for the Cooper Veteran Cemetery Committal Shelter II
- \$954,244 for Veteran Homes Program Improvements
- \$866,392 for Veteran Homes Critical Capability Development
- \$182,000 in one-time funds for the Military Child Education Coalition
- \$169,945 in one-time funds for Georgia VA Medical Center Staffing

K-12 Education and Cultural———

Department of Education (Sec. 1)

- \$250,000,000 for State Aid to Classrooms
- \$100,000,000 in one-time funds for High-Quality Instructional Materials
- \$30,000,000 in one-time funds for the Education Scholarship Trust Fund
- \$20,000,000 in one-time funds for School Facilities Safety Upgrades
- \$17,184,000 in EIA funds for CERDEP SCDE
- \$15,000,000 in EIA funds for Critical Needs Supplements

- \$15,000,000 in EIA funds for Instructional Materials
- \$12,000,000 in one-time funds for school buses
- \$10,582,500 in one-time funds for Bus Driver Retention Bonus
- \$10,000,000 in EIA funds for Math Resources and Support
- \$10,000,000 in EIA funds for Career Ladder Teacher Strategic Compensation Program
- \$6,897,691 in EIA funds for CERDEP First Steps
- \$5,000,000 in one-time funds for School Mapping
- \$4,774,314 in EIA funds for the SDE Grants Committee
- \$2,975,000 in EIA funds for Early Literacy Training
- \$2,700,000 in EIA funds for Teacher Supplies
- \$1,090,256 in EIA funds for special schools salary increases
- \$1,000,000 in EIA funds for Jobs for America's Graduates
- \$727,650 in EIA funds for TeachSC
- \$500,000 in EIA funds for SC Teacher
- \$450,000 in EIA funds for Carolina Collaborative for Alternative Preparation
- \$394,022 in EIA funds for the Education Data Dashboard personnel
- \$362,089 in EIA funds for First Steps salary and fringe increases
- \$200,000 in EIA funds for CERRA for an online job board

Education Oversight Committee (Sec. 4)

• \$3,000,000 in one-time funds for Higher Education Study

Wil Lou Gray Opportunity School (Sec. 5)

- \$350,000 in one-time funds for Security Service
- \$150,000 for Residential Retention

School for the Deaf and the Blind (Sec. 6)

- \$1,500,000 in one-time funds for Campus Wide HVAC
- \$1,400,000 in one-time funds for Campus Wide Improvements
- \$1,000,000 in one-time funds for Bus and Fleet vehicle purchase
- \$340,000 in one-time funds for Bus Awnings and a Covered Walkway

Governor's School for Agriculture at John de la Howe (Sec. 7)

- \$500,000 for additional staff for residential halls and the Meat Processing Lab
- \$300,000 in one-time funds for purchase of a school bus, tractor, and hav baler

Educational Television Commission (Sec. 8)

- \$10,000,000 in one-time funds for Deferred Maintenance HVAC
- \$410,705 recurring and \$1,000,000 in one-time funds for Statewide Transparency Services

Department of Archives and History (Sec. 26)

- \$3,000,000 in one-time funds for SC American Revolution Sestercentennial Commission
- \$250,000 for Energy Surcharge and DTO Service Costs Offset

State Museum Commission (Sec. 29)

• \$292,520 for Employee Recruitment and Retention

Economic Development and Natural Resources—

Forestry Commission (Sec. 43)

- \$1,205,000 for Employee Recruitment and Retention
- \$300,000 in one-time funds for Forest Inventory & Analysis Vehicle and Supplies

Department of Agriculture (Sec. 44)

- \$926,000 in recurring funds and \$1,046,000 in one-time funds for Direct Costs of DHEC Food Protection Restructuring
- \$811,000 for Employee Recruitment, Retention, and Well-Being
- \$603,000 for Technology Efficiency Infrastructure

Department of Natural Resources (Sec. 47)

- \$6,000,000 in one-time funds for Habitat Protection and Land Conservation
- \$2,000,000 in one-time funds for Agency Equipment
- \$1,410,075 in one-time funds for Technology Equipment
- \$1,344,488 in one-time funds for Body Worn Cameras
- \$1,204,990 for Employee Recruitment and Retention
- \$1,055,250 in one-time funds for Law Enforcement Boat Rotation

Department of Parks, Recreation & Tourism (Sec. 49)

- \$10,000,000 in one-time funds for Myrtle Beach Downtown Revitalization
- \$7,000,000 in one-time funds for Beach Renourishment Grants
- \$5,000,000 in one-time funds for Existing State Park Renovations
- \$5,000,000 in one-time funds for Sports Marketing Program
- \$5,000,000 in one-time funds for New Park Property Development
- \$3,000,000 in one-time funds for Parks Revitalization Grants
- \$2,765,219 for Agency-wide Recruitment and Retention
- \$1,000,000 in one-time funds for State Parks Road Paving
- \$1,000,000 in one-time funds for Statewide Marketing
- \$250,000 in one-time funds for Undiscovered SC Grant Program
- \$82,863 for Agency Head Salary Increase

Department of Commerce (Sec. 50)

- \$20,000,000 in one-time funds for Closing Fund
- \$10,000,000 in one-time funds and \$5,000,000 million recurring to support SC Nexus (a new, federally designated regional technology and innovation hub)
- \$7,000,000 in one-time funds for LocateSC
- \$5,000,000 in one-time funds for Repay Intra-agency Loan
- \$4,000,000 in one-time funds for North Charleston Manufacturing Expansion
- \$3,000,000 in one-time funds for Economic Development Campaign
- \$125,000 in one-time funds for SCRC Assessment

SC Conservation Bank (Sec. 53)

• \$ 10,000,000 in one-time funds for Conservation Grant Funding

Rural Infrastructure Authority (Sec. 54)

• \$5,700,000 in one-time funds for Water Quality Revolving Loan Fund Match

Department of Environmental Services (Sec. 55)

- \$9,253,057 for Retaining Experienced & Credentialed Workforce
- \$4,548,509 in recurring funds and \$5,793,448 in one-time funds for Fiscal Impact of Restructuring- IT Needs
- \$1,279,867 in recurring funds and \$642,000 in one-time funds for Fiscal Impact of Restructuring Facilities

State Ports Authority (Sec. 88)

• \$55,000,000 from the Capital Reserve Fund for North Charleston Economic Development Land Acquisition

Health and Social Services—

Department of Public Health (Sec. 31)

- \$4,175,796 in recurring funds and \$11,762,458 in one-time for the Fiscal Impact of Restructuring in IT
- \$5,062,803 for Federal and Other Funded Nursing FTE salary increases
- \$347,000 in recurring funds and \$3,737,000 in one-time funds for the Fiscal impact of Restructuring in Facilities

Department of Health and Human Services (Sec. 33)

- \$58,583,649 for increases in Medicaid reimbursement and coverage to maintain access to services
- \$36,109,436 for maintenance of effort Medicaid annualization

Department of Mental Health (Sec. 35)

- \$10,000,000 in one-time funds for Project Hope
- \$2,916,677 in one-time funds and \$2,083,323 from the Capital Reserve Fund for the Stone VA Nursing Home
- \$100,000 for a Capital Complex Embedded Clinician

Department of Disabilities and Special Needs (Sec. 36)

- \$3,000,000 in one-time funds for the Carroll Campbell Project at Greenwood Genetic Center
- \$2,000,000 in one-time funds for the South Carolina Genomic Medicine Initiative at Greenwood Genetic Center

Department of Social Services (Sec. 38)

- \$14,352,105 for Child Welfare Placement Stability
- \$5,000,000 in one-time funds for the Economic Services System Application Modernization
- \$5,000,000 in one-time funds for Childcare Scholarships for Working Families
- \$500,000 in one-time funds for Children's Trust

Commission for the Blind (Sec. 39)

- \$311,536 for Administrative Support
- \$292,572 for increases in Older Blind Services

Department on Aging (Sec. 40)

- \$500,000 for Caregiver and Alzheimer Resource Division
- \$63,450 for salary adjustment to VAGAL employees

Department of Children's Advocacy (Sec. 41)

- \$800,000 to Advocating for the best interests of Abused and Neglected Children
- \$85,000 for Microsoft Office and IT Licensing
- \$82,400 in one-time funds for workstation and equipment for new FTEs

Human Affairs Commission (Sec. 70)

• \$66,882 for Employee Recruitment and Retention

Commission on Minority Affairs (Sec. 71)

• \$250,000 for South Carolina state-recognized Native American Tribes and Groups

Higher Education-

Commission on Higher Education (Sec. 11)

• \$20,000,000 in one-time funds for the National Lab at Savannah River Site

Higher Education Tuition Grants Commission (Sec. 12)

• \$10,000 in Recurring funds for State Employer Contributions

The Citadel (Sec. 13)

- \$3,000,000 from the Capital Reserve Fund for Maintenance, Renovation, and Replacement
- \$982,381 in Tuition Mitigation funding

Clemson University (Sec. 14)

- \$70,000,000 from the Capital Reserve Fund for the College of Veterinary Medicine
- \$7,769,553 in Tuition Mitigation funding

University of Charleston (Sec. 15)

- \$3,000,000 from the Capital Reserve Fund for Maintenance, Renovation, and Replacement
- \$2,297,990 in Tuition Mitigation funding

Coastal Carolina University (Sec. 16)

- \$3,000,000 from the Capital Reserve Fund for Maintenance, Renovation, and Replacement
- \$1,392,048 in Tuition Mitigation funding

Francis Marion University (Sec. 17)

- \$3,000,000 from the Capital Reserve Fund for Maintenance, Renovation, and Replacement
- \$1,440,235 in Tuition Mitigation funding
- \$200,000 in one-time funds for the Francis Marion Trail

Lander University (Sec. 18)

- \$3,000,000 from the Capital Reserve Fund for Maintenance, Renovation, and Replacement
- \$942,362 in Tuition Mitigation funding

South Carolina State University (Sec. 19)

- \$3,000,000 from the Capital Reserve Fund for Maintenance, Renovation, and Replacement
- \$1,084,936 in Tuition Mitigation funding

University of South Carolina (Sec. 20A)

- \$35,000,000 from the Capital Reserve Fund for the Health Sciences Campus
- \$11,828,440 in Tuition Mitigation funding
- \$500,000 in recurring funds and \$500,000 in one-time funds for the Anne Frank Center
- \$1,000,000 from the Capital Reserve Fund for the Center for Civil Rights History and Research

University of South Carolina – Aiken Campus (Sec. 20B)

- \$3,000,000 from the Capital Reserve Fund for Maintenance, Renovation, and Replacement
- \$947,338 in Tuition Mitigation funding

University of South Carolina – Upstate (Sec. 20C)

- \$3,000,000 from the Capital Reserve Fund for Maintenance, Renovation, and Replacement
- \$1,398,559 in Tuition Mitigation funding

University of South Carolina – Beaufort Campus (Sec. 20D)

- \$3,000,000 from the Capital Reserve Fund for Maintenance, Renovation, and Replacement
- \$638,859 in Tuition Mitigation funding

University of South Carolina – Lancaster Campus (Sec. 20E)

- \$1,000,000 from the Capital Reserve Fund for Maintenance, Renovation, and Replacement
- \$432,091 in Tuition Mitigation funding

University of South Carolina – Salkehatchie Campus (Sec. 20F)

- \$1,000,000 from the Capital Reserve Fund for Maintenance, Renovation, and Replacement
- \$242,752 in Tuition Mitigation funding

University of South Carolina – Sumter Campus (Sec. 20G)

- \$1,000,000 from the Capital Reserve Fund for Maintenance, Renovation, and Replacement
- \$402,050 in Tuition Mitigation funding

University of South Carolina – Union Campus (Sec. 20H)

- \$1,000,000 from the Capital Reserve Fund for Maintenance, Renovation, and Replacement
- \$244,602 in Tuition Mitigation funding

Winthrop University (Sec. 21)

- \$3,000,000 from the Capital Reserve Fund for Maintenance, Renovation, and Replacement
- \$1,515,466 in Tuition Mitigation funding

Medical University of South Carolina (Sec. 23)

- \$34,000,000 from the Capital Reserve Fund for Campus Resiliency
- \$5,761,949 in Tuition Mitigation funding

State Board for Technical and Comprehensive Education (Sec. 25)

- \$50,000,000 from the Capital Reserve Fund for EV Training Institutes
- \$10,463,525 in Tuition Mitigation funding
- \$10,000,000 from the Capital Reserve Fund for Maintenance, Renovation, and Replacement

South Carolina State University - Public Service Activities (Sec. 46)

• \$525,000 in one-time funds for Business Development Training and Assistance

Regulatory———

Department of Insurance (Sec.78)

• \$325,000 for Employee Recruitment and Retention

Department of Consumer Affairs (Sec. 80)

• \$63,903 for Employee Retention

Department of Labor, Licensing and Regulation (Sec. 81)

- \$3,000,000 in one-time funds for Local Fire Department Grants
- \$1,054,333 in one-time funds for the Office of State Fire Marshal operational expenses
- \$503,095 in one-time funds for OSHA Grant State Match

Transportation——

Department of Motor Vehicles (Sec. 82)

• \$6,000,000 in one-time funds for Information Technology System Modernization

Department of Transportation (Sec. 84)

• \$5,000,000 in one-time funds for Litter Off-Interstate

Division of Aeronautics (Sec. 87)

- \$50,000,000 from the Capital Reserve Fund for Statewide Airport System
- \$300,000 in one-time funds for Aircraft Refueling Truck
- \$210,000 for Employee Recruitment and Retention

General Government—

Office of Resiliency (Sec. 92D)

- \$10,000,000 in one-time funds for Disaster Relief and Resilience Reserve Fund Increase
- \$10,000,000 in one-time funds for Strategic Land Preservation

Department of Administration (Sec. 93)

- \$18,682,559 in recurring funds and \$17,551,198 in one-time funds for Bull St. Relocation Health Complex
- \$5,069,537 for Division of Information Security Enhance Monitoring and Protection Tools and Agency Information Security Assistance
- \$5,000,000 for Rent Increase for State-Owned Buildings
- \$1,000,000 in one time funds for South Carolina Department of Administration Emergency Services
- \$200,000 in one-time funds for Statehouse Grounds Study

Secretary of State (Sec. 96)

• \$100,000 for General Fund Salary Increase

Comptroller General (Sec. 97)

• \$500,000 for Continuation of Office Rehabilitation

Election Commission (Sec. 102)

- \$5,288,342 in one-time funds for Election Grant program
- \$3,000,000 in one-time funds for Poll Worker Pay Increase
- \$326,200 for Recruitment and Retention
- \$300,000 for Election Integrity
- \$216,977 in one-time funds for State Matching Funds for 2023 HAVA Grant

Revenue & Fiscal Affairs (Sec. 103)

- \$500,000 for State Education and Workforce Development Act (H.3726)
- \$150,000 for recurring IT and security expenses

Statewide Employee Benefits (Sec. 106)

• \$107,555,000 for the employer's share of the State Health Plan

Capital Reserve Fund (Sec. 107)

- \$54,295,155 in additional funds for the General Reserve Fund
- \$24,326,198 in one-time funds to meet the statutory funding level for the General Reserve Fund
- A \$20,347,881 reduction to meet the statutory funding level for Capital Reserve Fund

Aid to Subdivisions – State Treasurer (Sec. 113)

• \$13,872,845 to meet statutory funding requirements for the Local Government Fund

This page intentionally blank.



Governor's Proviso Recommendations

GOVERNOR'S EXECUTIVE BUDGET PROVISO RECOMMENDATIONS

#/ACTION	TITLE / DESCRIPTION
1.2	DPH - Comprehensive Health Assessment
Amend	This proviso requires a technical change in the title to reflect the change from DHEC to Department of Public Health.
1.3	State Aid to Classrooms
Amend	The amendment raises the starting minimum teacher salary from \$42,500 to \$45,000 and extends the state minimum teacher salary schedule from 23 to 30 years of service.
1.47	Full-Day 4K
Amend	This proviso specifies funding levels for public and private full-day 4K providers. The amendment conforms all references to the South Carolina Early Reading Development and Education Program (CERDEP). The amendment also allows the Office of First Steps to expend funds for the stipends to recruit and retain teachers and for early language and literacy professional development.
1.52	Graduation Rates
Amend	This proviso requires a school district board of trustees to provide to the State Board of Education a detailed plan to improve the graduation rate at each high school that has a graduation rate below 60 percent. The amendment increases from 60 to 70 percent the graduation rate metric that triggers the required remediation plan. A graduation rate of 70 percent or less is used to identify Comprehensive Support and Improvement Schools under South Carolina's federal and state accountability system. Therefore, the proviso is amended to conform to the criteria used to identify underperforming high schools.
1.70	Teacher Salaries/SE Average
Amend	This proviso establishes the southeastern average teacher salary. This amendment updates the southeastern average teacher salary to \$59,866 and updates the fiscal year reference.

1.73 **COVID-19 Emergency Powers** Delete This proviso grants to the Superintendent of Education emergency powers related to financial flexibility bity to school districts. The proviso is no longer needed due to the end of the COVID-19 pandemic. 1.78 **Capital Funding for Disadvantaged Schools** Amend This proviso authorizes the allocation of funds appropriated for capital funding for schools. The amendment conforms to funds recommended in the Executive Budget for school safety upgrades. 1.80 **Retired Teacher Salary Negotiation** Amend (Technical) This proviso allows school districts to uniformly negotiate retired teacher salaries. This amendment updates the school year reference. 1.85 **Education Data Dashboard** Amend This proviso requires the Education Oversight Committee to pilot an Education Data Dashboard. The dashboard has been created. The amendment requires the EOC to now maintain the dashboard and to use the funds appropriated to support access by students to other online systems that will improve access to careers, apprenticeships and internships. 1.86 **Teaching Transformation Pilot Program** Delete This proviso directs how funds appropriated to the University of South Carolina's College of Education must be expended. The Executive Budget recommends the deletion of this proviso in accordance with the Governor's Vetoes in the fiscal year 2022-23 Appropriations Bill.

1.89 Competency-Based Education

Amend (Technical)

This proviso allows school districts to implement competency-based education by submitting a waiver application to the State Board of Education. The proviso contains a reporting requirement that requires a date change.

1.90 First Steps Transfer Plan

Delete

This proviso requires the Office of First Steps to work with the Department of Administration and the Department of Education to develop a plan to operate independently as a state agency. The report required by the proviso was submitted.

1.91 Career Readiness Assessments

Delete

This proviso requires the Education Oversight Committee (EOC) and State Board of Education to create a waiver by which districts and high schools could be exempted from reporting student performance on the career readiness assessment for the 2022-23 school year for students taking the assessment for the second time. The waiver was created. The proviso is no longer needed since a new career readiness assessment is now being administered for a second time.

1.94 Reporting Requirements

Amend (Technical)

This proviso suspends the college freshman reporting requirements of Section 59-101-130. It contains a reporting requirement that requires a date change.

1.98 Read to Succeed Endorsement

Amend (Technical)

This proviso suspends the requirement for Read to Succeed Endorsement for teachers in sixth through twelfth grade who do not teach English language arts or special education and middle and secondary administrators. The amendment updates the fiscal year reference.

1.99	Abstinence-Until-Marriage Emerging Programs
Add New	This proviso directs the Abstinence-Until-Marriage Emerging Programs which is moved from the Department of Health and Environmental Control to the Department of Education per proviso 117.176 of the FY23 Appropriations Act.
1.100	Abstinence Until Marriage Evidence-Based Programs Funding
Add New	This proviso directs the Abstinence-Until-Marriage Evidence-Based Programs which is moved from the Department of Health and Environmental Control to the Department of Education per proviso 117.176 of the FY23 Appropriations Act.
1.101	School Bus Driver Supplement
Add New	The Executive Budget recommends adding this new proviso to allocate funds to recruit and retain school bus drivers.
1.102	Anti-Bullying/School Safety
Add New	The Executive Budget recommends adding this new proviso requiring a school district to implement a policy that prohibits the unauthorized use of personal electronic communication devices by students during direct classroom instruction time in order to receive state funds allocated for State Aid to Classrooms.
1A.9	Teacher Supplies
Amend	This proviso directs the distribution of Education Improvement Act (EIA) revenues for teacher supplies. The amendment updates the tax year references and increases the allocation from \$350 to \$400.

1A.26 Full-Day 4K Amend This proviso specifies funding levels for public and private full-day 4K providers. The amendment conforms all references to the South Carolina Early Reading Development and Education Program (CERDEP). The amendment also allows the Office of First Steps to expend funds for the stipends to recruit and retain teachers and for early language and literacy professional development. 1A.31 **Teacher Salaries/SE Average** Amend This proviso establishes the southeastern average teacher salary. This amendment updates the southeastern average teacher salary to \$59,866 and updates the fiscal year reference. 1A.41 **EOC-South Carolina Autism Society** Amend (Technical) This proviso allocates EIA revenues to the South Carolina Autism Society and requires audits of the organization. The amendment updates the proviso to require the audits on an annual basis. 1A.60 **Bridge Program** Amend (Technical) The proviso directs \$1.4 million to South Carolina State University for a program to recruit minority high school students into the teaching profession. This amendment updates a fiscal year reference. 1A.63 **Surplus** Delete This proviso directs the allocation of non-recurring EIA revenues in the Fiscal Year 2023-24 General Appropriation Act.

-	
1A.64	National Board Certification Incentive
Amend	This proviso directs how funds appropriated for National Board supplements are allocated. The amendment would remove references to the EFA and ensure that carry forward funds revert back to the EIA to be appropriated by the General Assembly.
1A.73	Foundational Literacy Skill Training
Amend	This proviso directs the Department of Education to provide training in foundational literacy skills to public school educators in kindergarten through grade three. The amendment expands the training to educators in state-funded four-year-old programs and allows the Department to carry forward funds as needed to provide the training.
1A.75	Systemic Study of Higher Education
Add New	The Executive Budget recommends adding this proviso and funding for a study of public higher education similar to the Health Agencies Restructuring Study administered by the Department of Administration in the current fiscal year.
1A.76	Teacher Career Ladder
Add New	The Executive Budget recommends adding this proviso, directing the Department of Education to create a career ladder compensation model with funds appropriated.
1A.77	Review of Recruitment and Retention Programs
Add New	This proviso requires the EOC to review all teacher recruitment and retention programs that are currently funded with EIA revenues for their effectiveness in recruiting and retaining teachers.

3.5 FY 2023-24 Lottery Funding

Amend

This proviso directs the allocation of lottery revenues. This amendment removes prior year allocations and conforms to the FY2024-25 Executive Budget recommendations.

7.2 Telepsychiatry

Add New

The Executive Budget recommends adding a proviso to require access to telepsychiatry services for students attending the Governor's School for Agriculture as provided to students at the other Governor's Schools.

11.2 African-American Loan Program

Amend

This proviso directs how \$119,300 in general fund monies are allocated to South Carolina State University and Benedict College to attract African-American males to the teaching profession. Benedict College no longer is an educator preparation program; therefore all references to Benedict College are deleted by the amendment. The amendment also requires the Commission on Higher Education to report annually on the effectiveness of the program.

11.3 GEAR-UP

Delete

The Commission on Higher Education is no longer administering the GEAR-UP grant; therefore, the proviso and funding are no longer needed.

11.7 Troop-to-Teachers

Delete

The deletion of the proviso is requested by the Commission on Higher Education. Troop-to-Teachers is a federal program administered by the Department of Defense in conjunction with state level partners. In South Carolina the partnership involves the Department of Education. The last time the Commission on Higher Education received authority for the program was Fiscal Year 2002-03. At the current time, the program is no longer funded at the federal level.

11.8 Need-Based Grants for Foster Youth

Amend

This proviso governs the need-based grants program for youth in the custody of the Department of Social Services. A regulation adopted in 2022 increased the maximum need-based grant for foster youth from \$2,500 to \$3,500. By deleting a specific dollar amount, the amendment ensures that youth in foster care will receive the maximum need-based grant. The Commission on Higher Education requested the amendment.

11.20 Doctoral/Professional University Classification

Delete

Act 41 of 2023 creates a new category of institutions of higher learning, Doctoral/Professional Universities. The law went into effect May 16, 2023; therefore, the proviso is no longer needed.

11.22 Educator Report Card

Delete

This proviso directed one-time funds to be transferred from the Education Oversight Committee to the Commission on Higher Education to support the implementation of the Educator Report Card. The funds have been transferred, and the proviso is no longer needed.

11.23 Battelle Alliance at Savannah River National Lab

Amend (Technical)

This proviso directs how funds appropriated for the Battelle Alliance are allocated among South Carolina State University, the University of South Carolina and Clemson University. The amendment maintains the allocation formula and plan approved by the State Fiscal Accountability Authority during the current fiscal year.

20.7 Harper Elliott Honors College

Add New

This proviso redirects one-time funds previously appropriated for one capital project to be used for the renovations and repairs of the Honors College.

23.1 **Rural Dentist Program** Amend Act 60 of 2023 (S399) restructured the responsibilities of DHEC. This proviso updates agency names that are referenced. 26.1 State Historic Preservation Grant Fund Carry Forward Add New The Executive Budget recommends adding this proviso creating a grants committee at the Department of Archives and History, setting criteria for grant awards, and requiring external evaluation of grantees. 31.1 - 52 **Department of Public Health** Add New Act 60 of 2023 (S399) restructured the responsibilities of DHEC. These provisos were previously in the DHEC section, and are recommended to be added to the Department of Public Health section. 31.53 **Agency Lease Payments** Add New The Executive Budget recommends adding this new proviso instructing that funds appropriated and authorized for agency lease payments as directed by proviso 118.22 of Act 84 of 2023 shall be maintained in a separate and distinct account. 33.22 **IDEA Part C Compliance** Amend (Technical) This proviso requires the Department of Health and Human Services to report to the Governor, the Chairman of the Senate Finance Committee, and the Chairman of the House Ways and Means Committee on the status of the Department's efforts to bring the BabyNet program into compliance with federal requirements. This amendment updates a fiscal year reference.

33.23 Personal Emergency Response System

Delete

The proviso requires the department to develop one or more Requests for Proposals to provide for Personal Emergency Response Systems (PERS) to be issued to Medicaid recipients pursuant to the department's Medicaid Home and Community-based waiver. The proviso also gives guidance regarding required system capability and service. The Executive Budget recommends the deletion of this proviso in accordance with the Governor's vetoes in the FY 2019-20, 2021-22, 2022-23, and 2023-24 Appropriations Acts.

33.28 Brain Health Initiative

Amend

Act 60 of 2023 (S399) restructured the responsibilities of DHEC. This proviso updates agency names that are referenced.

33.29 Pregnancy Crisis Centers

Amend (Technical)

This proviso directs that HHS funding provided to Pregnancy Crisis centers may only be used for direct care of pregnant woman and related support for women and infants. It contains a fiscal year reference that must be updated.

33.31 Psychiatric Residency Program

Amend (Technical)

This proviso directs HHS to expend funds appropriated for the Psychiatric Residency Program to emphasize program quality, post-residency retention, and rural-area trainings. It requires a report with a date that must be updated.

33.33 Defunding Planned Parenthood

Add New

The Executive Budget recommends adding this proviso prohibiting the department from accepting federal funding for family planning. The department is also given guidance regarding the prohibition of expending state funds for family planning that directly or indirectly subsidizes abortion services, procedures, or administrative functions.

34.1 - 64	Department of Health and Environmental Control
34.1 - 04	Department of Health and Environmental Control
Delete	Act 60 of 2023 (S399) restructured the responsibilities of DHEC. The Executive Budget recommends deleting all provisos in this section as they have been distributed to the new agencies.
35.10	Orangeburg Crisis Stabilization Unit Facility
Amend (Technical)	This proviso authorizes DMH to use up to \$2 million of available non-recurring funds to secure a site in Orangeburg County and license it as a Crisis Stabilization Unit. It requires a report with a date that must be updated.
35.11	988 Call Centers
Amend (Technical)	This proviso authorizes DMH to award grants to qualified call centers associated with the answering 988 calls, chats or texts. It requires a report with a date that must be updated.
35.12	Agency Lease Payments
Add New	The Executive Budget recommends adding this new proviso instructing that funds appropriated and authorized for agency lease payments as directed by proviso 118.22 of Act 84 of 2023 shall be maintained in a separate and distinct account.
36.13	Agency Lease Payments
Add New	The Executive Budget recommends adding this new proviso instructing that funds appropriated and authorized for agency lease payments as directed by proviso 118.22 of Act 84 of 2023 shall be maintained in a separate and distinct account.
37.5	South Carolina Center of Excellence in Addiction
Amend	Act 60 of 2023 (S399) restructured the responsibilities of DHEC. This proviso updates agency names that are referenced.

37.6	Agency Lease Payments
Add New	The Executive Budget recommends adding this new proviso instructing that funds appropriated and authorized for agency lease payments as directed by proviso 118.22 of Act 84 of 2023 shall be maintained in a separate and distinct account.
38.14	Family Foster Care Payments
Amend	This proviso directs payments to foster families for the care of foster children. This amendment increases the monthly payments for ages 0-5 to \$644; ages 6-12 to \$752; and ages 13 and over to \$794.
38.23	Internal Child Fatality Review Committees
Amend (Technical)	This proviso directs the department to create and fund Internal Child Fatality Review Committees. This amendment updates the fiscal year reference.
38.25	Federally Certified Child Support Enforcement System Project
Delete	The Executive Budget recommends deletion of this proviso as it is no longer needed since the Child Support System was certified by the federal government in 2019.
38.31	Faith-Based Private Child Placing Agencies
Add New	The Executive Budget recommends adding this new proviso to provide guidance to the department regarding faith-based child placing agencies.

38.32	Agency Lease Payments
Add New	The Executive Budget recommends adding this new proviso instructing that funds appropriated and authorized for agency lease payments as directed by proviso 118.22 of Act 84 of 2023 shall be maintained in a separate and distinct account.
40.10	Home Stabilization Assistance Carry Forward
Add New	The Executive Budget recommends adding this new proviso allowing carryforward of unexpended funds from the Home Stabilization Program.
40.11	Longterm Care Ombudsman
Add New	The Executive Budget recommends adding this new proviso allowing carryforward of unexpended funds from the Long-term Care Ombudsman Program.
42.6	SC Housing Statewide Assessment
Delete	The Executive Budget recommends deletion of this proviso as the assessment has been completed and the final report submitted.
47.19	Deer Processing Pilot Program
Amend (Technical)	This proviso creates the Pilot Deer Donation program at DNR. The proviso contains a reporting date which must be updated.
49.1	Tourism and Promotion
Amend	This proviso allows funding to be equally distributed to the eleven regional tourism groups. This amendment replaces specific dollar amounts with percentages which will allow for the same disbursement per organization when the total appropriation changes.

49.21	Local Parks Revitalization Grants
Add New	The Executive Budget recommends adding this new proviso creating a grants committee at the Department of Parks, Recreation and Tourism, setting criteria for grant awards, and requiring external evaluation of grantees
49.22	Sports Marketing Grants
Add New	The Executive Budget recommends adding this new proviso creating a grants committee at the Department of Parks, Recreation and Tourism, setting criteria for grant awards to include motorsport facilities, and requiring external evaluation of grantees.
50.22	Make It In SC Public Awareness Campaign
Add New	The Executive Budget recommends funds and a new proviso to create a Make It In SC Public Awareness Campaign to ensure that parents, students and educators understand employment opportunities and careers in manufacturing and related industries.
54.6	Carry Forward-Planning and Technical Assistance Funds
Add New	The Executive Budget recommends adding this new proviso which will allow the Rural Infrastructure Authority to carry forward funds appropriated for Planning and Technical Assistance Small & Rural Utilities and expend such funds in the current fiscal year for the same purpose.
55.1 - 18	Department of Environmental Services
Add New	Act 60 of 2023 (S399) restructured the responsibilities of DHEC. These provisos were previously in the DHEC section, and are recommended to be added to the Department of Environmental Services section.

55.4	Allocation of Indirect Cost and Recoveries
Amend	The Executive Budget recommends amending this proviso to clarify the department's Statewide Central Services Cost Allocation Plan as to avoid an artificially inflated rate.
55.19	DES: Water Recreational Resources Fund Transfer
Add New	The Executive Budget recommends adding this new proviso to direct the Department of Natural Resources to transfer \$708,000 from the special water recreational resources fund to DES to fund the hydrology and aquatic nuisance species programs transferred in Act 60 of 2023 (S399).
55.20	Agency Lease Payments
Add New	The Executive Budget recommends adding this new proviso instructing that funds appropriated and authorized for agency lease payments as directed by proviso 118.22 of Act 84 of 2023 shall be maintained in a separate and distinct account.
60.14	Solicitor Technology Funding Distribution
Delete	The Executive Budget recommends deletion of this proviso as the funds have been exhausted and the report has been issued.
61.7	Defense of Indigents Civil Action Application Fee
Amend	This proviso establishes a \$40 Civil Application Fee for anyone who requests the appointment of counsel for specific identified civil court actions. The Executive Budget recommends amended language that would require the Clerk of Court to collect the \$40 Civil Application Fee and remit it to the State Treasurer and not directly to the Commission on Indigent Defense.

62.24 Animal Fighting Enforcement

Add New

The Executive Budget recommends adding this new proviso directing the department to dedicate three agents for the enforcement of all violations related to animal fighting.

62.25 Fallen First Responder

Add New

The Executive Budget recommends adding this new proviso directing the department to dedicate a position for the Fallen First Responder Survivor Advocate. The purpose of the program is to advocate on behalf of the families of law enforcement officers, firefighters, or emergency medical technicians who were public employees or volunteers of municipal, county, or state agencies and who died in the line of duty.

63.10 Local Law Enforcement Grants

Add New

The Executive Budget recommends adding this new proviso creating a grants committee at the Department of Public Safety, setting criteria for grant awards, and requiring external evaluation of grantees.

64.3 Center for Excellence in Policing and Public Safety

Delete

The Executive Budget recommends deleting this proviso as it is no longer needed. The Center for Excellence in Policing and Public Safety was funded in last year's state budget. All funds have been transferred from the Law Enforcement Training Council to the University of South Carolina School of Law, pursuant to this proviso.

64.4 Academy Store Revenue

Add New

The Executive Budget recommends adding this proviso to allow the SCCJA to increase the cost of items in its store. Any revenue generated would be used for agency operations.

er
er
balances e fiscal
o ovations
ion
he and ration to
by the
by the
ttt

73.9	Energy Office
13.9	Energy Office
Add New	The Executive Budget recommends adding this new proviso to authorize the Energy Office to administer Federal grant, loan, rebate, and other programs and use assistance from state and federal agencies or private, non-profits, and industry to accomplish purposes of (IIJA) and (IRA).
73.10	SC Broadband Office and SC Digital Opportunity
Add New	The Executive Budget recommends adding this new proviso to authorize the Broadband Office to add emergency procurement in accordance with Section 11-35-1570 of the 1976 Code, allow procurement of grant management services, and establish a SC Digital Opportunity department within the ORS.
73.11	SC Broadband Map and Internet Service Provider Data
Add New	The Executive Budget recommends adding this new proviso to provide information necessary to compile the county-by-county broadband mapping plan.
81.16	Local Fire Department Grants
Add New	The Executive Budget recommends adding this new proviso creating a grants committee at the Department of Labor, Licensing and Regulation, setting criteria for grant awards, and requiring external evaluation of grantees.
81.17	Meals in Emergency Operations
Add New	The Executive Budget recommends adding this proviso allowing for meals to be purchased for state employees and volunteers who are responding to emergencies.

81.18	Fire Academy Instructure Critical Needs
Add New	The Executive Budget recommending adding this proviso to allow LLR to hire any retired certified fire instructor.
82.6	Fund Balance Carry Forward
Amend	The Executive Budget recommends amending this proviso to remove references to REAL ID and Act 37 of 2021.
82.7	Real ID
Delete	The Executive Budget recommends deleting this proviso as it is no longer needed.
82.8	Electronic Verification Processing Fees
Amend	Act 60 of 2023 (S399) restructured the responsibilities of DHEC. This proviso updates agency names that are referenced.
82.10	Retention of Traceable Temporary License Plate Costs
Delete	The Executive Budget recommends deletion of this proviso as this language was codified in Act 51 of 2023.
82.14	Biennial Plates Commercial Motor Vehicles
Delete	The Executive Budget recommends deletion of this proviso as Act 37 of 2021 will be enacted on July 1, 2024.

83.5	REED Act Spending Authority
Amend (Technical)	This proviso allows the department to dispose of unused property which has federal equity and, in compliance with the Reed Act, use the funds for the Unemployment Insurance program. This amendment updates a date reference.
83.7	GED Incentive Program
Delete	The Executive Budget recommends deleting this proviso as the agency reports it is no longer needed.
84.10	General Fund Balance Carry Forward
Delete	This proviso establishes authority to carryforward authority for general funds appropriated to the agency. The proviso can be deleted as carry forward authority is grant via Proviso 84.1.
88.1	Charleston Cooper River Bridge Project
Amend (Technical)	This proviso directs State Ports Authority to pay the State Transportation Infrastructure Bank \$1,000,000 to continue the Charleston Cooper River Bridge Project. This amendment updates the fiscal year reference.
88.4	Transfer of Port of Georgetown
Delete	The Executive Budget recommends the deletion of this proviso as the transfer of the Port of Georgetown is complete.

88.7	Transfer Funds to Georgetown County
Delete	The Executive Budget recommends the deletion of this proviso as the transfer of the Port of Georgetown is complete.
88.8	Transfer of Interest in Joint Venture Analysis
Amend (Technical)	This proviso directs a report to be submitted on the Jasper Ocean Terminal. It contains a date that must be updated.
92D.1	Catastrophic Weather Event
Amend (Technical)	This proviso allows that any improvements made to homes damaged in Hurricane Matthew of 2016 or Hurricane Florence of 2018 will not be reassessed at a higher tax rate because of the assistance that was provided from the CDBG-DR funds. This amendment updates a date reference.
92D.2	Leave Balances
Amend	The Executive Budget recommends an amendment to this proviso allowing any temporary grant employees transferred from the Department of Administration's Disaster Recovery Office to the Office of Resilience who enter a full-time equivalent position to retain any leave accrued prior to the transfer.
93.14	Health Agencies Restructuring Study
Delete	The Executive Budget recommends deletion of this proviso as it was inserted in the budget prior to passage of Act 160 of 2023.
93.15	Williston Town Hall
Delete	The Executive Budget recommends deletion of this proviso as funds were redirected as intended in the proviso.

93.16 City of Barnwell Fire Department Delete The Executive Budget recommends deletion of this proviso as funds were redirected as intended in the proviso. 93.17 **SCEIS Carryforward** Add New The Executive Budget recommends adding this new proviso allowing the Department of Administration to carryforward funds for the SCEIS conversion project. 93.18 **Health Agencies Complex** Add New The Executive Budget recommends adding this new proviso directing the Department of Administration to set aside funds for the Health Agencies Complex in a separate account. These funds are to be exempt from across the board cuts and include carry forward authority. 97.6 **Annual Mapping Report** Delete This proviso directed the Comptroller General's office to provide detailed plan for how the agency would conduct an annual review of the funds and how they are mapped and what automations could be accomplished via the state's accounting system. The Executive Budget recommends deletion as all requirements have been met. 97.7 **Comptroller General Account List** Delete This proviso directed the Comptroller General's Office to provide a list of all accounts within SCEIS that have been created by the agency to the Chairman of the House Ways and Means Committee and the Chairman of the Senate Finance Committee. The Executive Budget recommends deletion as all requirements have been met.

98.9	Penalties for Non-Reporting						
Amend	This proviso allows the State Treasurer to withhold state payments, enforce fines and penalties to municipality until the required audited financial statement is received by the Treasurer. This amendment will reinstate the penalty provision.						
99.1	Fiduciary Audit						
Add New	The Executive Budget recommends adding this new proviso to suspend Section 9-16-380 regarding the solicitation and bid for a fiduciary audit. The agency plans to retain the same vendor.						
100.5	Educational Seminar Revenue						
Delete	The Executive Budget recommends deletion of this proviso as requested by the agency.						
100.14	Disasters Expenditure Status Report						
Amend	This proviso directs the Emergency Management Division to report expenditures on specific disasters. The Executive Budget recommends an amendment to change the listed disasters to a more generic term so that all disasters are reported.						
100.16	Natural Disaster FEMA Match						
Delete	The Executive Budget recommends deletion of this proviso as requested by the agency as there have not been any grant requests the past three years.						
100.22	Retention of Revenue by the South Carolina Military History Foundation						
Add New	The Executive Budget recommends adding a new proviso to authorize the Adjutant General and the South Carolina Military Museum Board to enter into agreements with the Foundation to utilize agency resources, facilities, personnel and equipment to generate revenues provided that it segregates these funds and uses the funds for support of the Museum's programs.						

100.23	Safeguarding Tomorrow Revolving Loan Fund
Add New	The Executive Budget recommends adding a new proviso to authorize SCEMD to accept grant funding provided through the Federal STORM Act, and to establish and manage a hazard mitigation revolving loan fund in accordance with the Federal STORM Act and applicable State laws, regulations, and policies.
100.24	South Carolina Military History Foundation Support
Add New	The Executive Budget recommends adding a new proviso to allow the agency's employees to assist the Foundation in such tasks as acceptance of donations and gifts, sales of gift shop merchandise, providing museum guests Foundation fundraising information, administrative support, etc.
101.4	Deferred Maintenance, Capital Projects, Ordinary Repair and Maintenance
Add New	The Executive Budget recommends adding a new proviso to manage construction projects and maintenance costs associated with the Veterans Nursing Homes transfer that was included in Act 60 of 2023 (S399).
102.13	Election Integrity and Compliance Auditor Program
Add New	The Executive Budget recommends adding this new proviso direct the commission to conduct routine and regular audits of state elections and referendums conducted by the state and all political subdivisions of the state. The results of these audits shall be publicly disclosed, on the commission's website and provided to the Governor and General Assembly no less than five (5) days after completion.
103.3	SC Health & Human Services Data Warehouse
Amend	Act 60 of 2023 (S399) restructured the responsibilities of DHEC. This proviso updates agency names that are referenced.

103.6	Revenue Forecast						
Add New	The Executive Budget recommends adding a new proviso to extend the delivery of the November revenue forecast to allow sufficient time for analysis and revenue forecast preparation.						
105.4	Annual Audit of Court Fees and Fines Reports						
Amend	This proviso requires the State Auditor to conduct a minimum of 15 audits annually of county and municipal entities. The Executive Budget recommends an amendment to change the amount of \$250,000 to \$350,000 to be able to continue doing the minimum required number of audits and the cost of contract with CPA/Accounting firms.						
106.2	Suspend SCRS & PORS Employer Contribution Rate Increase						
Delete	The Executive Budget recommends the deletion of this proviso as the SCRS and PORS Contribution rates have achieved the rates set in Section 9-1-1085 and 9-11-225.						
108.6	State Health Plan						
Conform to Funding	This proviso establishes the employer and subscriber premiums for the State Health Plan. This amendment updates the date references to ensure employer premiums increase 9.7% and subscriber premiums remain the same for Plan Year 2025.						
108.10	Covered Contraceptives						
Delete	The Executive Budget recommends deletion of this proviso as the language is included in Act 70 of 2023.						

108.12 COVID-19 Return to Work Extension

Delete

This proviso exempts retired SCRS or PORS members who return to covered employment to participate in the state's public health preparedness and response to COVID-19 from the earnings limitation. The Executive Budget recommends deletion of this proviso as it is no longer needed.

108.14 South Carolina Retiree Health Insurance Trust Fund

Amend (Technical)

This proviso suspends provisions of Section 1-11-705(I)(2) of the Code of Laws, and allows funds that would otherwise have been transferred to the South Carolina Retiree Health Insurance Trust Fund from the operating account for the State's employee health insurance program to remain in the operating account for the State's Employee health Insurance Program. This amendment updates the fiscal year reference.

108.15 Fiduciary Audit

Amend (Technical)

This proviso suspends bid solicitations for the fiduciary audit for the current fiscal. The Executive Budget recommends updating the fiscal year reference.

108.17 PORS Return to Work

Amend

This proviso allows PORS members who return to work after 12 consecutive months spent not working to maintain their license to perform duties but will be required to meet training and education requirements of the SC Law Enforcement Academy. The Executive Budget recommends updating the language to require the Law Enforcement Training Council to establish guidelines to recertify officers that have been inactive for a year or longer.

108.18 South Carolina Retirement Systems

Add New

The Executive Budget recommends adding this new proviso to close the South Carolina Retirement System to new enrollees effective December 31, 2024 and directs all new enrollees to join the State Optional Retirement Plan.

109.12 Food Manufacturing Equipment

Delete

The Executive Budget recommends deletion of this proviso as it creates a temporary one-year sales tax exemption, joining the hundreds of existing piecemeal sales tax exemptions that hurt our state's ability to compete for jobs, investment, and capital.

109.13 Renewable Fuel Credit

Delete

This proviso extends the date the taxpayer must place property or facility into service that is used for distribution or dispensing renewable fuel shall be extended to January 1, 2023. The Executive Budget recommends deleting this proviso.

109.19 Active First Responder Tax Credit

Add New

The Executive Budget recommends adding this new proviso creating a \$2,000 income tax credit for tax year 2024 to active sworn law enforcement officers, firefighters and emergency medical technicians.

110.1 Ethics Commission Website Changes

Delete

This proviso requires the Ethics Commission to obtain approval of the General Assembly prior to making changes to the agency's Reporting System. The Executive Budget recommends deleting this proviso.

110.3 Lobbyists and Lobbyist Principal Registration

Add New

The Executive Budget recommends the adding this new proviso to require any individual paid to influence decisions or actions of officials or employees of any local political subdivision of the State, to include county, city, town, municipality, school district or special purpose districts to register as a lobbyist and their employer must likewise register as a lobbyist principal.

112.1	Ports Authority Loan					
Delete	The Executive Budget recommends deletion of this proviso as funds are to be designated for the North Charleston land acquisition.					
112.2	Excess Debt Service					
Amend (Technical)	This proviso directs the State Treasurer's Office to utilize excess debt service funds to pay down general obligation bond debt. This amendment updates the fiscal year reference.					
113.2	Quarterly Distributions					
Amend (Technical)	This proviso provides guidance on the quarterly distribution of funds to local governments. This amendment updates the fiscal year reference.					
117.2	Appropriations From Funds					
Amend (Technical)	This proviso states that funds appropriated in the Act are for the current fiscal year. This amendment updates the fiscal year reference.					
117.3	Fiscal Year Definitions					
Amend (Technical)	This proviso defines "current fiscal year". This amendment updates the fiscal year reference.					
117.10	Federal Funds - DHEC, DSS, DHHS - Disallowances					
Amend	Act 60 of 2023 (S399) restructured the responsibilities of DHEC. This proviso updates agency names that are referenced.					

117.15	Allowance for Residences & Compensation Restrictions							
Amend	Act 60 of 2023 (S399) restructured the responsibilities of DHEC. This proviso updates agency names that are referenced.							
117.24	TEFRA - Tax Equity and Fiscal Responsibility Act							
Amend	Act 60 of 2023 (S399) restructured the responsibilities of DHEC. This proviso updates agency names that are referenced.							
117.73	Information Technology for Health Care							
Amend	Act 60 of 2023 (S399) restructured the responsibilities of DHEC. This proviso updates agency names that are referenced.							
117.101	Continuation of Teen Pregnancy Prevention Project Accountability							
Amend	Act 60 of 2023 (S399) restructured the responsibilities of DHEC. This proviso updates agency names that are referenced.							
117.104	Child Fatality Review							
Amend Act 60 of 2023 (S399) restructured the responsibilities of DHEC. The updates agency names that are referenced.								
117.111	Retail Facilities Revitalization Act Repeal Suspension							
Amend (Technical)	This proviso suspends the repeal of Chapter 34 of Title 6 of the 1976 Code related to property and income tax credits for rehabilitation expenses incurred during renovation of former retail or service facilities. This amendment updates the fiscal year reference.							

117.115	SCRS & PORS Trust Fund						
Amend (Technical)	This proviso directs the use of funds appropriated to the Public Employee Benefit Authority for credit given to participating employers of the South Carolina Retirement System and the Police Officers Retirement System. This amendment will update the fiscal year reference.						
117.117	Opioid Abuse Prevention and Treatment Plan						
Amend	Act 60 of 2023 (S399) restructured the responsibilities of DHEC. This proviso updates agency names that are referenced.						
117.124	Medical Marijuana Research						
Amend (Technical)	This proviso allows the University of South Carolina College of Pharmacy and the Medical University of South Carolina to conduct research on Medical Marijuana. The proviso contains a date reference that must be updated.						
117.126	School Resource Officer Critical Needs						
Amend This proviso allows retired law enforcement officers to return as Scho Resource Officers. The Executive Budget recommends a date change eligibility.							
117.129	New Savannah Bluff Lock and Dam						
Amend	Act 60 of 2023 (S399) restructured the responsibilities of DHEC. This proviso updates agency names that are referenced.						

117.131	Offshore Oil						
Amend	Act 60 of 2023 (S399) restructured the responsibilities of DHEC. This proviso updates agency names that are referenced.						
117.133	Transfer Student Credits						
Delete	This proviso directs the Commission on Higher Education and the State Board for Technical and Comprehensive Education to issue a report on transfer student credits. The Executive Budget recommends deletion of the proviso.						
117.137	Statewide Strategic Personnel Budgeting						
Amend	This proviso instructs agencies to submit HR and personnel-related budget requests to EBO and DSHR on or before September 1. The Executive Budget recommends amending this proviso to change the date to August 1.						
117.142	Employee Compensation						
Conform to Funding	The Executive Budget recommends amending this proviso to conform to funding.						
117.144	Behavioral Health Capacity						
Amend	Act 60 of 2023 (S399) restructured the responsibilities of DHEC. This proviso updates agency names that are referenced.						
117.145	Mental Health Transportation						
Amend (Technical)	This proviso appropriates funds to the Department of Mental Health for the Alternative Transportation Program to be exclusively used to provide transportation services for nonviolent individuals requiring immediate hospitalization as described in Article 5, Chapter 17, Title 44 of the 1976 Code. This amendment updates the reporting year reference.						

117.146	Rare Disease Advisory Council						
Amend	Act 60 of 2023 (S399) restructured the responsibilities of DHEC. This proviso updates agency names that are referenced.						
117.148	Electricity Market Reform						
Amend (Technical)	This proviso established the Electricity Market Reform study committee. This amendment updates the reporting year reference.						
117.149	Homestead Exemption Fund						
Amend (Technical)	This proviso was first introduced in the FY 2021-22 Appropriations Act and suspends Section 11-11-156(C) of the 1976 Code. This amendment updates the fiscal year reference.						
117.152	Disinfection and Cleaning						
Amend	Act 60 of 2023 (S399) restructured the responsibilities of DHEC. This proviso updates agency names that are referenced.						
117.154	In-State Tuition Mitigation						
Amend	This proviso provides the amount that institutions of higher education receive for tuition mitigation and the requirements to receive this funding. The Executive Budget recommends updating these amounts to conform to funding.						
117.158	Human Affairs Commission and Commission for Minority Affairs Merger Study						
Delete	This proviso directed the Department of Administration to develop a plan to merge the Human Affairs Commission and Commission for Minority Affairs. The Executive Budget recommends deletion of this proviso as the study has been submitted.						

-	
117.159	Statewide Mobile Health Units
Amend	Act 60 of 2023 (S399) restructured the responsibilities of DHEC. This proviso updates agency names that are referenced.
117.160	Palmetto Autism Study Committee
Delete	The Executive Budget recommends deletion of this proviso as the report is complete.
117.162	Licensure of Residential Treatment Facilities
Amend	Act 60 of 2023 (S399) restructured the responsibilities of DHEC. This proviso updates agency names that are referenced.
117.164	Millage Calculation
Delete	This proviso allowed municipalities to make a millage rate adjustment due to a delay in the release of the 2020 Census. The Executive Budget recommends of this proviso as it is no longer needed.
117.165	Coverage For Contraceptives
Delete	The Executive Budget recommends deletion of this proviso as the language is included in Act 70 of 2023.
117.166	Employee Retention and Recruitment
Amend	The Executive Budget recommends amending this proviso to update reporting requirements and dates.

117.168 Comptroller General Financial Accountability & Remediation Task Force Delete This proviso directed the Comptroller General's Office, in consultation with the Department of Administration, to conduct a study to evaluate the compensation and staffing of the Office and recommend the required minimum appropriations needed for the operation of the Office. It further directed the Office to present a plan for salary and staffing adjustments and other operating expenses to the Joint Bond Review Committee for review and comment before expending the funds appropriated for Office Rehabilitation. The Executive Budget recommends deletion as all requirements have been met. 117.169 **Abandoned Textile Mills** Amend (Technical) This proviso sets parameters for tax credits for Abandoned Textile Mills. It includes a date reference that must be updated. 117.170 **Program Transfer** Delete The Executive Budget recommends deletion of this proviso as implementation of this transfer is included in the FY25 Executive Budget. 117.174 JROTC Program Amend (Technical) This proviso requires a report on the status of JROTC programs in South Carolina public schools. It contains a date reference that must be updated. 117,176 **Prostate Cancer Study Committee** Delete The Executive Budget recommends deletion of this proviso as the report was submitted in FY24.

117.177 Educational Fee Waivers for In-State Students

Add New

The Executive Budget recommends adding this proviso allowing institutions of higher education to offer up to an additional four percent of students' fee waivers.

117.178 State House Complex Improvements

Add New

The Executive Budget recommends adding this new proviso to authorize the Department of Administration to produce a cost analysis study related to the burying of powerlines and infrastructure improvements on and around the State House Complex. A copy of this study shall be presented to the Governor, Chairman of House Ways and Means, and the Chairman of Senate Finance.

117.179 TikTok

Add New

The Executive Budget recommends adding this new proviso prohibiting the State's public colleges or universities from managing or having TikTok as a dedicated social media platform presence for communication purposes. A public college or university that has the social media platform TikTok shall return to the state an amount equal to ten percent of the funds appropriated to the college or university.

118.1 Year End Cutoff

Amend (Technical)

This proviso sets the year end cut-off dates for processing payments. This amendment updates the fiscal year reference.

118.9 Tax Relief Reserve Fund

Amend (Technical)

This proviso establishes the Tax Relief Reserve Fund to provide tax relief to businesses and individuals. This amendment updates the fiscal year reference.

118.17	Nonrecurring Revenue
Conform to Funding	The Executive Budget recommends deleting this proviso that contains the nonrecurring appropriations for the previous fiscal year.
118.19	Bull Street Corridor Relocation
Delete	The Executive Budget recommends deleting this proviso as the RFP and requirements have been completed.
118.20	Bull Street Corridor Relocation
Add New	The Executive Budget recommends adding this proviso to address funding of the Bull Street Corridor Relocation project.
118.21	Nonrecurring Revenue
Add New	The Executive Budget recommends adding this proviso to appropriate nonrecurring revenue sources for Fiscal Year 2024-25.

This page intentionally blank.



Summary Control Document

Updated 01/04/2			1	I							$\overline{}$
Updated 01/04/24	01/04/24 SUMMARY CONTROL DOCUMENT					Gove	rnor's Evecutive	Rudget			-
		FY 2024-2025 Appropriation Bill		Governor's Executive Budget							-
		The state of the s			Sta	to		Federal	Other	Total	1
					Jia	FY 2023-24	I	reuerai	Other	Total	1
		The Summary Control Document is the SC Department of Administration - Executive Budget Office's				Capital					+
		attempt to maintain a historical record in summary form reflecting the Governor's Budget recommendations	FY 2024-25	Part 1A	Nonrecurring	Reserve					+
		It is not intended to be construed as a binding, legal document.	Agency	Recurring Funds	Proviso	Fund	Total	Federal	Other	Total	1
Line		, , , , , , , , , , , , , , , , , , ,	Beginning Base				State Funds	Funds	Funds	Funds	Line
											\vdash
1	ESTIM	ATED REVENUES									1
2		General Fund Revenue (BEA Forecast 11/16/2023)		13,214,175,000			13,214,175,000			13,214,175,000	2
3		Less: Transfer to Tax Relief Trust Fund/Res Prop Tax [Capped at FY 01-02 Level]		(800,815,175)			(800,815,175)			(800,815,175) 3
4		General Fund Revenue (Net of Tax Relief Transfer)		12,413,359,825			12,413,359,825			12,413,359,825	4
5							-				5
6		Net General Fund Revenue Available for Appropriation		12,413,359,825			12,413,359,825			12,413,359,825	6
7		PP VP									7
8		Less: FY 2023-24 Appropriation Base		(11,636,468,009)			(11,636,468,009)			(11,636,468,009) 8
9		Ecos. 11 2020 24 Appropriation base		(11,030,400,003)			(11,030,400,003)			(11,030,400,003	9
10		"New" Recurring Revenue		776,891,816		-	776,891,816			776,891,816	10
11		The meaning neverse		770,031,010			770,031,010			770,031,010	11
12		ENHANCEMENTS AND ADJUSTMENTS:		1		1		l			12
13		Incremental Income Tax Rate Reduction (6.4% to 6.3%)	1	(99,807,000)			(99,807,000)			(99,807,000) 13
14		\$2,000 Income Tax Credit for First Responders	1	(39,566,000)	1	1	(39,566,000)			(39,566,000) 14
15		Teacher Supplies Proviso 1A.9		(879,000)			(879,000)			(879,000) 15
16		- coord approx - critical and		(5.5,000)	1	1	(5.5,000)			(5.5,000	16
17		Subtotal, Enhancements and Adjustments		(140,252,000)			(140,252,000)			(140,252,000) 17
18				(=::,=:=,:::)			(= :0,=0=,000)			(= :0,=0=,000	18
19		Subtotal, Part I Revenues		636,639,816		_	636,639,816			636,639,816	
20				,,.						,,,,,,	20
21		NONRECURRING REVENUES									21
22		FY 2023-24 Capital Reserve Fund				390,131,763	390,131,763			390,131,763	22
23		FY 2022-23 Contingency Reserve Fund			57,879,811	330,131,703	57,879,811			57,879,811	
24		Projected FY 2023-24 General Fund Surplus			448,122,259		448,122,259			448,122,259	
25		FY 2023-24 Excess Debt Service			5,151,700		5,151,700			5,151,700	
26		FY 2023-24 Excess Statewide Employee Benefits			7,674,703		7,674,703			7,674,703	26
27		COVID-19 Vaccine Reserve Fund (Act 2 of 2021)			74,500,000		74,500,000			74,500,000	
28		Litigation Recovery			1,193,087		1,193,087			1,193,087	28
29		Less: General Reserve Contribution (6.0%) (FY2024-25 Balance = \$739,567,764)			(24,326,198)		(24,326,198)			(24,326,198	
30		Less: Additional General Reserve Contribution (\$739,567,764+\$54,295,155 = \$793,862,919)			(54,295,155)		(54,295,155)			(54,295,155) 30
31							, , , ,				31
32											32
33											33
34		Subtotal, Nonrecurring Revenues		-	515,900,207	390,131,763	906,031,970			906,031,970	34
35											35
36		FEDERAL & OTHER FUNDS REVENUE PROJECTIONS SUPPORTING APPROPRIATIONS									36
37		FY 2023-24 Base						13,204,898,519	13,377,670,073	26,582,568,592	37
38		FY 2024-25 Adjustment						347,475,151	143,275,545	490,750,696	38
39		FY 2024-25 Projected EIA Revenue Increase (See EIA Section)							75,861,000	75,861,000	39
40		FY 2024-25 Lottery Revenue (See Lottery Section)							560,665,452	560,665,452	40
41											41
42		Subtotal, Federal & Other Funds Revenue					-	13,552,373,670	14,157,472,070	27,709,845,740	42
43											43
44		TOTAL "NEW" FUNDS		636,639,816	515,900,207	390,131,763	1,542,671,786	347,475,151	779,801,997	2,669,948,934	44
45											45
46		TOTAL ALLOCATIONS									46
47		Recurring Allocations		636,639,816	-	-	636,639,816	13,552,373,670	14,157,472,070	39,982,953,565	47
48		Nonrecurring Allocations			515,900,207		906,031,970			906,031,970	
49		GRAND TOTAL RECOMMENDED ALLOCATIONS	11,636,468,009	636,639,816	515,900,207	390,131,763	1,542,671,786	13,552,373,670	14,157,472,070	40,888,985,535	49
50											50
51		RESIDUAL BALANCE									51
52		RESIDUAL—Recurring Appropriations		-	-	-	-	-	-	-	52
53		RESIDUAL—EIA		-	-	-	-	-		1	53
54		RESIDUAL—LOTTERY		-	-	-	-	-		1	54
55		RESIDUAL—Nonrecurring Appropriations		-	-	-	-	-	-	•	55
56											56
57		GRAND TOTAL RESIDUAL NOT ALLOCATED		-	-	-	-	<u> </u>			57
58											58
59											59

Updated	01/04/24		SUMMARY CONTROL DOCUMENT FY 2024-2025 Appropriation Bill				Gove	ernor's Executive	Budget			
			F1 2024-2023 Appropriation bill			Stat	e		Federal	Other	Total	
							FY 2023-24					
			The Summary Control Document is the SC Department of Administration - Executive Budget Office's				Capital					
			attempt to maintain a historical record in summary form reflecting the Governor's Budget recommendations	FY 2024-25	Part 1A	Nonrecurring	Reserve			2.1		1
13			It is not intended to be construed as a binding, legal document.	Agency	Recurring Funds	Proviso	Fund	Total	Federal	Other	Total	1:
Line				Beginning Base				State Funds	Funds	Funds	Funds	Line
120			School Buses			12,000,000		12,000,000			12,000,000	_
121			School Mapping			5,000,000		5,000,000			5,000,000	
122			High Quality Instructional Materials			100,000,000		100,000,000			100,000,000	_
123 124			Bus Driver Retention Bonus			10,582,500 20,000,000		10,582,500 20,000,000			10,582,500 20,000,000	
125			School Facilities Safety Upgrades Education Scholarship Trust Fund			30,000,000		30,000,000			30,000,000	
126			Education Scholarship Trust Fund			30,000,000		30,000,000			30,000,000	126
127												127
128			Federal Funds Adjustments:									128
129			First Steps Federal Funds Adjustments						3,627,070		3,627,070	129
130									0,021,010		2,22.,2.2	130
131			Other Funds Adjustments:									131
132			EIA Adjustments							75,861,000	75,861,000	132
133			First Steps Other Funds Adjustments							14,056,540	14,056,540	133
134												134
135			SUBTOTAL INCREMENTAL ADJUSTMENTS		250,000,000	177,582,500	-	427,582,500	3,627,070	89,917,540	521,127,110	135
136			SUBTOTAL STATE DEPARTMENT OF EDUCATION		4,264,719,112			4,442,301,612	2,682,827,956	1,315,556,778	8,440,686,346	136
137												137
138	H660	3	Lottery Expenditure Account (See Lottery Section for Appropriations)							608,642,985	608,642,985	138
139			Other Funds:									139
140			FY 2024-25 Lottery Projected Expenditures							(47,977,533)	(47,977,533)) 140
141												141
142			SUBTOTAL INCREMENTAL ADJUSTMENTS		-	-	-	-		(47,977,533)	(47,977,533)) 142
143			SUBTOTAL LOTTERY EXPENDITURE ACCOUNT		-			-		560,665,452	560,665,452	143
144												144
145	A850	4	Education Oversight Committee							1,793,242	1,793,242	_
146			State Funds Adjustments:									146
147			Higher Education Study			3,000,000		3,000,000			3,000,000	
148			Other Fred All decide									148
149 150			Other Funds Adjustments:									149 150
151										-		151
152			SUBTOTAL INCREMENTAL ADJUSTMENTS		_	3,000,000		3,000,000		1	3,000,000	
153			SUBTOTAL EDUCATION OVERSIGHT COMMITTEE			3,000,000		3,000,000		1,793,242	4,793,242	153
154			SOUTH A LEGISTION OF ENSIGHT COMMITTEE					3,000,000		1,755,242	4,733,242	154
155	H710	5	Wil Lou Gray Opportunity School	8,460,952				8,460,952	240,000	985,321	9,686,273	_
156	11710		State Funds Adjustments:	0,400,552				0,400,552	240,000	303,321	3,000,273	156
157			Residential Retention		150,000			150,000			150,000	
158			Security Service		130,000	350,000		350,000			350,000	
159			···· q··· ··	1		330,030		333,000			330,000	159
160												160
161			Federal Funds Adjustments:	1								161
162								-				162
163			Other Funds Adjustments:									163
164												164
165												165
166			SUBTOTAL INCREMENTAL ADJUSTMENTS		150,000	350,000	-	500,000			500,000	
167			SUBTOTAL WIL LOU GRAY OPPORTUNITY SCHOOL	<u> </u>	8,610,952			8,960,952	240,000	985,321	10,186,273	
168									_		·	168
169	H750	6	School for the Deaf & Blind	18,855,157				18,855,157	1,739,000	11,770,455	32,364,612	
170			State Funds Adjustments:									170
171			Campus Wide HVAC			1,500,000		1,500,000			1,500,000	
172			Campus Wide Improvements			1,400,000		1,400,000			1,400,000	
173			Bus and Fleet Vehicle Purchase			1,000,000		1,000,000			1,000,000	
174			Bus Awnings/Covered Walkway			340,000		340,000			340,000	
175												17
					Ī							17
176												
176 177 178			Federal Funds Adjustments:									177

Updated	01/04/24											
			SUMMARY CONTROL DOCUMENT				Gove	rnor's Executive	Budget			
			FY 2024-2025 Appropriation Bill									
						Sta			Federal	Other	Total	
							FY 2023-24					
			The Summary Control Document is the SC Department of Administration - Executive Budget Office's attempt to maintain a historical record in summary form reflecting the Governor's Budget recommendations	FY 2024-25	Part 1A	Nonrecurring	Capital Reserve					
			It is not intended to be construed as a binding, legal document.	Agency	Recurring Funds	Proviso	Fund	Total	Federal	Other	Total	
Line				Beginning Base				State Funds	Funds	Funds	Funds	Line
180			Other Funds Adjustments:									180
181												181
182			SUBTOTAL INCREMENTAL ADJUSTMENTS		-	4,240,000	-	4,240,000			4,240,000	182
183			SUBTOTAL SCHOOL FOR DEAF & BLIND		18,855,157			23,095,157	1,739,000	11,770,455	36,604,612	183
184	1420	-						=======				184
185 186	L120	7	Governor's School for Agriculture at John de la Howe School State Funds Adjustments:	7,592,133				7,592,133	353,227	784,047	8,729,407	185 186
187			Additional staff for residential halls & the Meat Processing Lab		500,000			500,000			500,000	187
188			School bus, tractor, and hay baler request		300,000	300,000		300,000			300,000	188
189						220,000		550,550			220,022	189
190			Federal Funds Adjustments:									190
191												191
192			Other Funds Adjustments:									192
193									ļl			193
194			SUBTOTAL INCREMENTAL ADJUSTMENTS		500,000	300,000	-	800,000			800,000	194
195		1	SUBTOTAL JOHN DE LA HOWE SCHOOL		8,092,133			8,392,133	353,227	784,047	9,529,407	195
196 197	U670		Educational Television Commission	0.202.504				0.202.504	200,000	24 245 000	22 740 564	196 197
197	H670	8	State Funds Adjustments:	9,303,561				9,303,561	200,000	24,215,000	33,718,561	197
199			SCETV Statewide Transparency Services		410,705			410,705			410,705	199
200			Deferred Maintenance - HVAC		410,703	10,000,000		10,000,000	1		10,000,000	200
201			SCETV Statewide Transparency Services			1,000,000		1,000,000			1,000,000	201
202			. ,									202
203			Federal Funds Adjustments:									203
204												204
205												205
206			Other Funds Adjustments:									206
207												207 208
209			SUBTOTAL INCREMENTAL ADJUSTMENTS		410,705	11,000,000		11,410,705			11,410,705	209
210			SUBTOTAL EDUCATIONAL TELEVISION COMMISSION		9,714,266	11,000,000		20,714,266	200,000	24,215,000	45,129,266	210
211					57: = :,===					= 1,==0,000	,==,==	211
212	H640	9	Governor's School for Arts and Humanities	11,030,338				11,030,338		1,004,771	12,035,109	212
213			State Funds Adjustments:									213
214												214
215			Increase FTE: Conversion of 4 Faculty/Staff Positions (No Cost)									215
216								-				216
217			Federal Funds Adjustments:		<u> </u>							217
218 219			Other Funds Adjustments:						 			218 219
219			<u>varier i unus Aujusariterus.</u>	1	1				 			219
221			SUBTOTAL INCREMENTAL ADJUSTMENTS	1	-	-	-	-				221
222			SUBTOTAL GOVERNOR'S SCHOOL FOR ARTS AND HUMANITIES	1	11,030,338			11,030,338		1,004,771	12,035,109	222
223												223
224	H650	10	Governor's School for Science and Mathematics	16,405,003				16,405,003		1,246,500	17,651,503	224
225			State Funds Adjustments:									225
226												226
227												227
228		-	Federal Funds Adjustments:	1	.				ļ — — !			228
229			Other Funds Adjustments:	1					 			229 230
230		1	Other Funds Adjustments:	1					 			230
232			SUBTOTAL INCREMENTAL ADJUSTMENTS		_	_	_	_	 			232
233			SUBTOTAL GOVERNOR'S SCHOOL FOR SCIENCE AND MATHEMATICS		16,405,003	-	-	16,405,003		1,246,500	17,651,503	233
234		i –		i	2,122,200			.,,		,,	,,	234
235	H030	11	Commission on Higher Education (Also see Lottery Section)	41,425,346				41,425,346	4,889,832	5,712,688	52,027,866	235
236			State Funds Adjustments:	, ,,,,,,				, ,,,,,,,			,- ,	236
237			GEAR UP		(177,201)			(177,201)			(177,201)	237
238			Savannah River National Lab			20,000,000		20,000,000			20,000,000	238
239	1											239

Undeted	01/04/24			I								$\overline{}$
Updated	01/04/24		SUMMARY CONTROL DOCUMENT				Gove	rnor's Executive	Rudget			
			FY 2024-2025 Appropriation Bill		1		dove	illoi 3 LACCULIVE	Duuget			
			202 · 2025 ›							0.1		1
						Sta			Federal	Other	Total	4
							FY 2023-24					
			The Summary Control Document is the SC Department of Administration - Executive Budget Office's	FY 2024-25	Dort 1A	Nonrocurring	Capital					-
			attempt to maintain a historical record in summary form reflecting the Governor's Budget recommendations It is not intended to be construed as a binding, legal document.		Part 1A Recurring Funds	Nonrecurring Proviso	Reserve Fund	Total	Federal	Other	Total	
Line			it is not intended to be constitued as a among, regar document.	Agency Beginning Base	Reculting runus	FIOVISO	Fullu	State Funds	Funds	Funds	Funds	Line
				Deginning base				State Fullus	Tulius	i unus	Tulius	
240			Federal Funds Adjustments:									240
241			GEAR UP						(3,443,600)		(3,443,600)	241
242												242
243			Other Funds Adjustments:						4			243
244			Americorps Grants						(160,000)		(160,000)	244
245												245
246			SUBTOTAL INCREMENTAL ADJUSTMENTS		(177,201)	20,000,000	-	19,822,799	(3,603,600)		16,219,199	246
247			SUBTOTAL COMMISSION ON HIGHER EDUCATION		41,248,145			61,248,145	1,286,232	5,712,688	68,247,065	247
248												248
249	H060	12	Higher Education Tuition Grants (Also See Lottery Section)	28,242,340				28,242,340		16,250,000	44,492,340	249
250			State Funds Adjustments:									250
251			State Employer Contributions		10,000			10,000			10,000	251
252												252
253			Federal Funds Adjustments:									253
254												254
255			Other Funds Adjustments:									255
256												256
257												257
258			SUBTOTAL INCREMENTAL ADJUSTMENTS		10,000	-	-	10,000			10,000	258
259			SUBTOTAL TUITION GRANTS		28,252,340			28,252,340		16,250,000	44,502,340	259
260												260
261			HIGHER EDUCATION INSTITUTIONS									261
262	H090	13	Citadel	21,830,694				21,830,694	37,583,252	119,739,164	179,153,110	262
263			State Funds Adjustments:									263
264			Tuition Mitigation		982,381			982,381			982,381	264
265			Maintenance, Renovation, and Replacement				3,000,000	3,000,000			3,000,000	265
266												266
267												267
268			Federal Funds Adjustments:									268
269			Federal Funds Authorization Increase						1,691,246		1,691,246	269
270									, , , ,		, , , , ,	270
271			Other Funds Adjustments:									271
272			Other Funds Authorization Increase							5,388,262	5,388,262	272
273										.,,	.,,	273
274			SUBTOTAL INCREMENTAL ADJUSTMENTS		982,381	-	3,000,000	3,982,381	1,691,246	5,388,262	11,061,889	274
275			SUBTOTAL CITADEL		22,813,075		,,,,,,,,,,,,,,,,,,,,,,,,,,,,,,,,,,,,,,,	25,813,075	39,274,498	125,127,426	190,214,999	275
276								-,,-		, ,		276
277	H120	14	Clemson	172,656,734				172,656,734	178,575,788	1,259,198,590	1,610,431,112	277
278	11120		State Funds Adjustments:	172,030,734				172,030,734	170,373,700	1,233,130,330	1,010,431,112	278
279			Tuition Mitigation		7,769,553			7,769,553			7,769,553	279
280			College of Veterinary Medicine		7,703,333		70,000,000	70,000,000			70,000,000	280
281		1		1	1	1	. 2,200,000	. 3,000,000			. 5,555,500	281
282		1			1							282
283		1	Federal Funds Adjustments:		1							283
284		1	Changes to Federal Restricted Funds in the I.B. E&G Restricted and III. Employee Benefits Budgets	1	1				44,541,736		44,541,736	284
285		1	Changes to Federal Funds in the I.A. E&G Unrestricted Budgets	1	1				12,180,470		12,180,470	285
286			STORES TO A SECURIT WHICH IN THE EAST OFFICE ORDER	1	1				12,100,470		12,100,470	286
287			Other Funds Adjustments:	1		1						287
288		1	Changes to Other Earmarked Funds in I.A E&G Unrestricted and III. Employee Benefits		1					7,719,064	7,719,064	288
289		1	Changes to Other Earmarked Funds in II. Auxiliary Enterprises and III. Employee Benefits Budgets		1					45,401,106	45,401,106	289
290		1	Changes to Other Restricted Funds in I. B E&G Restricted and III. Employee Benefits	1						39,082,435	39,082,435	
291		1	2 0-2. 12 2 3 Nestrock Carlot in the East restricted and in Employee benefits							55,002,733	33,002,433	291
292		1		1								292
293		+		1	1							293
293		+	SUBTOTAL INCREMENTAL ADJUSTMENTS		7,769,553	-	70,000,000	77,769,553	56,722,206	92,202,605	226,694,364	293
294		1	SUBTOTAL CLEMSON		180,426,287	-	70,000,000	250,426,287	235,297,994	1,351,401,195	1,837,125,476	295
296	 	1	DOD TO THE CELINOTH	1	100,420,207	1		230,420,207	233,231,334	1,551,401,193	1,037,123,470	296
296	H150	15	University of Charleston	51,066,453	1			51,066,453	19,500,000	223,062,766	293,629,219	296
297	птэл	15		51,066,453	1			51,066,453	19,500,000	223,062,766	293,629,219	297
		1	State Funds Adjustments:		2 207 000			2 207 000			2 207 000	
299		1	Tuition Mitigation	1	2,297,990	1		2,297,990			2,297,990	299

Updated	01/04/24		SUMMARY CONTROL DOCUMENT		Governor's Executive Budget							
			FY 2024-2025 Appropriation Bill									
						Sta			Federal	Other	Total	
			The Course Could be a set in the COD and a set of Administrative Execution Detail Officials				FY 2023-24					
			The Summary Control Document is the SC Department of Administration - Executive Budget Office's attempt to maintain a historical record in summary form reflecting the Governor's Budget recommendations	FY 2024-25	Part 1A	Nonrecurring	Capital Reserve					
			It is not intended to be construed as a binding, legal document.	Agency	Recurring Funds	Proviso	Fund	Total	Federal	Other	Total	
Line				Beginning Base				State Funds	Funds	Funds	Funds	Line
361			Other Funds Adjustments:									361
362 363												362 363
364			SUBTOTAL INCREMENTAL ADJUSTMENTS		1,084,936	-	3,000,000	4,084,936			4,084,936	364
365			SUBTOTAL SC STATE		25,194,635		3,000,000	28,194,635	65,000,000	57,056,047	150,250,682	365
366												366
367			USC System									367
368 369	H270		-Columbia	262,854,227				262,854,227	208,603,631	995,529,343	1,466,987,201	368 369
370			State Funds Adjustments: Tuition Mitigation		11,828,440			11,828,440			11,828,440	370
371			Health Sciences Campus		11,020,110		35,000,000	35,000,000			35,000,000	371
372			Anne Frank Center		500,000	500,000		1,000,000			1,000,000	372
373			Center for Civil Rights History and Research				1,000,000	1,000,000			1,000,000	373
374			Federal Funds Adjustments:	1								374 375
375 376			receran runus Aujusunents.	1								375
377			Other Funds Adjustments:									377
378			Other Funds Authorization							90,000,000	90,000,000	378
379												379
380 381			SUBTOTAL INCREMENTAL ADJUSTMENTS SUBTOTAL USC COLUMBIA		12,328,440	500,000	36,000,000	48,828,440	200 002 024	90,000,000	138,828,440	380 381
382			SUBTOTAL USC COLUMBIA	1	275,182,667			311,682,667	208,603,631	1,085,529,343	1,605,815,641	382
383	H290	20B	-Aiken	21,051,956				21,051,956	12,500,000	41,457,362	75,009,318	383
384			State Funds Adjustments:	==,00=,000				==,00=,000	22,000,000	12,101,002	,	384
385			Tuition Mitigation		947,338			947,338			947,338	385
386			Maintenance, Renovation, and Replacement				3,000,000	3,000,000			3,000,000	386
387 388			Federal Funds Adjustments:									387 388
389			rederal runus Adjustinents.									389
390			Other Funds Adjustments:									390
391												391
392			SUBTOTAL INCREMENTAL ADJUSTMENTS		947,338	-	3,000,000	3,947,338			3,947,338	392
393 394			SUBTOTAL USC AIKEN		21,999,294			24,999,294	12,500,000	41,457,362	78,956,656	393 394
395	H340	20C	-Upstate	31,079,096				31,079,096	18,950,838	68,376,142	118,406,076	395
396	11516		State Funds Adjustments:	31,073,030				31,073,030	10,550,050	00,070,112	110, 100,070	396
397			Tuition Mitigation		1,398,559			1,398,559			1,398,559	397
398			Maintenance, Renovation, and Replacement				3,000,000	3,000,000			3,000,000	398
399 400			Federal Funds Adjustments:	1								399 400
400			темент пина лијизанена.									400
402			Other Funds Adjustments:									402
403												403
404			CURTOTAL INCREMENTAL ADMICTMENTS									404
405 406			SUBTOTAL INCREMENTAL ADJUSTMENTS SUBTOTAL USC UPSTATE		1,398,559 32,477,655	-	3,000,000	4,398,559 35,477,655	18,950,838	68,376,142	4,398,559 122,804,635	405 406
406			SOUTOTAL GOL OF STATE	<u> </u>	32,477,055			33,477,055	10,950,838	00,3/0,142	122,804,035	406
408	H360	20D	-Beaufort	14,196,856				14,196,856	7,977,915	27,307,011	49,481,782	408
409			State Funds Adjustments:									409
410			Tuition Mitigation		638,859			638,859			638,859	410
411			Maintenance, Renovation, and Replacement	1			3,000,000	3,000,000			3,000,000	411 412
412 413			Federal Funds Adjustments:	1								412
414				1								414
415			Other Funds Adjustments:									415
416												416
417			CUDTOTAL INCOPAGNITAL ADJUCTAGENTS		620.0=2		2,000,000	2 620 0=2			2 620 650	417
418 419			SUBTOTAL INCREMENTAL ADJUSTMENTS SUBTOTAL USC BEAUFORT	1	638,859 14,835,715	-	3,000,000	3,638,859 17,835,715	7,977,915	27,307,011	3,638,859 53,120,641	418 419
420				1	14,000,710			27,000,710	.,5,1,515	2,,50,,011	55,120,041	420

Updated	01/04/24											
			SUMMARY CONTROL DOCUMENT				Gove	ernor's Executive	Budget		!	
			FY 2024-2025 Appropriation Bill									
						Stat			Federal	Other	Total	
						ļ	FY 2023-24		.			
			The Summary Control Document is the SC Department of Administration - Executive Budget Office's	EV 2024 2E	Down 1.4	Name	Capital		<u> </u>			
			attempt to maintain a historical record in summary form reflecting the Governor's Budget recommendations It is not intended to be construed as a binding, legal document.	FY 2024-25	Part 1A	Nonrecurring Proviso	Reserve Fund	Total	Federal	Other	Total	1
Line			it is not intended to be construed as a binding, legal document.	Agency Beginning Base	Recurring Funds	Proviso	Fulla	State Funds	Funds	Funds	Funds	Line
						 '						_
421	H370	20E	-Lancaster	9,602,023		ļ'		9,602,023	4,390,048	13,784,453	27,776,524	421
422			State Funds Adjustments:			<u> </u>			1			422
423			Tuition Mitigation		432,091	ļ		432,091	i		432,091	423
424			Maintenance, Renovation, and Replacement			ļ'	1,000,000	1,000,000	i	-	1,000,000	424
425						<u> </u>			1			425
426			Federal Funds Adjustments:			ļ!			!			426
427						ļ!			!			427
428			Other Funds Adjustments:			<u> </u>			1			428
429						<u> </u>			1			429
430						 '						430
431			SUBTOTAL INCREMENTAL ADJUSTMENTS		432,091	-	1,000,000	1,432,091			1,432,091	431
432			SUBTOTAL USC LANCASTER		10,034,114			11,034,114	4,390,048	13,784,453	29,208,615	432
433						ļ			.			433
434	H380	20F	-Salkehatchie	5,394,482		<u> </u>		5,394,482	3,880,454	8,373,545	17,648,481	434
435			State Funds Adjustments:			ļ						435
436		1	Tuition Mitigation		242,752	ļ	ļ	242,752			242,752	436
437			Maintenance, Renovation, and Replacement			ļ	1,000,000	1,000,000			1,000,000	437
438						ļ			1			438
439						ļ			1			439
440			Federal Funds Adjustments:			ļ			1			440
441						ļ			1			441
442			Other Funds Adjustments:			ļ			1			442
443									1			443
444						<u> </u>			ı			444
445			SUBTOTAL INCREMENTAL ADJUSTMENTS		242,752	-	1,000,000	1,242,752	ı		1,242,752	445
446			SUBTOTAL USC SALKEHATCHIE		5,637,234			6,637,234	3,880,454	8,373,545	18,891,233	446
447						<u> </u>			i	1		447
448	H390	20G	-Sumter	8,934,438				8,934,438	3,206,397	10,419,706	22,560,541	448
449			State Funds Adjustments:						i			449
450			Tuition Mitigation		402,050			402,050	į .		402,050	450
451			Maintenance, Renovation, and Replacement				1,000,000	1,000,000	i		1,000,000	451
452									i			452
453			Federal Funds Adjustments:			<u> </u>			i	1		453
454						<u> </u>			i	1		454
455			Other Funds Adjustments:			<u> </u>			i	1		455
456									i			456
457						<u> </u>			i .			457
458			SUBTOTAL INCREMENTAL ADJUSTMENTS		402,050	- '	1,000,000	1,402,050	ı		1,402,050	458
459			SUBTOTAL USC SUMTER		9,336,488			10,336,488	3,206,397	10,419,706	23,962,591	459
460												460
461	H400	20H	-Union	5,435,611				5,435,611	1,928,258	6,661,055	14,024,924	461
462			State Funds Adjustments:									462
463			Tuition Mitigation		244,602			244,602			244,602	463
464			Maintenance, Renovation, and Replacement				1,000,000	1,000,000			1,000,000	464
465		1				ļ						465
466						ļ						466
467			Federal Funds Adjustments:			ļ						467
468		<u> </u>				ļ						468
469		1	Other Funds Adjustments:			ļ						469
470		1				ļ	/			<u> </u>		470
471		1		1		ļ				,l		471
472			SUBTOTAL INCREMENTAL ADJUSTMENTS		244,602	-	1,000,000	1,244,602		,	1,244,602	472
473			SUBTOTAL USC UNION	<u> </u>	5,680,213	ļ		6,680,213	1,928,258	6,661,055	15,269,526	473
474												474
475	H470	21	Winthrop	33,677,016				33,677,016	51,197,500	101,316,555	186,191,071	475
476			State Funds Adjustments:									476
477			Tuition Mitigation		1,515,466			1,515,466			1,515,466	
478			Maintenance, Renovation, and Replacement				3,000,000	3,000,000		1	3,000,000	
4			I									
479 480						l						479 480

Updated	01/04/24		SUMMARY CONTROL DOCUMENT		Governor's Executive Budget							
			FY 2024-2025 Appropriation Bill			· ·		1	FodI	Outre	Tot-1	1
						Stat	FY 2023-24		Federal	Other	Total	-
			The Summary Control Document is the SC Department of Administration - Executive Budget Office's				Capital					
-			attempt to maintain a historical record in summary form reflecting the Governor's Budget recommendations It is not intended to be construed as a binding, legal document.	FY 2024-25 Agency	Part 1A Recurring Funds	Nonrecurring Proviso	Reserve Fund	Total	Federal	Other	Total	-
Line			it is not intended to be construed as a binding, regal document.	Beginning Base	Recuiring runus	FIOVISO	Fullu	State Funds	Funds	Funds	Funds	Line
541												541
542												542
543 544			SUBTOTAL INCREMENTAL ADJUSTMENTS SUBTOTAL DEPT OF ARCHIVES & HISTORY		250,000 5,847,579	3,000,000	-	3,250,000 8,847,579	897,583	1,294,158	3,250,000 11,039,320	
545			posteria ser i or America di Instanti		3,017,373			0,017,575	037,303	1,23 1,130	11,055,520	545
546	H870	27	State Library	20,166,733				20,166,733	2,701,146	267,000	23,134,879	546
547 548			State Funds Adjustments:									547 548
548			Federal Funds Adjustments:									548
550												550
551			Other Funds Adjustments:									551
552 553												552 553
554			SUBTOTAL INCREMENTAL ADJUSTMENTS		-	-		-				554
555			SUBTOTAL STATE LIBRARY		20,166,733			20,166,733	2,701,146	267,000	23,134,879	555
556												556
557 558	H910	28	Arts Commission State Funds Adjustments:	9,008,696				9,008,696	1,335,641	148,707	10,493,044	557 558
559			State Funds Adjustments.									559
560			Federal Funds Adjustments:									560
561 562			Other Funds Adjustments:									561 562
563			Other runus Aujustments.									563
564												564
565			SUBTOTAL INCREMENTAL ADJUSTMENTS		-	-	-					565
566 567			SUBTOTAL ARTS COMMISSION	+	9,008,696			9,008,696	1,335,641	148,707	10,493,044	566 567
568	H950	29	State Museum (State Museum Commission)	6,434,088				6,434,088		3,100,000	9,534,088	568
569			State Funds Adjustments:									569
570			Retention and Recruitment Support		292,520			292,520			292,520	570 571
571 572			Federal Funds Adjustments:									572
573												573
574			Other Funds Adjustments:									574
575 576				1								575 576
577			SUBTOTAL INCREMENTAL ADJUSTMENTS		292,520	-	-	292,520			292,520	577
578			SUBTOTAL STATE MUSEUM		6,726,608			6,726,608		3,100,000	9,826,608	
579	11000	20	Confedente Della Desarra d Military Manager Commission	4 442 040				4 442 040		440.252	4 522 074	579 580
580 581	H960	30	Confederate Relic Room and Military Museum Commission State Funds Adjustments:	1,112,819				1,112,819		419,252	1,532,071	581
582												582
583			Other Funds Adjustments:									583
584 585				1								584 585
586			SUBTOTAL INCREMENTAL ADJUSTMENTS		-	-	-	-				586
587			SUBTOTAL CONFEDERATE RELIC ROOM AND MILITARY MUSEUM COMMISSION		1,112,819		-	1,112,819		419,252	1,532,071	587
588 589	IUCO	21	Department of Bublic Health	111 004 444				111,084,141	251 474 770	150.010.301	E12 274 100	588 589
599	J060	31	Department of Public Health State Funds Adjustments:	111,084,141				111,084,141	251,471,778	150,818,261	513,374,180	590
591			Fiscal Impact of Restructuring - IT		4,175,796	11,762,458		15,938,254			15,938,254	591
592			Fiscal Impact of Restructuring - Facilities		347,000	3,737,000		4,084,000			4,084,000	
593 594			Funding for Federal and Other-Funded Nursing FTE Salary Increases	1	5,062,803			5,062,803			5,062,803	593 594
595			Federal Funds Adjustments:	1								595
596												596
597 598			Other Funds Adjustments:									597 598
599			SUBTOTAL INCREMENTAL ADJUSTMENTS		9,585,599	15,499,458	-	25,085,057			25,085,057	599
600			SUBTOTAL DEPARTMENT OF PUBLIC HEALTH		120,669,740			136,169,198	251,471,778	150,818,261	538,459,237	600

Updated (01/04/24						_					
			SUMMARY CONTROL DOCUMENT FY 2024-2025 Appropriation Bill				Gove	ernor's Executive	Budget			
						Sta	te		Federal	Other	Total	
							FY 2023-24					
			The Summary Control Document is the SC Department of Administration - Executive Budget Office's	FV 2024 2F	D+ 1.4	Nama	Capital					
			attempt to maintain a historical record in summary form reflecting the Governor's Budget recommendations It is not intended to be construed as a binding, legal document.	FY 2024-25 Agency	Part 1A Recurring Funds	Nonrecurring Proviso	Reserve Fund	Total	Federal	Other	Total	
Line			······································	Beginning Base				State Funds	Funds	Funds	Funds	Line
601												601
602	H730	32	Vocational Rehabilitation	19,299,293				19,299,293	122,342,107	35,340,201	176,981,601	602
603			State Funds Adjustments:									603
604 605			Federal Funds Adjustments:									604 605
606			Bonus Pay - Federal Authorization						3,815,000		3,815,000	606
607												607
608			Other Funds Adjustments:									608
609 610												609 610
611			SUBTOTAL INCREMENTAL ADJUSTMENTS		_		-	_	3,815,000		3,815,000	611
612			SUBTOTAL VOCATIONAL REHABILITATION		19,299,293			19,299,293	126,157,107	35,340,201	180,796,601	612
613												613
614	J020		Department of Health & Human Services	2,070,137,254				2,070,137,254	7,574,251,108	1,687,264,750	11,331,653,112	614
615			State Funds Adjustments:									615
616 617			Maintenance of Effort Annualization Provider Rates, Behavioral Health		36,109,436 13,898,325			36,109,436 13,898,325			36,109,436 13,898,325	616 617
618			Provider Rates, Medical		44,685,324			44,685,324			44,685,324	618
619					11,000,021			11,000,021			. ,,555,52	619
620			Federal Funds Adjustments:									620
621			Maintenance of Effort Annualization						74,656,399		74,656,399	621
622			Provider Rates, Behavioral Health						38,210,977		38,210,977	622
623 624			Provider Rates, Medical						116,978,169		116,978,169	623 624
625			Other Funds Adjustments:									625
626			Maintenance of Effort Annualization							3,783,539	3,783,539	626
627												627
628			SUBTOTAL INCREMENTAL ADJUSTMENTS		94,693,085	-	-	94,693,085	229,845,545	3,783,539	328,322,169	628
629			SUBTOTAL DEPT. OF HEALTH & HUMAN SERVICES		2,164,830,339			2,164,830,339	7,804,096,653	1,691,048,289	11,659,975,281	629
630 631	J120	35	Department of Mental Health	293,266,347				293,266,347	34,145,662	228,794,127	556,206,136	630 631
632	3120	33	State Funds Adjustments:	255,200,547				255,200,547	54,145,002	220,734,127	330,200,130	632
633			Capitol Complex Embedded Clinician		100,000			100,000			100,000	633
634			Stone VA Nursing Home			2,916,677	2,083,323	5,000,000			5,000,000	634
635			Project Hope			10,000,000		10,000,000			10,000,000	635
636 637			Federal Funds Adjustments:									636 637
638			Increase Federal FTEs by Transferring Earmark FTEs									638
639												639
640			Other Funds Adjustments:									640
641												641
642 643			SUBTOTAL INCREMENTAL ADJUSTMENTS		100,000	12,916,677	2,083,323	15,100,000			15,100,000	642 643
644			SUBTOTAL DEPARTMENT OF MENTAL HEALTH		293,366,347	12,310,077	2,003,323	308,366,347	34,145,662	228,794,127	571,306,136	644
645					.,,			-,,-		, , , , ,	, ,	645
646	J160		Department of Disabilities & Special Needs	131,500,076				131,500,076	340,000	576,553,994	708,394,070	646
647			State Funds Adjustments:									647
648 649			South Carolina Genomic Medicine Initiative at Greenwood Genetic Center Greenwood Genetic Center - Carroll Campbell Project			2,000,000 3,000,000		2,000,000 3,000,000			2,000,000 3,000,000	
650			Greenwood Genetic Center - Carron Campuen Project			5,000,000		3,000,000			3,000,000	650
651			Federal Funds Adjustments:	1								651
652												652
653			Other Funds Adjustments:									653
654			Earmarked Authority Reduction							(200,000,000)	(200,000,000)	654
655 656				1								655 656
657			SUBTOTAL INCREMENTAL ADJUSTMENTS		-	5,000,000	-	5,000,000		(200,000,000)	(195,000,000)	657
658			SUBTOTAL DEPT. OF DISABILITIES & SPECIAL NEEDS		131,500,076			136,500,076	340,000	376,553,994	513,394,070	658
659												659
660	J200	37	Department of Alcohol & Other Drug Abuse Services	19,263,838				19,263,838	77,872,054	2,074,397	99,210,289	660

Total

Total

Funds

967,400

22,854,024

259,197,780

17,369,255

(18,407,035)

(1,037,780)

258,160,000

49,014,159

1,205,000

2,500,000

4,005,000

53,019,159

43,904,385

1,972,000

603,000

811,000

5,000,000

8,386,000

52.290.385

112,784,710

300,000

Line

721

722

723

724

725

726

727

728

729

730

731

732

733

734 735

736

737

738

739

740 741

742

743

744

745

746 747

748

749

750

751

752

753

754

755

756

757

758 759

760

761

762

763

764

765

766

767

768

769

770

771

772

773

774

775

777

778

Updated	01/04/24	SUMMARY CONTROL DOCUMENT			Go	vernor's Executive	Budget			
		FY 2024-2025 Appropriation Bill			State		Federal	Other	Total	
					FY 2023-24					
		The Summary Control Document is the SC Department of Administration - Executive Budget Office's	FY 2024-25	Dowt 1A	Capital					
		attempt to maintain a historical record in summary form reflecting the Governor's Budget recommendations It is not intended to be construed as a binding, legal document.	Agency	Part 1A Recurring Funds	Nonrecurring Reserve Proviso Fund	Total	Federal	Other	Total	
Line		,	Beginning Base	The same of the sa		State Funds	Funds	Funds	Funds	Line
781		SUBTOTAL CLEMSON-PSA		62,014,142		62,014,142	27,375,000	23,395,568	112,784,710	781
782										782
783 784	P210	46 SC State-PSA State Funds Adjustments:	7,918,522			7,918,522	5,500,395		13,418,917	783 784
785		Business Development Training and Assistance			525,000	525,000			525,000	785
786									,,,,,,	786
787		Federal Funds Adjustments:								787
788 789						_				788 789
790		SUBTOTAL INCREMENTAL ADJUSTMENTS		_	525,000 -	525,000			525,000	790
791		SUBTOTAL SC STATE-PSA		7,918,522		8,443,522	5,500,395		13,943,917	791
792										792
793	P240	47 Department of Natural Resources	71,139,418			71,139,418	35,350,683	57,186,898	163,676,999	793
794 795		State Funds Adjustments: Employee Recruitment and Retention		1,204,990		1,204,990			1,204,990	794 795
796		Agency Equipment		1,204,990	2,000,000	2,000,000			2,000,000	796
797		Habitat Protection and Land Conservation			6,000,000	6,000,000			6,000,000	797
798		Body Worn Cameras			1,344,488	1,344,488			1,344,488	798
799		Technology Equipment			1,410,075	1,410,075			1,410,075	799
800 801		Law Enforcement Boat Rotation			1,055,250	1,055,250			1,055,250	800 801
802		Federal Funds Adjustments:								802
803		Federal Authority					929,863		929,863	803
804		Employee Recruitment and Retention					360,907		360,907	804
805 806		Others all Alfred and								805 806
807		Other Funds Adjustments: Other Authority						4,531,672	4,531,672	807
808		Employee Recruitment and Retention						602,867	602,867	808
809										809
810		SUBTOTAL INCREMENTAL ADJUSTMENTS		1,204,990	11,809,813 -	13,014,803	1,290,770	5,134,539	19,440,112	810
811 812		SUBTOTAL DEPT. OF NATURAL RESOURCES	1	72,344,408		84,154,221	36,641,453	62,321,437	183,117,111	811 812
813	P260	48 Sea Grant Consortium	1,126,793			1,126,793	4,550,000	450,000	6,126,793	813
814		State Funds Adjustments:	_,,			2,220,700	,,,,,,,,,,,,,,,,,,,,,,,,,,,,,,,,,,,,,,,		0,220,:00	814
815		Conversion of two (2) Temporary Grant Employee (TGE) positions to two (2) Full-time Employee (FTE) positions		-						815
816		Endougle of Africano								816
817 818		Federal Funds Adjustments:								817 818
819										819
820		Other Funds Adjustments:								820
821										821
822 823		SUBTOTAL INCREMENTAL ADJUSTMENTS		_		 				822 823
824		SUBTOTAL SEA GRANT CONSORTIUM	1	1,126,793		1,126,793	4,550,000	450,000	6,126,793	824
825										825
826	P280	49 Department of Parks, Recreation & Tourism	53,033,385			53,033,385	4,505,110	82,078,595	139,617,090	826
827 828		State Funds Adjustments: Agency-wide Recruitment and Retention		2,765,219		2,765,219			2,765,219	827 828
829		Agency Head Salary Increase		82,863		82,863			82,863	829
830		Parks Revitalization Grants			3,000,000	3,000,000			3,000,000	830
831 832		Myrtle Beach Downtown Revitalization			10,000,000 5,000,000	10,000,000 5,000,000			10,000,000 5,000,000	
833		Existing State Park Renovations Sports Marketing Program			5,000,000	5,000,000			5,000,000	
834		Road Paving			1,000,000	1,000,000			1,000,000	834
835		New Park Property Development			5,000,000	5,000,000			5,000,000	
836 837		Beach Renourishment Grants Statewide Marketing			7,000,000 1,000,000	7,000,000 1,000,000			7,000,000 1,000,000	
838		Undiscovered SC Grant Program	1		250,000	250,000			250,000	
839									,	839
840		Federal Funds Adjustments:								840
841			1	l						841

Updated	01/04/24		SUMMARY CONTROL DOCUMENT		Governor's				Budget			
			FY 2024-2025 Appropriation Bill			Sta	te		Federal	Other	Total	
							FY 2023-24					1
			The Summary Control Document is the SC Department of Administration - Executive Budget Office's				Capital					
			attempt to maintain a historical record in summary form reflecting the Governor's Budget recommendations	FY 2024-25	Part 1A	Nonrecurring	Reserve	Tetal	Fadaval	Other	Tabal	
Line			It is not intended to be construed as a binding, legal document.	Agency Beginning Base	Recurring Funds	Proviso	Fund	Total State Funds	Federal Funds	Other Funds	Total Funds	Line
842			Other Funds Adjustments:	beginning base				State Failus	ranas	runus	1 41145	842
843			State Park Payroll Authority							1,777,000	1,777,000	843
844			State Parks PARD Authority Increase							200,000	200,000	844
845			,							·		845
846			SUBTOTAL INCREMENTAL ADJUSTMENTS		2,848,082	37,250,000	-	40,098,082		1,977,000	42,075,082	846
847			SUBTOTAL DEPT. OF PRT		55,881,467			93,131,467	4,505,110	84,055,595	181,692,172	847
848												848
849	P320		Department of Commerce	56,626,832				56,626,832	19,514,015	54,703,500	130,844,347	849
850			State Funds Adjustments:			20.000.000		20,000,000			20,000,000	850
851 852			Closing Fund			20,000,000		20,000,000			20,000,000	851 852
853			North Charleston Manufacturing Expansion Economic Development Campaign			4,000,000 3,000,000		4,000,000 3,000,000			4,000,000 3,000,000	
854			Repay Intra-agency Loan			5,000,000		5,000,000			5,000,000	
855			LocateSC			7,000,000		7,000,000			7,000,000	
856			SCRC Assessment			125,000		125,000			125,000	
857			SC Nexus - Tech Hubs		5,000,000	10,000,000		15,000,000			15,000,000	857
858												858
859			Federal Funds Adjustments:									859
860			Authority Increase for Staff and Employer Contributions						40,000		40,000	860
861												861
862			Other Fund Adjustments:									862
863			Authority Increase for Staff and Employer Contributions							120,000	120,000	863
864												864
865 866			SUBTOTAL INCREMENTAL ADJUSTMENTS		5,000,000	49,125,000		54,125,000	40,000	120,000	54,285,000	865 866
867			SUBTOTAL DEPT. OF COMMERCE	1	61,626,832	49,125,000	-	110,751,832	19,554,015	54,823,500	185,129,347	867
868			SOBTOTAL BETT. OF COMMUNICACE	<u> </u>	01,020,832			110,731,832	19,554,015	34,823,300	183,123,347	868
869	P340	51	Jobs-Economic Development Authority						36,000	1,005,150	1,041,150	869
870	1340	31	State Funds Adjustments:						30,000	1,003,130	1,041,130	870
871			State Farms And Justinieries.									871
872			Federal Funds Adjustments:									872
873												873
874			Other Funds Adjustments:									874
875												875
876			SUBTOTAL INCREMENTAL ADJUSTMENTS		-	-	-	-				876
877			SUBTOTAL JOBS-ECONOMIC DEVELOPMENT AUTHORITY	<u> </u>	-			-	36,000	1,005,150	1,041,150	877
878	D260	F2	Patriota Paint Authority							15 000 000	15 000 000	878 879
879 880	P360	52	Patriots Point Authority State Funds Adjustments:					1		15,000,000	15,000,000	880
881			State Fullus Adjustments.									881
882			Other Funds Adjustments:									882
883			·									883
884												884
885			SUBTOTAL INCREMENTAL ADJUSTMENTS		-	-	-	-				88
886			SUBTOTAL PATRIOTS POINT AUTHORITY		-			-		15,000,000	15,000,000	886
887												887
888	P400	53	Conservation Bank	12,110,315				12,110,315	10,000,000	5,000,000	27,110,315	888
889 890			State Funds Adjustments:			10,000,000		10,000,000			10,000,000	889
891			Conservation Grant Funding			10,000,000		10,000,000			10,000,000	89:
892			Other Funds Adjustments:									892
893				1				<u> </u>				893
894												894
895			SUBTOTAL INCREMENTAL ADJUSTMENTS		-	10,000,000	-	10,000,000			10,000,000	89
896			SUBTOTAL CONSERVATION BANK		12,110,315			22,110,315	10,000,000	5,000,000	37,110,315	
897												89
	P450	54	Rural Infrastructure Authority	27,035,656				27,035,656	700,000	22,214,000	49,949,656	
898			State Funds Adjustments:					_				899
899												
			Water Quality Revolving Loan Fund Match			5,700,000		5,700,000			5,700,000	

Line

903

904

905

906

907

908

909

910

911

912

913

914

915

916 917

918

919

920

921

922

923

924

925

926

927

928

929

930

931

932

933

934

935

936

937 938

939

940

941

942

943

944

945

946 947

948

949

950

951

952

953

954

955

956

957

958

959

Updated (01/04/24		SUMMARY CONTROL DOCUMENT FY 2024-2025 Appropriation Bill				Gove	ernor's Executive	Budget			
						State	FY 2023-24		Federal	Other	Total	
			The Summary Control Document is the SC Department of Administration - Executive Budget Office's				Capital					1
			attempt to maintain a historical record in summary form reflecting the Governor's Budget recommendations	FY 2024-25	Part 1A	Nonrecurring	Reserve					1
			It is not intended to be construed as a binding, legal document.	Agency	Recurring Funds	Proviso	Fund	Total	Federal	Other	Total	
Line				Beginning Base				State Funds	Funds	Funds	Funds	Line
963												963
964												964
965			SUBTOTAL INCREMENTAL ADJUSTMENTS			-	-	-				965
966			SUBTOTAL PROSECUTION COORDINATION COMMISSION		47,612,346			47,612,346	355,583	8,325,000	56,292,929	966
967												967
968	E230	61	Commission on Indigent Defense	50,019,361				50,019,361	121,477	15,296,872	65,437,710	968
969			State Funds Adjustments:									96
970												97
971			Other Funds Adjustments;									97
972			Increase in Other Funds Authorization for I. Administration: Rule 608 Appointment							1,000,000	1,000,000	97
973												97
974			Federal Funds Adjustments:									97
975			Reduction in Federal Funds Authorization						(121,477)		(121,477)) 97
976												97
977			SUBTOTAL INCREMENTAL ADJUSTMENTS		-	-	-	-	(121,477)	1,000,000	878,523	97
978			SUBTOTAL COMMISSION ON INDIGENT DEFENSE		50,019,361			50,019,361		16,296,872	66,316,233	97
979												97
980	D100	62	Governor's Office-SLED	90,750,131				90,750,131	25,000,000	23,548,045	139,298,176	98
981			State Funds Adjustments:									98
982			Law Enforcement Rank Change		552,433			552,433			552,433	98
983			South Carolina Critical Infrastructure Cybersecurity Program (SC CIC) Positions		879,300			879,300			879,300	98
984			Animal Fighting Agents		348,486			348,486			348,486	9
985			IT Operating			2,736,800		2,736,800			2,736,800	98
986			Agency Operating			2,000,000		2,000,000			2,000,000	98
987			Animal Fighting Agents Equipment			217,800		217,800			217,800	98
988			SC CIC			1,047,000		1,047,000			1,047,000	98
989			Vehicles			500,000		500,000			500,000	98
990												99
991			Federal Funds Adjustments:									99
992												99
993			Other Funds Adjustments:									99
994			Increase Other Funds Authority							3,600,000	3,600,000	
995												9
996			SUBTOTAL INCREMENTAL ADJUSTMENTS		1,780,219	6,501,600	-	8,281,819		3,600,000	11,881,819	_
997			SUBTOTAL SLED		92,530,350			99,031,950	25,000,000	27,148,045	151,179,995	9
998												9
999	K050	63	Department of Public Safety	172,489,638				172,489,638	28,948,222	58,957,430	260,395,290	_
1000			State Funds Adjustments:									10
1001			DPS Agency Wide LEO Step Increases	_	1,678,639			1,678,639			1,678,639	
1002			Highway Patrol Overtime Adjustment		902,400			902,400			902,400	_
1003			School Resource Officers		13,438,300			13,438,300			13,438,300	_
1004			DPS Weapon Transition			1,502,311		1,502,311			1,502,311	_
1005			IT Requests & IT Shared Services			2,200,000		2,200,000			2,200,000	_
1006			Vehicle Maintenance & Equipment	 		3,246,906		3,246,906			3,246,906	_
1007			Local Law Enforcement Grants	-		3,000,000		3,000,000			3,000,000	
1008			OHSJP Request Two (2) State FTE's	 								10
1009			Change of position funding source and one (1) FTE for SRO program	1								1
1010			Estable at Athanas	1								1
1011			Federal Funds Adjustments:									1
1012			Ten (10) FTE Officer Positions State Transport Police						646,800		646,800	
1013			Byrne State Crisis Intervention Program (SCIP) (Federal)						2,338,065		2,338,065	
1014			Other Frieds Advisorants									1
			Other Funds Adjustments:							4 -0= 00-	,	1
1015			Earmarked Budget Authorization for Bureau of Protective Services (BPS)	-						1,195,000	1,195,000	
1015 1016				_		9,949,217		25,968,556	200.05	1,195,000	20.110.11	1
1015 1016 1017			CURTOTAL INCREMENTAL ADJUCTMENTS				_	25 968 556	2,984,865	1 195 000	30,148,421	. 1
1015 1016 1017 1018			SUBTOTAL INCREMENTAL ADJUSTMENTS		16,019,339							
015 016 017 018 019			SUBTOTAL INCREMENTAL ADJUSTMENTS SUBTOTAL DEPARTMENT OF PUBLIC SAFETY		16,019,339 188,508,977			198,458,194	31,933,087	60,152,430	290,543,711	
1015 1016 1017	N200			10,330,973								. 1

Total

Total

Funds

753,696

753,696

70,825

620,519

753,696

1,445,040

19,509,499

643,629,911

23,000,000

12,000,000

3,710,000

40,210,462

683,840,373

89,149,918

45.092

414,685

459,777

89,609,695

176,931,169

3,000,000

1,500,000

1.500.000

6,800,000

5.561.228

183,731,169

800,000

955,462

545,000

Line

1023

1024

1025

1026

1027

1028

1029

1030

1031

1032

1033

1034

1035

1036

1037 1038

1039

1040

1041

1042

1043

1044

1045

1046

1047

1048

1049

1050

1051

1052

1053 1054

1055

1056 1057

1058

1059

1060

1061

1062

1063

1064 1065

1066

1067

1068

1069

1070

1071

1072

1073

1074

1075

1076

1077 1078

1079

1080 1081

Updated	01/04/24											
			SUMMARY CONTROL DOCUMENT FY 2024-2025 Appropriation Bill				Gove	rnor's Executive	Budget			
			F1 2024-2023 Appropriation Bill			Sta	.		Federal	Other	Total	1
						Sta	FY 2023-24		reuerai	Other	Total	+
			The Summary Control Document is the SC Department of Administration - Executive Budget Office's				Capital					
			attempt to maintain a historical record in summary form reflecting the Governor's Budget recommendations	FY 2024-25	Part 1A	Nonrecurring	Reserve					
Line			It is not intended to be construed as a binding, legal document.	Agency	Recurring Funds	Proviso	Fund	Total State Funds	Federal	Other	Total	Line
Line				Beginning Base				State runds	Funds	Funds	Funds	Line
1083 1084			State Funds Adjustments: Retention Funding		66,882			66,882			66,882	1083
1084			Retention running		00,882			00,882			00,882	1084
1086			Federal Funds Adjustments:									1086
1087												1087
1088			Other Funds Adjustments:									1088
1089		ļ										1089
1090			CURTOTAL INCREMENTAL ADMICTMENTS									1090
1091 1092			SUBTOTAL INCREMENTAL ADJUSTMENTS SUBTOTAL HUMAN AFFAIRS COMMISSION		66,882 3,987,737	-	-	66,882 3,987,737	614,217	1,026,156	66,882 5,628,110	1091 1092
1092			SUBTOTAL HUMAN AFFAIRS COMMINISSION		3,367,737			3,367,737	014,217	1,020,130	3,028,110	1092
1093	L460	71	Commission On Minority Affairs	2,849,090				2,849,090		261,814	3,110,904	1093
1095	2.00	, -	State Funds Adjustments:	2,013,030				2,013,030		201,011	3,110,301	1095
1096			Native American Tribes and Groups	<u> </u>	250,000			250,000			250,000	1096
1097									-		-	1097
1098			Other Funds Adjustments:									1098
1099		1		-								1099
1100 1101			SUBTOTAL INCREMENTAL ADJUSTMENTS	1	250,000	_		250,000			250,000	1100 1101
1101			SUBTOTAL INCREMENTAL ADJUSTMENTS SUBTOTAL COMMISSION ON MINORITY AFFAIRS		3,099,090	-	-	3,099,090		261,814	3,360,904	1101
1103			SOBTOTAL COMMISSION ON WINCOMET ALTAMS	1	3,033,030			3,033,030		201,014	3,300,304	1102
1104	R040	72	Public Service Commission	1,317				1,317		7,398,422	7,399,739	1104
1105			State Funds Adjustments:	,						,	,,,,,,,,,,,,,,,,,,,,,,,,,,,,,,,,,,,,,,,	1105
1106												1106
1107			Other Funds Adjustments:									1107
1108												1108
1109 1110			SUBTOTAL INCREMENTAL ADJUSTMENTS			_						1109 1110
1111			SUBTOTAL PUBLIC SERVICE COMMISSION		1,317	-		1,317		7,398,422	7,399,739	1111
1112			Control Cont		1,517			2,527		7,030,122	1,555,755	1112
1113	R060	73	Office of Regulatory Staff	3,125,422				3,125,422	932,261	17,305,492	21,363,175	1113
1114			State Funds Adjustments:						•		,	1114
1115												1115
1116			Federal Funds Adjustments:									1116
1117			Other Fred All develop									1117 1118
1118 1119			Other Funds Adjustments: Salary and Benefits							1,223,362	1,223,362	1118
1119			IT Operating and Equipment - Operating							125,000	125,000	11120
1121			11 Operating that Equipment Operating							125,000	123,000	1121
1122			SUBTOTAL INCREMENTAL ADJUSTMENTS		-	-	-	-		1,348,362	1,348,362	1122
1123			SUBTOTAL OFFICE OF REGULATORY STAFF		3,125,422			3,125,422	932,261	18,653,854	22,711,537	1123
1124												1124
1125	R080	74	Workers Compensation Commission	2,939,713				2,939,713		5,607,845	8,547,558	1125
1126 1127			State Funds Adjustments:	1				_				1126
1127			Other Funds Adjustments:	1				-				1127
1129				1								1129
1130			SUBTOTAL INCREMENTAL ADJUSTMENTS	<u> </u>	-	-	-	-				1130
1131			SUBTOTAL WORKERS COMP COMMISSION		2,939,713			2,939,713		5,607,845	8,547,558	
1132											_	1132
1133	R120	75	State Accident Fund							13,026,063	13,026,063	1133
1134 1135			Other Funds Adjustments:	1								1134 1135
1135				1	1							1135
1137			SUBTOTAL INCREMENTAL ADJUSTMENTS	1	-	-	_	-				113
1138			SUBTOTAL STATE ACCIDENT FUND	<u> </u>	-			-		13,026,063	13,026,063	1138
1139												1139
1140	R200	78	Department of Insurance	6,735,810				6,735,810		14,030,754	20,766,564	
1141			State Funds Adjustments:					-				1141
1142			Staff Retention and Recruitment		325,000			325,000			325,000	1142

Total

Total

Funds

325,000

21,091,564

6,536,118

120.000

118.287

33,000

2,000 1155

106,000

55,000 1157

434,287

6,970,405

4,589,711

63,903

110,825

81,273

256,001

4,845,712

64,413,539

3.000.000

1,054,333

503,095

147,223

536,735

2,508,354

511,070

216,050

8,476,860

72.890.399

135,999,429

6,000,000

6,000,000

120.000

118.287

33,000

2,000

106,000

55,000

434.287

110,825

81,273

192,098

511,070

216,050

Line

1143

1144

1145

1146

1147

1148

1149

1150

1151

1152

1153

1154

1156

1158

1159

1160

1161

1162

1163

1164

1165

1166

1167

1168

1169

1170

1171

1172

1173

1174

1175

1176

1177

1178

1179

1180

1181

1182

1183

1184

1185

1186

1187

1188

1189

1190

1191

1192

1193

1194

1195

1196

1197

1198

1199

1200 1201

Updated	01/04/24		SUMMARY CONTROL DOCUMENT		Governor's Executive Budget								
			FY 2024-2025 Appropriation Bill			Sta	te		Federal	Other	Total		
							FY 2023-24						
			The Summary Control Document is the SC Department of Administration - Executive Budget Office's attempt to maintain a historical record in summary form reflecting the Governor's Budget recommendations	FY 2024-25	Part 1A	Nonrecurring	Capital Reserve						
			It is not intended to be construed as a binding, legal document.	Agency	Recurring Funds	Proviso	Fund	Total	Federal	Other	Total		
Line				Beginning Base				State Funds	Funds	Funds	Funds	Line	
1203			SUBTOTAL DEPT. OF MOTOR VEHICLES		118,551,833			124,551,833	1,700,000	15,747,596	141,999,429	1203	
1204 1205	R600	83	Description and of Franciscope of Worldson	7,019,019				7.040.040	150,987,848	16,217,884	174,224,751	1204 1205	
1205	KOUU	63	Department of Employment & Workforce State Funds Adjustments:	7,019,019				7,019,019	150,987,848	10,217,884	1/4,224,/51	1205	
1207												1207	
1208			Federal Funds Adjustments:									1208	
1209 1210			Other Funds Adjustments:									1209 1210	
1211			RWA Funding							550,000	550,000	1211	
1212												1212	
1213			SUBTOTAL INCREMENTAL ADJUSTMENTS		7 040 040	-	-	7 010 010	450,007,040	550,000	550,000	1213	
1214 1215			SUBTOTAL DEPT. OF EMPLOYMENT & WORKFORCE		7,019,019			7,019,019	150,987,848	16,767,884	174,774,751	1214 1215	
1216	U120	84	Department of Transportation	122,057,270				122,057,270		2,565,514,333	2,687,571,603	1216	
1217			State Funds Adjustments:									1217	
1218			Litter: Off-Interstate			5,000,000		5,000,000			5,000,000	1218	
1219												1219	
1220 1221			Other Funds Adjustments: Infrastructure Maintenance Trust Fund							7,000,000	7,000,000	1220 1221	
1222			Engineering and Construction / Highway Fund							42,684,870	42,684,870	1222	
1223			Act 176							(413,000)	(413,000)	1223	
1224												1224	
1225 1226			SUBTOTAL INCREMENTAL ADJUSTMENTS			5,000,000		5,000,000		49,271,870	54,271,870	1225 1226	
1227			SUBTOTAL DEPARTMENT OF TRANSPORTATION		122,057,270	5,000,000	-	127,057,270		2,614,786,203	2,741,843,473	1227	
1228					,,,,,			, ,		,, , , , , , , , , , , , , , , , , , , ,	, , , , , ,	1228	
1229	U150	85	Infrastructure Bank Board							126,239,870	126,239,870	1229	
1230 1231			Other Funds Adjustments:									1230 1231	
1231												1231	
1233			SUBTOTAL INCREMENTAL ADJUSTMENTS		-	-	-	-				1233	
1234			SUBTOTAL INFRASTRUCTURE BANK BOARD		-			-		126,239,870	126,239,870	1234	
1235		0.5										1235	
1236 1237	U200		County Transportation Funds State Funds Adjustments							158,497,575	158,497,575	1236 1237	
1238			Sate Fands Adjustments									1238	
1239												1239	
1240			Other Funds Adjustments:									1240	
1241 1242			Other Funds Adjustment							1,064,938	1,064,938	1241 1242	
1243			SUBTOTAL INCREMENTAL ADJUSTMENTS		-	-	-	-		1,064,938	1,064,938	1243	
1244			SUBTOTAL COUNTY TRANSPORTATION FUNDS		-			-		159,562,513	159,562,513	1244	
1245												1245	
1246 1247	U300		Division of Aeronautics State Funds Adjustments:	2,458,764				2,458,764	3,478,867	14,500,000	20,437,631	1246 1247	
1248			Operations Operations		210,000			210,000			210,000	1247	
1249			Statewide Airport System				50,000,000	50,000,000			50,000,000	1249	
1250			Aircraft Refueling Truck			300,000		300,000			300,000		
1251 1252			Federal Funds Adjustments:									1251 1252	
1253												1253	
1254			Other Funds Adjustments:									1254	
1255 1256												1255 1256	
1256			SUBTOTAL INCREMENTAL ADJUSTMENTS		210,000	300,000	50,000,000	50,510,000			50,510,000	1256	
1258			SUBTOTAL DIVISION OF AERONAUTICS		2,668,764		, ,	52,968,764	3,478,867	14,500,000	70,947,631	1258	
1259												1259	
1260	Y140		State Ports Authority									1260	
1261 1262			State Funds Adjustments: North Charleston Economic Development Land Acquisition				55,000,000	55,000,000			55,000,000	1261 1262	
1404			North Chanceston Economic Development Land Acquisition				33,000,000	33,000,000			23,000,000	1202	

_	
Ų١	
\sim	
_	

Hedet 1	01/04/24											
Updated	01/04/24		SUMMARY CONTROL DOCUMENT		ĺ		Gove	rnor's Executive	Budget			
			FY 2024-2025 Appropriation Bill									
L						Stat			Federal	Other	Total	
 			The Course Could Decount to the CCD and the CARD in the Course of the Co	_			FY 2023-24					ļ
 			The Summary Control Document is the SC Department of Administration - Executive Budget Office's attempt to maintain a historical record in summary form reflecting the Governor's Budget recommendations	FY 2024-25	Part 1A	Nonrecurring	Capital Reserve					1
			It is not intended to be construed as a binding, legal document.	Agency	Recurring Funds	Proviso	Fund	Total	Federal	Other	Total	
Line				Beginning Base				State Funds	Funds	Funds	Funds	Line
1323												1323
1324			CURTOTAL INCORPATIVAL ADMICTATIVE									1324
1325 1326			SUBTOTAL INCREMENTAL ADJUSTMENTS SUBTOTAL MANSION & GROUNDS		- 571,594	-	-	- 571,594		200,000	771,594	1325 1326
1327			JOBI OTAL MANUSION & GROONDS	1	371,334			371,334		200,000	771,334	1327
1328	D300	92D	Office of Resilience	2,743,953				2,743,953	100,000,000	348,284	103,092,237	1328
1329			State Funds Adjustments:							•		1329
1330			Strategic Land Preservation			10,000,000		10,000,000			10,000,000	1330
1331			Disaster Relief and Resilience Reserve Fund			10,000,000		10,000,000			10,000,000	1331
1332 1333												1332 1333
1334			Other Funds Adjustments:									1334
1335												1335
1336												1336
1337			SUBTOTAL INCREMENTAL ADJUSTMENTS		-	20,000,000	-	20,000,000			20,000,000	1337
1338			SUBTOTAL OFFICE OF RESILIENCE	1	2,743,953			22,743,953	100,000,000	348,284	123,092,237	1338
1339 1340	D500	93	Department of Administration	100 500 151				100 500 151	100,305,873	185,968,300	392,863,324	1339 1340
1341	D300	93	State Funds Adjustments:	106,589,151				106,589,151	100,303,873	163,906,300	392,003,324	1341
1342			Bull St. Relocation - Health Complex		18,682,559	17,551,198		36,233,757			36,233,757	1342
1343			Enhance Monitoring and Protection Tools and Agency Information Security Assistance		5,069,537	,		5,069,537			5,069,537	1343
1344			Rent Increase for State-Owned Buildings		5,000,000			5,000,000			5,000,000	1344
1345			South Carolina Department of Administration Emergency Services			1,000,000		1,000,000			1,000,000	1345
1346 1347			Statehouse Grounds Study			200,000		200,000			200,000	1346
1347			Federal Funds Adjustments:									1347 1348
1349			Tederal unus Aujustinents.									1349
1350			Other Funds Adjustments:									1350
1351			Surplus Property – Restricted Funds Authorization							850,000	850,000	1351
1352												1352
1353 1354			SUBTOTAL INCREMENTAL ADJUSTMENTS		28,752,096	18,751,198	-	47,503,294 154,092,445	100,305,873	850,000 186,818,300	48,353,294	1353 1354
1354			SUBTOTAL DEPARTMENT OF ADMINISTRATION		135,341,247			154,092,445	100,305,873	186,818,300	441,216,618	1354
1356	D250	94	Inspector General	1,739,477				1,739,477			1,739,477	1356
1357			State Funds Adjustments:	2,:00,:::				2,100,111			_,,,,,,,,	1357
1358								-				1358
1359			Other Funds Adjustments:									1359
1360			CURTOTAL INCREMENTAL ADMIGRACIAN									1360
1361 1362			SUBTOTAL INCREMENTAL ADJUSTMENTS SUBTOTAL INSPECTOR GENERAL		- 1,739,477	-	-	1,739,477			1,739,477	1361 1362
1363			JOBIOTAL INSTITUTION GENERAL	1	1,733,477			1,739,477			1,733,477	1363
1364	E080	96	Secretary of State	1,468,202				1,468,202		3,051,150	4,519,352	1364
1365			State Funds Adjustments:									1365
1366			General Fund Salary Increase		100,000			100,000			100,000	1366
1367			Other France Adjustments	-								1367
1368 1369			Other Funds Authorization Increases							05.000	95,000	1368
1370			Other Funds Authorization Increase Other Funds Retirement, Health, and Pay Allocation							95,000 90,322	90,322	
1371										30,522	30,322	1371
1372												1372
1373			SUBTOTAL INCREMENTAL ADJUSTMENTS		100,000	-		100,000		185,322	285,322	1373
1374			SUBTOTAL SECRETARY OF STATE	1	1,568,202			1,568,202		3,236,472	4,804,674	
1375 1376	E120	97	Comptroller General	3,987,201				3,987,201		875,434	4,862,635	1375 1376
1376	E120	31	State Funds Adjustments:	3,987,201				3,987,201		8/3,434	4,802,035	1377
1378			Continuation of Office Rehabilitation		500,000			500,000			500,000	
1379					,						,	1379
1380			Other Funds Adjustments:				-					1380
1381												1381
1382												1382

Undate	01/04/24								1			
			SUMMARY CONTROL DOCUMENT				Gove	rnor's Executive	Budget			
			FY 2024-2025 Appropriation Bill									
						Sta	te		Federal	Other	Total	
							FY 2023-24					1
			The Summary Control Document is the SC Department of Administration - Executive Budget Office's				Capital					
			attempt to maintain a historical record in summary form reflecting the Governor's Budget recommendations	FY 2024-25	Part 1A	Nonrecurring	Reserve	-		0.1	-	4
Line			It is not intended to be construed as a binding, legal document.	Agency	Recurring Funds	Proviso	Fund	Total State Funds	Federal Funds	Other Funds	Total Funds	Line
Line			CURTOTAL INCORPAGNITAL ADULCTAGNITO	Beginning Base					rulius	runus		
1383 1384	1	1	SUBTOTAL INCREMENTAL ADJUSTMENTS SUBTOTAL COMPTROLLER GENERAL		500,000 4,487,201	-	-	500,000 4,487,201		875,434	500,000 5,362,635	1383 1384
-			SUBTOTAL COMPTROLLER GENERAL		4,487,201			4,487,201		875,434	5,302,035	
1385 1386	E160	98	State Treasurer	2,524,983				2 524 002		10 275 000	12 000 702	1385 1386
1387	E100	98	State Funds Adjustments:	2,524,983				2,524,983		10,375,809	12,900,792	1387
1388			State Fullus Adjustments.									1388
1389			Other Funds Adjustments:									1389
1390			General Base Pay Increase and Employer Contributions							368,000	368,000	1390
1391			Banking System Enhancements							300,000	300,000	
1392												1392
1393			SUBTOTAL INCREMENTAL ADJUSTMENTS		-	-	-	-		668,000	668,000	1393
1394			SUBTOTAL STATE TREASURER		2,524,983			2,524,983		11,043,809	13,568,792	1394
1395												1395
1396	E190	99	Retirement Systems Investment Commission							15,303,000	15,303,000	1396
1397			Other Funds Adjustments:									1397
1398			Additional Other Funds Authorization							1,200,000	1,200,000	1398
1399												1399
1400			SUBTOTAL INCREMENTAL ADJUSTMENTS		-	-	-	-		1,200,000	1,200,000	1400
1401			SUBTOTAL RETIREMENT SYSTEMS INVESTMENT COMMISSION		-			-		16,503,000	16,503,000	1401
1402												1402
1403	E240	100	Adjutant General	18,460,057			-	18,460,057	95,966,912	6,935,961	121,362,930	
1404 1405			State Funds Adjustments: IT Salaries		72,821			72,821			72,821	1404 1405
1405			Attorney		203,000			203,000			203,000	
1407			SCEMD – State EOC Expansion		203,000	6,251,000		6,251,000			6,251,000	_
1408			Armory Revitalization			3,300,000		3,300,000			3,300,000	1408
1409						2,000,000		0,000,000			5,515,511	1409
1410			Federal Funds Adjustments:									1410
1411												1411
1412												1412
1413			Other Funds Adjustments:									1413
1414												1414
1415												1415
1416												1416
1417			SUBTOTAL INCREMENTAL ADJUSTMENTS		275,821	9,551,000	-	9,826,821			9,826,821	1417
1418			SUBTOTAL ADJUTANT GENERAL		18,735,878			28,286,878	95,966,912	6,935,961	131,189,751	1418
1419	E260	101	V-b	45 442 474			-	45 442 474		20 407 224	02 540 705	1419
1420 1421	E260	101	Veterans' Affairs	45,412,471				45,412,471		38,107,324	83,519,795	1420 1421
1421		1	State Funds Adjustments: Veteran Homes - Critical Capability Development	1	866,392	 	 	866,392			866,392	1421
1423			Veteran Homes – Program Improvements		954,244	<u> </u>	1	954,244			954,244	
1424			Veteran Homes – Inherent Costs	1	25,456,920			25,456,920			25,456,920	
1425			Veteran Homes – Capital Improvements	1	.,,		49,048,440	49,048,440			49,048,440	
1426			MJ "Dolly" Cooper State Veterans' Cemetery Committal Shelter II			1,280,000		1,280,000			1,280,000	1426
1427			Military Enhancement Fund]		5,000,000		5,000,000			5,000,000	1427
1428			GA VA Medical Center Staffing Contract			169,945		169,945			169,945	
1429		1	Military Child Education Coalition			182,000		182,000			182,000	_
1430	1	1				<u> </u>						1430
1431		1	Others wheath street			1						1431
1432		1	Other Funds Adjustments:	-		1				0.205.255	0.205.255	1432 1433
1433 1434		1	Veteran Homes – Inherent Costs	1	—	 				9,305,255	9,305,255	1433
1434	1	 	SUBTOTAL INCREMENTAL ADJUSTMENTS	1	27,277,556	6,631,945	49,048,440	82,957,941		9,305,255	92,263,196	1434
1436		1	SUBTOTAL VETERANS' AFFAIRS	1	72,690,027	0,031,343	73,040,440	128,370,412		47,412,579	175,782,991	
1437	 	 		Ì	. 2,030,021	1		123,370,412		,412,373	1, 3, 102, 331	1437
1438	E280	102	Election Commission	16,551,183	1	1	<u> </u>	16,551,183	5,413,977	1,640,700	23,605,860	
1439			State Funds Adjustments:	20,552,265					2,120,077	_,0.0,7.00	_5,555,500	1439
1440			Recruitment and Retention	1	326,200			326,200			326,200	_
1441			Election Integrity		300,000			300,000			300,000	1441
1442			State Matching Funds for 2023 HAVA Grant			216,977		216,977	-		216,977	1442

Updated	01/04/24		SUMMARY CONTROL DOCUMENT FY 2024-2025 Appropriation Bill				Gove	rnor's Executive	Budget			
			The state of the s			State	<u> </u>		Federal	Other	Total	
							FY 2023-24					
			The Summary Control Document is the SC Department of Administration - Executive Budget Office's				Capital					
-			attempt to maintain a historical record in summary form reflecting the Governor's Budget recommendations	FY 2024-25	Part 1A	Nonrecurring	Reserve Fund	Total	Federal	Other	Total	
Line			It is not intended to be construed as a binding, legal document.	Agency Beginning Base	Recurring Funds	Proviso	runa	Total State Funds	Funds	Funds	Funds	Line
1443			Election Grant program	beginning base		5,288,342		5,288,342	Tunus	Tunus	5,288,342	1443
1444			Poll Worker Pay Increase			3,000,000		3,000,000			3,000,000	1444
1445						5,000,000		2,000,000			5,010,010	1445
1446			Other Funds Adjustments:									1446
1447												1447
1448												1448
1449			SUBTOTAL INCREMENTAL ADJUSTMENTS		626,200	8,505,319	-	9,131,519			9,131,519	1449
1450			SUBTOTAL ELECTION COMMISSION		17,177,383			25,682,702	5,413,977	1,640,700	32,737,379	1450
1451 1452	E500	103	Revenue & Fiscal Affairs Office	6,627,123				6,627,123	2,511,274	52,069,274	61,207,671	1451 1452
1453	E300		State Funds Adjustments:	0,027,123				0,027,123	2,511,274	32,009,274	01,207,071	1453
1454			State Education and Workforce Development Act (H.3726)		500,000			500,000			500,000	1454
1455			Recurring IT and Security Expenses		150,000			150,000			150,000	1455
1456												1456
1457			Federal Funds Adjustments:									1457
1458												1458
1459			Other Funds Adjustments:									1459
1460 1461			Increase Other Funds Authorization							500,000	5,000,000	1460 1461
1461			Increase Other Funds Authorization - 911							5,000,000	5,000,000	1461
1463			SUBTOTAL INCREMENTAL ADJUSTMENTS		650,000	-	_	650,000		5,500,000	6,150,000	1463
1464			SUBTOTAL REVENUE & FISCAL AFFAIRS OFFICE		7,277,123			7,277,123	2,511,274	57,569,274	67,357,671	1464
1465												1465
1466	E550	104	State Fiscal Accountability Authority	1,941,916				1,941,916		26,317,262	28,259,178	1466
1467			State Funds Adjustments:									1467
1468												1468
1469			Other Funds Adjustments:									1469 1470
1470 1471												1470
1472			SUBTOTAL INCREMENTAL ADJUSTMENTS		_	-		_				1471
1473			SUBTOTAL STATE FISCAL ACCOUNTABILITY AUTHORITY		1,941,916			1,941,916		26,317,262	28,259,178	1473
1474												1474
1475	F270	105	SFAA - State Auditor's Office	6,474,505				6,474,505		2,579,639	9,054,144	1475
1476			State Funds Adjustments:									1476
1477								-				1477
1478			Ohlor Friedr Adirectorate									1478
1479 1480			Other Funds Adjustments: Increase Funding and Budget Authority for Court Audits							100,000	100,000	1479 1480
1481			Increase Budget Authority for Single Audit services							400,000	400,000	1481
1482			morease subject national for single made services							100,000	100,000	1482
1483			SUBTOTAL INCREMENTAL ADJUSTMENTS		-	-	-	-		500,000	500,000	1483
1484			SUBTOTAL SFAA - STATE AUDITOR'S OFFICE		6,474,505			6,474,505		3,079,639	9,554,144	1484
1485												1485
1486	F500		Public Employee Benefit Authority (PEBA)	112,368,739				112,368,739		42,030,091	154,398,830	1486
1487			State Funds Adjustments:									1487
1488 1489		1	Other Funds Adjustments:	 	 			-				1488 1489
1490		+	Other Funds AdjustinClits.	 	 	+						1490
1491				1	1							1491
1492	<u> </u>		SUBTOTAL INCREMENTAL ADJUSTMENTS		-	-	-	-				1492
1493			SUBTOTAL PUBLIC EMPLOYEE BENEFIT AUTHORITY (PEBA)		112,368,739			112,368,739		42,030,091	154,398,830	1493
1494												1494
1495	R440		Department of Revenue	58,498,068				58,498,068		45,177,093	103,675,161	1495
1496	1	1	State Funds Adjustments:		ļ							1496
1497 1498		1	Federal Funds Adjustments:	 	 							1497 1498
1498		+	Teacra Fanas Aujustificits.	 	 	+						1498
1500			Other Funds Adjustments:	1	1							1500
1501			Other Funds Authority Request							15,000,000	15,000,000	1501
1502												1502

Updated	01/04/24											
			SUMMARY CONTROL DOCUMENT				Gove	rnor's Executive	Budget			
			FY 2024-2025 Appropriation Bill									
						Sta	te		Federal	Other	Total	1
							FY 2023-24					
			The Summary Control Document is the SC Department of Administration - Executive Budget Office's				Capital					
			attempt to maintain a historical record in summary form reflecting the Governor's Budget recommendations	FY 2024-25	Part 1A	Nonrecurring	Reserve					
			It is not intended to be construed as a binding, legal document.	Agency	Recurring Funds	Proviso	Fund	Total	Federal	Other	Total	
Line				Beginning Base				State Funds	Funds	Funds	Funds	Line
1503			SUBTOTAL INCREMENTAL ADJUSTMENTS		-	-	-	-		15,000,000	15,000,000	1503
1504			SUBTOTAL DEPT. OF REVENUE		58,498,068			58,498,068		60,177,093	118,675,161	1504
1505												1505
1506	R520	110	State Ethics Commission	2,146,411				2,146,411		517,508	2,663,919	1506
1507			State Funds Adjustments:									1507
1508												1508
1509			Other Funds Adjustments:								i	1509
1510												1510
1511			SUBTOTAL INCREMENTAL ADJUSTMENTS		-	-	-	-				1511
1512			SUBTOTAL ETHICS COMMISSION		2,146,411			2,146,411		517,508	2,663,919	1512
1513												1513
1514	S600	111	Procurement Review Panel	197,259				197,259		2,534	199,793	1514
1515			State Funds Adjustments:									1515
1516												1516
1517			Other Funds Adjustments:								<u> </u>	1517
1518											<u> </u>	1518
1519			SUBTOTAL INCREMENTAL ADJUSTMENTS		-	-	-	-				1519
1520			SUBTOTAL PROCUREMENT REVIEW PANEL		197,259			197,259		2,534	199,793	1520
1521												1521

1588												
Fragment Fragment	Updated 01/04/24											
							Gove	rnor's Executive	Budget			
The Summery Control Occurrent is the SC Oppartment of Administrations Executive Budget Opports The Summery Control Occurrent In the SC Oppartment of Administrations of Executive Budget Control			FY 2024-2025 Appropriation Bill									
						Sta	ite		Federal	Other	Total	
							FY 2023-24					
It is not intended up be construed as a binding, legal electrones. Agency Recurring Funds Provisio P			The Summary Control Document is the SC Department of Administration - Executive Budget Office's				Capital					
Description			attempt to maintain a historical record in summary form reflecting the Governor's Budget recommendations	FY 2024-25	Part 1A	Nonrecurring	Reserve					1
1588			It is not intended to be construed as a binding, legal document.	Agency	Recurring Funds	Proviso	Fund	Total	Federal	Other	Total	
1584	Line			Beginning Base				State Funds	Funds	Funds	Funds	Line
1985	1583											158
1985	1594 LOTTED	V EVDENI	NITIDE ACCOUNT DROVISO 2 E			LOTTERY EXPEND	ITURE ACCOUNT					150
1586		TEAPENL	THE ACCOUNT - PROVISO 5.5					Total				
1587 Stimuted Revenue (EAT.116/23)					Dunidas 2.5	Name						
1588 Lottery Proceeds		Fatimat	A Paragray (DEA 11/16/32)		Proviso 3.5	Nonrecurring		Lottery				
1589		Estimat			507 200 000			507 200 000				
Control of Surplus / Undesignated Fund Balance 76,65,452 25,465,452 155 15			,									
1919		1						, ,				
Total Lottery Revenues		1	Certified Surplus / Orlidesignated Fund Balance		26,465,452			26,465,452				
1939						-	-					
1994 Unclaimed Prizes 20,000,000 20,000,000 155555 155555 15555 15555 155555 155555 155555 155555 155555 1			Total Lottery Revenues		540,665,452	-		540,665,452				
1995												
1595 Total South Carolina Education Lottery Revenue 560,665,452 560,665,452 550,665,452			Unclaimed Prizes		20,000,000			20,000,000				
1997	1595											159
1997	1596		Total South Carolina Education Lottery Revenue		560.665.452			560.665.452				159
APPROPRIATIONS:			Total South Galomia Education Potterly networks		110,010,10			500,005,152				159
Seeneral Lottery Appropriations:		APPROI	PRIATIONS:									
CHE - LIFE Scholarships (Chapter 149, Title 59)		7.1.1.10										
CHE -HOPE Scholarships Section 59-150-370 12,113,310 12,113,310 16,113,310					210 341 233			210 341 233				
1602												
1603												
1604												
Higher Education Tuition Grant Commission - Tuition Grants												160
1606 CHE - National Guard Tuition Repayment Program (Section 59-111-75) 6,200,000 7,5100,000 7,5100,000 1607 75,100,000 7,5100,000 7,5100,000 7,5100,000 7,5100,000 1608 5,0000,000 7,51000,000 7,5100,000 7,5100,000 7,5100,000 7,5100,000 7,510000,000 7,51000,000 7,51000,000 7,51000,000 7,51000,000 7,51000,000 7,51000,000 7,510000,000 7,510000,000 7,510000,000 7,510000,000 7,510000,000 7,510000,000 7,510000												
1607 Tech Board - SC WINS 75,100,000 75,100,000 1608 1609												
1608												
1619												
1610 CHE - Nursing Initiative 10,000,000 10,000,000 15,000,0								, ,				
1611 CHE-PASCAL 1,500,000 1,500,000												
1612 Image: Company of the Board - ReadySC Tech Board - ReadySC 5,000,000 5,000,000 5,000,000 5,000,000 6 6 6 1613 Image: Company of the Board - SC WINS Months of the Board - SC WINS 100,000 100												161
1613 S S40,665,452 S40,665,45		1										161
1614 Model Unclaimed Prizes Model Unclaimed Prizes Model Prizes Model Prizes Model						-						161
1615 DAODAS - Gambling Addiction Services 100,000 100,000 100,000 101,000<	1614											161
1616 Image: Control of the Board - SC WINS 19,900,000		1		1	100.000			100,000				161
1617 Substitution Subtotal 20,000,000 - 20,000,000 - 20,000,000 - 161 1618 Include the substitution of the substituti		1	-					, and the second				161
1618 Image: Control of the control o						-						161
1619 S Instruction					, , , , ,							161
160 S Image: Control of the control of												161
1621 State South Carolina Education Lottery Appropriations 560,665,452 - 560,665,452 - 162 1622 State South Carolina Education Lottery Appropriations - 560,665,452 - 560,665,452 - 162 1623 Residual Balance -	1620											162
162 September 1 163 Residual Balance			Total South Carolina Education Lottery Appropriations		560,665,452	-		560,665,452				162
1623 Residual Balance 162				1	.,,			,, ,-				162
		Residua	Il Balance		-	-		-				162
		100.040										1624
		1										

This page intentionally blank.



Appendices

Appendices

- January 4, 2024 letter from Frank Rainwater, Executive Director, South Carolina Revenue and Fiscal Affairs Office, certifying that the FY 2024-25 Executive Budget is balanced.
- December 5, 2023 letter from Frank Rainwater, Executive Director, South Carolina Revenue and Fiscal Affairs Office, assessing the prospective revenue impact of providing a \$2,000 individual income tax credit for individuals employed as sworn law enforcement officers, firefighters, and emergency medical technicians (EMTs) beginning in tax year 2023.
- January 2, 2024 letter from Frank Rainwater, Executive Director, South Carolina Revenue and Fiscal Affairs Office, assessing the impact of increasing the classroom teacher supply amount in proviso 1A.9



SOUTH CAROLINA REVENUE AND FISCAL AFFAIRS OFFICE

EDWARD B. GRIMBALL, Chairman C. CURTIS HUTTO G. MICHAEL MIKOTA, Ph.D. FRANK A. RAINWATER Executive Director

January 4, 2024

The Honorable Henry McMaster Governor, State of South Carolina The State House Columbia, South Carolina 29201

Dear Governor McMaster:

Pursuant to Proviso 117.63 and based upon the information provided by the Executive Budget Office, this letter is to certify that the proposed FY 2024-25 Executive Budget is in balance as follows:

General Fund Revenue

(BEA forecast as of November 16, 2023, Net of Tax
Relief Trust Fund and other revenue adjustments)

Appropriation of General Funds (Part IA)

\$12,273,107,825

\$12,273,107,825

Sincerely,

Frank A. Rainwater Executive Director

FAR/am

CC:

Mr. Sym Singh, Governor's Office

Mr. Kevin Etheridge, Executive Budget Office



SOUTH CAROLINA REVENUE AND FISCAL AFFAIRS OFFICE

EDWARD B. GRIMBALL, Chairman C. CURTIS HUTTO G. MICHAEL MIKOTA, Ph.D.

FRANK A. RAINWATER Executive Director

December 5, 2023

The Honorable Henry McMaster Governor, State of South Carolina State House 1100 Gervais Street Columbia, S.C. 29201

Dear Governor McMaster:

This letter is in response to a request by staff for the estimated revenue impact of providing a \$2,000 individual income tax credit for individuals employed as sworn law enforcement officers, firefighters, and emergency medical technicians (EMTs) beginning in tax year 2024.

We estimate that a \$2,000 credit for sworn law enforcement, firefighters, and EMTs will reduce General Fund individual income tax revenue by approximately \$39,566,000 in FY 2024-25. Based on a projected average tax liability of approximately \$2,155 in tax year 2024, this credit would eliminate almost all of the tax liability for the average taxpayer. The following is a detailed analysis of this estimate.

Sworn officers carry a firearm and a badge and have full arrest powers. We estimate that there are approximately 17,364 sworn law enforcement officers employed in South Carolina. This figure includes 15,605 state and local Class 1, 2, and 3 officers based on data from the S.C. Criminal Justice Academy and an estimated 1,759 federal law enforcement officers in South Carolina who would also qualify for the credit. To estimate the number of South Carolina federal officers, we determined that there are approximately 138,502 federal law enforcement officers in the U.S. based on historical data published by the U.S. Department of Justice¹. The proportion of federal government employees in South Carolina relative to the U.S. is approximately 1.27 percent according to the latest data from the U.S. Bureau of Labor Statistics. Applying this percentage to the total federal officers, we arrived at an estimated 1,759 federal law enforcement officers in South Carolina who would qualify for the tax credit.

¹ U.S. Department of Justice, Office of Justice Programs, Bureau of Justice Statistics, "Federal Law Enforcement Officers, 2020-Statistical Tables," Revised September 29, 2023 https://bjs.ojp.gov/sites/g/files/xyckuh236/files/media/document/fleo20st.pdf

The Honorable Henry McMaster December 5, 2023 Page 2

Additionally, the SC Department of Labor Licensing and Regulation (LLR) reported in its 2022-23 annual report that there are approximately 18,000 firefighters in South Carolina. According to the Office of State Fire Marshall within LLR, approximately 33 percent are paid (5,940), and 67 percent are volunteer (12,060). For the purposes of this analysis, we have included both paid and volunteer firefighters. However, the estimates will change if the enacting legislation excludes volunteer firefighters.

Lastly, the S.C. Department of Health and Environment Control reported 13,848 certified EMTs and paramedics as of October 2023. We have assumed for the purposes of this analysis that all currently certified EMTs will qualify for the credit, as data are unavailable to determine whether any certified EMTs are not currently employed as EMTs.

Providing a \$2,000 individual income tax credit for the approximately 49,212 qualifying taxpayers would reduce General Fund individual income tax revenue by approximately \$39,566,000 in FY 2024-25. This estimate factors in the utilization rate of approximately 40.2 percent for a \$2,000 income tax credit across all income levels with wage or salary income, which accounts for returns with insufficient tax liability to utilize the full amount of the credit. The table below outlines these calculations.

Estimated Impact of a \$2,000 Income Tax Credit for Law Enforcement Officers, Firefighters, and Emergency Medical Technicians – FY 2024-25

Sworn Law Enforcement Officers		17,364
Firefighters		18,000
Paid	5,940	
Volunteer	12,060	
Emergency Medical Technicians		13,848
Estimated Total Eligible Individuals		49,212
Credit Amount		\$2,000
Estimated Total Credits for Eligible Individuals	\$98	,424,000
Utilization Rate		40.2%
Estimated General Fund Revenue Impact for Credit	(\$39,	566,000)

Source: Revenue and Fiscal Affairs

Please be advised, the estimates are based on the projected tax rates for tax year 2024 of 3 percent and 6.3 percent. The projected adjustment to the top marginal tax rate will not

The Honorable Henry McMaster December 5, 2023 Page 3

be finalized until February 2024. If the rate adjustment does not occur, these estimates would be impacted.

If we may be of further assistance, please advise.

Sincerely,

Frank A. Rainwater Executive Director

FAR/lhj

cc: Mr. Sym Singh, Governor's Office

Mr. Kevin Etheridge, Executive Budget Office



SOUTH CAROLINA REVENUE AND FISCAL AFFAIRS OFFICE

EDWARD B. GRIMBALL, Chairman C. CURTIS HUTTO G. MICHAEL MIKOTA, Ph.D. FRANK A. RAINWATER Executive Director

January 2, 2024

The Honorable Henry McMaster Governor, State of South Carolina State House 1100 Gervais Street Columbia, SC 29201

Dear Governor McMaster:

This letter is in response to a request by staff for the estimated individual income tax revenue impact of increasing the classroom teacher supply amount in Proviso 1A.9 from \$350 to \$400 for FY 2024-25. The proviso specifies that public school teachers, as defined in the proviso, may receive a reimbursement to offset costs incurred for teaching supplies and materials. The proviso directs the S.C. Department of Education to distribute appropriated teacher supply funds to school districts for this reimbursement. The proviso also provides that any classroom teacher, including a private school teacher, that is not eligible for the reimbursement may receive a refundable income tax credit on the teacher's tax return.

The table below provides the history of this tax credit based on the Department of Revenue's Annual Reports through FY 2021-22 and calculations by Revenue and Fiscal Affairs from preliminary tax filings for tax year 2022 (FY 2022-23). We have estimated the potential tax credits for future years based on our latest projections of growth in private school enrollment.

Teacher Supplies Tax Credit - Actual and Estimated

Year	Returns	Amount Allowed	Average Claimed	Total Amount	
FY 2018-19	9,795	\$275	\$247	\$2,422,842	
FY 2019-20	9,758	\$275	\$248	\$2,419,324	
FY 2020-21	17,043	\$275	\$240	\$4,098,140	
FY 2021-22	18,432	\$275	\$241	\$4,451,032	
FY 2022-23 (est.)	2022-23 (est.) 19,554 \$300		\$259	\$5,074,183	
FY 2023-24 (est.)	19,724	\$350	\$309	\$6,101,000	

Source: S.C. Department of Revenue Annual Reports; S.C. Revenue and Fiscal Affairs calculations

The Honorable Henry McMaster January 2, 2024 Page 2

We have projected the estimated tax returns and total credits for FY 2024-25 below based on the current \$350 and proposed \$400 credit amounts.

Teacher Supplies Tax Credit Increase from \$350 to \$400 - Projected, 2024

Year	Returns	Amount Allowed	Average Claimed	Total Amount
FY 2024-25 (est.)	19,893	\$350	\$309	\$6,153,000
\ /		\$400	\$353	\$7,032,000
Increase				\$879,000

Source: S.C. Revenue and Fiscal Affairs calculations

The revenue forecast includes the estimated impact of the proviso based on the current \$350 tax credit. Therefore, the impact is the difference between the estimated tax credits at the \$350 compared to \$400. Based on these assumptions, we estimate that increasing the tax credit from \$350 to \$400 will reduce General Fund individual income tax revenue by an additional \$879,000 in FY 2024-25.

If we may be of further assistance, please advise.

Sincerely,

Frank A. Rainwater Executive Director

FAR/lhj

cc: Mr. Melanie Barton, Governor's Office

Mr. Kevin Etheridge, Executive Budget Office